Arizona Department of Insurance 2004/2005* Annual Report

Christina Urias
Director of Insurance

to

Janet Napolitano
Governor
and
Members of the Arizona Legislature

Arizona Department of Insurance 2910 North 44th Street, Suite 210 Phoenix, Arizona 85018-7269 (602) 912-8400

The information in this report is in the public domain and may be reprinted without permission.

* To provide the public with the most up-to-date information about the Department of Insurance and the domestic insurance industry, this report contains the most current, complete data available, which in some cases is for Calendar Year 2004 and in others is for Fiscal Year 2005 (7/01/04 through 6/30/05). Generally, data concerning the Department's licensees is reported for Calendar Year 2004, while data relating to the Department's operations is reported for Fiscal Year 2005. Exceptions are noted.

TABLE OF CONTENTS

Directory	1
Message from the Director of Insurance	2
Strategic Plan Summary	3
Division Reports	4
Director's Office	6
Administrative Services and Licensing	8
Consumer Affairs	12
Health Care Appeals	13
Financial Affairs	15
Property and Casualty	17
Life and Health	20
Fraud Unit	22
Market Oversight Division	24
Guaranty Funds	25
Receivership	26
Captive Insurance	27
Public Information Resources	28
Internet Resources	30
Newsletter Profile	32
Consumer Publications	33
Laws and Policy	34
2004 and 2005 Legislation	36
2004 Regulatory Bulletins	37
Fiscal Reports	38
Insurance Professionals and Insurers Authorized in Arizona	42
Summary of Insurance Professionals	44
Synopsis of Annual Statements	
Insurers Authorized in Arizona	47
Top 25 Admitted Premium Writers for	
Select Lines of Business	96
Insurers That Ceased Arizona Business Activity	114
Receivership Activity	120
Qualified Surplus Lines Insurers	124

DIRECTORY

Arizona Department of Insurance
2910 North 44th Street, Suite 210 ~ Phoenix, Arizona 85018
www.state.id.az.us

Divisions	Sections	Phone Numbers	Facsimile Numbers
Director's Office	2910 N. 44th Street, Ste. 210 Phoenix, AZ 85018	(602) 912-8456	(602) 912-8452
Administrative Services Division	Business Services Section	(602) 912-8400	(602) 912-8408
	Licensing Section licensing@id.state.az.us	(602) 912-8470 (877) 660-0964	(602) 912-8473
Arizona Guaranty Funds	1110 W. Washington, Ste. 150 Phoenix, AZ 85007	(602) 364–3863	(602) 364-3872
Consumer Affairs Division	Consumer Services Section consumers@id.state.az.us	(602) 912-8444 (800) 325-2548	(602) 954-7008
	Health Care Appeals Section	(602) 912-8443	(602) 912-8447
	Market Assistance	(602) 912-8450	(602) 954-7008
Market Oversight Division	Examinations Section	(602) 912-8442	(602) 912-8469
	Analysis Section	(602) 912-8455	(602) 912-8469
	Investigations Section	(602) 912-8430	(602) 954-7008
Financial Affairs Division	Examinations Section	(602) 912-8422	(602) 912-8421
	Surveillance Section	(602) 912-8420	(602) 912-8421
	Special Insurance Markets	(602) 912-8420	(602) 912-8421
	Compliance Section: Records Unit Tax Unit Trust Deposits Unit	(602) 912-8429	(602) 912-8421
Fraud Unit	2929 N. 44th St, Suite 410 Phoenix, AZ 85020	(602) 912-8418	(602) 912-8419
Information Services Division		(602) 912-8400	(602) 912-8467
Life and Health Division	Rates and Forms Section	(602) 912-8460	(602) 912-8453
	Utilization Review Agents and Third Party Administrators	(602) 912-8460	(602) 912-8453
	Managed Care and Prepaid Dental Section	(602) 912-8464	(602) 912-8453
Property & Casualty Division	Rates and Forms Section	(602) 912-8466	(602) 912-8421
	Registration Section	(602) 912-8466	(602) 912-8421
Receivership Division		(602) 912-8458	(602) 912-8459
Tucson Office	400 W. Congress, Ste. 152 Tucson, AZ 85701	(520) 628-6370	(520) 628-6633

A Message from the Director of Insurance



Governor Napolitano and Members of the Arizona Legislature,

I am especially pleased to provide this 2004/2005 Annual Report of the Arizona Department of Insurance. The Department of Insurance, a relatively small agency, it is a critical component of state government. From the one-on-one assistance we offer the public, to the financial scrutiny we maintain over the massive insurance institutions doing business in our state, the functions of the Department of Insurance are invaluable to Arizona consumers.

Through fee and assessment revenues, the Department reimburses the General Fund for the amount of its appropriation. In fiscal year 2005, the Department collected and remitted over \$358 million in insurance premium tax revenues to the General Fund, and nearly \$29 million to fire fighter and public safety retirement funds. Given a fiscal year 2005 appropriation of just over \$6 million, the Department continued to adeptly regulate an insurance industry which transacted over \$31 billion of premiums in this state in 2004 and to render helpful information and service to our ever-increasing population of insurance consumers and licensees.

My utmost respect and gratitude goes to the Department's staff for another year of excellent service to Arizona's insurance consumers.

I believe in a balanced approach to insurance regulation and urge all stakeholders in Arizona's insurance markets to continue to work together to further our joint interests in assuring the economic development of the insurance companies doing business in our state, while protecting the interests of Arizona insurance consumers.

Sincerely,

Christina Urias

Director of Insurance

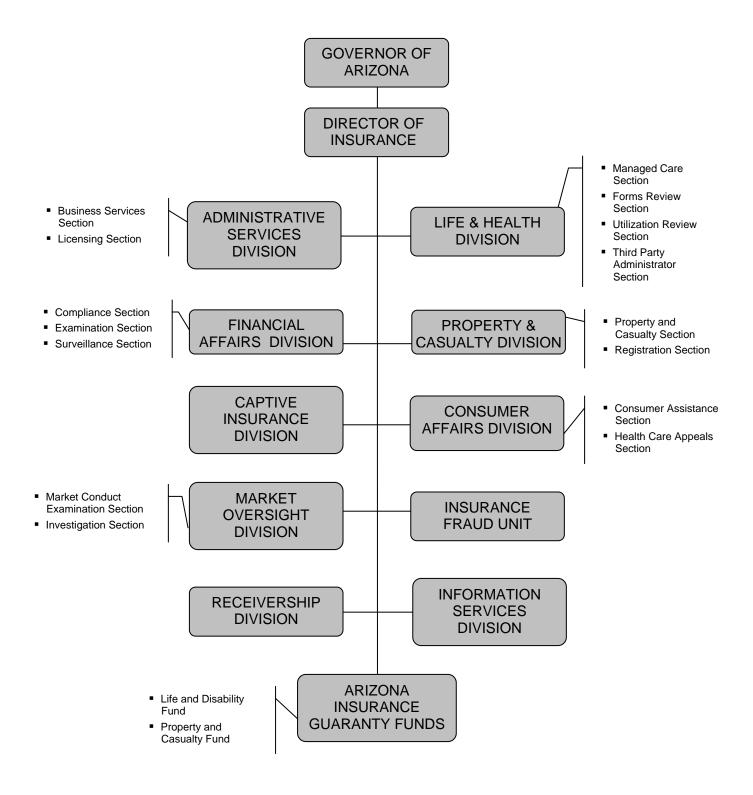
Operational Plan Summary

The mission of the Department of Insurance is to faithfully execute the state insurance laws in a manner that protects insurance consumers and encourages economic development.

The Department achieves its overall mission through accomplishing the missions of the following programs and subprograms.

PROGRAM / SUBPROGRAM	MISSION STATEMENT
Policy and Administration	To provide leadership, direction, coordination and support, enabling the agency to achieve its mission.
Solvency Regulation	To oversee and promote the ability of authorized insurers to perform their financial obligations under insurance policies.
Financial Condition and Soundness Oversight	To detect and deter insurer financial deficiencies and unsound practices as early as possible.
Insolvency Administration	To minimize the impact of insurer insolvencies on Arizona residents.
Consumer Support	To inform, assist and protect Arizona insurance consumers.
Consumer Information and Assistance	To make available and promote insurance-related information and assistance to enable Arizona consumers to make informed decisions, and to facilitate their receipt of benefits to which they are entitled.
Market Practices Oversight	To protect Arizona insurance consumers from unfair and illegal market practices and to oversee insurer compliance with Arizona laws that promote effective health service delivery systems.
Fraud Investigation and Deterrence	To deter, investigate, and facilitate conviction for insurance fraud.
Licensing	To render efficient, effective and quality insurance licensing services and to restrict license issuance and renewal to qualified candidates.
Professional Service Licensing	To render efficient, effective and quality licensing services to insurance producers and other insurance-related service providers and to restrict license issuance and renewal to qualified applicants.
Insurer Licensing	To render efficient, effective and quality licensing services to insurers and other insurance risk bearing entities and to restrict license issuance to qualified applicants.
Premium Tax Collections and Analysis	To fully collect, efficiently deposit and accurately forecast insurance premium tax revenues.
Captive Insurance	To provide a regulatory environment that enables development of the domestic captive insurance industry, and to oversee the soundness of domestic captive insurers.

Department of Insurance Division Reports



OFFICE OF THE DIRECTOR

Christina Urias	Director
Gerrie Marks	Deputy Director
Erin H. Klug	Public Information Officer
Mary KosinskiEx	recutive Asst., Regulatory Affairs
Margaret McClelland.	Rules Analyst
Karlene Wenz	Executive Asst., Policy Affairs

The mission of the Director's Office is to provide leadership, direction, coordination and support, enabling the Department to achieve its overall mission. The Director's Office:

- As a Cabinet level agency, advises and supports the Governor's Office
- Develops, recommends and implements insurance-related legislation
- Develops and promulgates appropriate rules, conducts five year rule reviews, and submits annual reports and substantive policy statements to the Governor's Regulatory Review Council.
- Develops the agency's operational policies and coordinates and directs the activities of the agency's divisions
- Provides technical support and advice to state legislators and the U.S. Congressional delegation
- Participates as a member of the National Association of Insurance Commissioners
- Coordinates interaction with the agency's major constituencies, including consumers, licensees, industry, elected officials and the media
- Coordinates the agency's interaction with other state and federal agencies
- Coordinates and participates in numerous task forces and advisory groups
- Oversees the administration of boards and other public bodies within the agency
- Oversees the preparation, publication and distribution of regulatory information to the public, including consumer oriented literature, statutorily required reports, the agency newsletter, and the agency website.
- Makes appearances and speeches before interested groups
- Coordinates legal representation of the agency by the Attorney General's Office
- Renders ultimate decisions in administrative proceedings necessary to enforce and administer the Insurance Code
- Develops the Agency Operational Plan, Budget Request, Information Technology Plan, Business Continuity Plan, and Disaster Preparedness Plan
- Oversees the development of the agency's work force
- Monitors the performance of the agency and its divisions, and promotes continuous improvement in agency efficiency and customer service
- Provides agency accounting, budgeting, payroll, personnel, facilities management, risk management, telecommunication, information technology, mail processing and courier services.

Director's Office Highlights

- ◆ Designed and implemented classes and publication for teenage drivers on automobile insurance.
- ◆ HCSO Network Adequacy Rules were approved this year and will become effective on December 31, 2005.
- ◆ Amended Medicare Supplement Rules to conform to Medicare Modernization Act.
- Increased public awareness efforts to encourage homeowners to regularly evaluate adequacy of homeowners insurance coverages.
- ♦ Sought and obtained changes to the Timely Pay law to improve regulatory administration.
- ♦ Fostered a 64% increase in the number of Arizona captive insurers in Fiscal Year 2005.

ADMINISTRATIVE SERVICES DIVISION

Scott Greenberg.......Chief Operating Officer Steven Fromholtz.....Licensing Administrator Mary JordanAccounting Manager Barbara Beltran......Business Services Supervisor

The Division is comprised of the Licensing Section, the Business Services Section and the Accounting Section.

Licensing Section

The mission of the Licensing Section is to provide efficient, effective and quality insurance licensing services to producers and other insurance-related service providers. The Licensing Section ensures that insurance license candidates meet all qualifications before issuing or renewing a license. The Section reviews and analyzes applications for professional-services licensure, maintains and accesses agency-specific and national licensing databases, obtains criminal history information on certain applicants, maintains electronic and physical license files, administers contracts for pre-license examination services and for continuing education provider and course certification.

Although the professional services licensing population grew by 10.8% during Fiscal Year 2005¹, the Licensing Section continued to operate efficiently, reviewing license applications in an average of only 13.2 licensing time frame days².

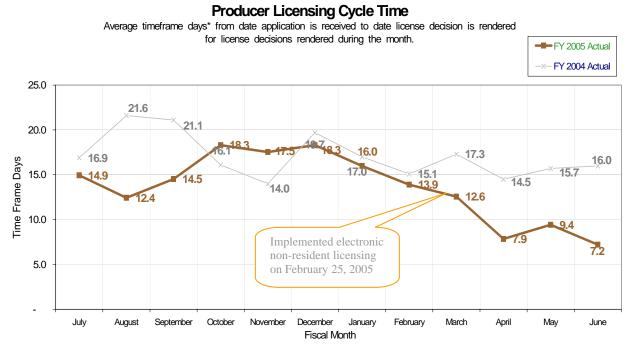
Licensing Highlights

- Processed 25,736 new license applications, a 1.0% increase from the prior fiscal year.
- ◆ Received 3,335 new applications electronically, 13.0% of all new applications received during Fiscal Year 2005.
- Processed 33,531 license renewal applications, a 14.2% increase from the prior fiscal year.
- Responded to 686 public records requests in an average of 4.5 days.
- Satisfied 92.6% of customers responding to surveys during Fiscal Year 2005.
- Reviewed license and renewal applications in an overall average of 13.2 licensing time frame days.

¹ From 99,379 at June 30, 2004, to 110,063 at June 30, 2005.

² "Licensing time frame days" are the "overall time frame" days, as defined in A.R.S. §41-1072(2), minus the days that the overall time frame is suspended in accordance with A.R.S. § 41-1074(B).

The following chart illustrates the licensing cycle time during the last two fiscal years on a monthly basis.



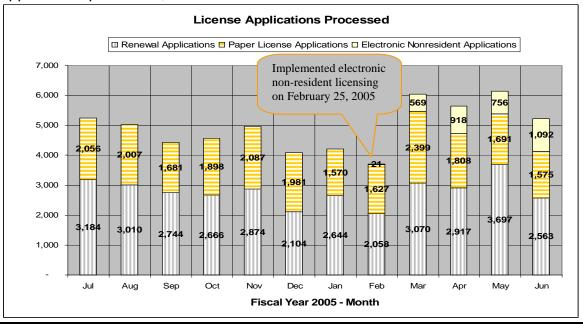
*"Timeframe days" exclude the number of days during which applications have been returned to applicants due to deficiencies.

The Department's Information Services Division worked in cooperation with the National Insurance Producer Registry ("NIPR"), an affiliate of the National Association of Insurance Commissioners ("NAIC"), to develop an "Electronic Non-resident Licensing" system ("E-NRL"). Under the new Internet-based E-NRL system, a licensee in one state may now apply for and pay fees for an additional insurance license in one or more other states. The NRL system validates and transmits the applicant's data and fees to the new state to review the data, make licensing decisions, and issue licenses to qualified applicants.

The availability of E-NRL has enabled the Licensing Section to process an increased number of license applications in a reduced amount of time. While the number of license and renewal applications received each month increased significantly, from 3,706 in February 2005 to 5,230 in June 2005, the average time that the Licensing Section required to process license applications decreased, from 13.9 time frame days in February 2005 to 7.2 time frame days in June 2005.

E-NRL appears to have encouraged license applications to be made in Arizona. During the first seven months of Fiscal Year 2005, the Department received an average of 1,897 license applications per month. During the last four months of

Fiscal Year 2005, the Department received an average of 2,702 license applications per month, a 42.4% increase.



The Licensing Section and Information Services Division have begun working with the Arizona Government Information Technology Agency and IBM to develop an Internet-based online producer license information and renewal system. Once the Department implements the new system, an Arizona-licensed insurance professional (individual or business entity) will be able to update demographic information at any time, and will be able to submit renewal applications and renewal fees electronically. The system will automatically evaluate the electronic renewal application data against NAIC and the NIPR database information to identify applicants requiring further scrutiny. Typically, the online renewal process will take about 20 minutes and a successful online renewal will automatically update the Department's database information. We expect this initiative will allow the Department to enhance its high quality of services to an increasing license population while postponing the need for additional staff.

Business Services Section

The mission of the Business Services Section is to provide the goods and services needed to support efficient and effective agency operations. This Section is responsible for personnel, procurement, mail distribution and metering, facilities management, risk management and strategic planning support.

The Business Services Section continues to be successful at delivering responsive service to its internal customers, and 78.1% Fiscal Year 2005 surveys responses indicate employees "agreed" or "strongly agreed" with the statement, "Overall, I am satisfied with the Business Services Section." Most of the remaining responses (17.9%) "neither agreed nor disagreed."

The Business Services Section implemented the State's "Hiring Gateway," the State's new system for recruitment, which publishes job announcements on the "AZStateJobs.gov" web site, and performs automated evaluations of job applications. The new system has not only accelerated the recruitment process but has vastly improved the quality of applications available to hiring supervisors.

Accounting Section

The mission of the Accounting Section is to promptly and accurately complete and record agency accounting transactions. This Section is responsible over cash receipts and cash disbursements for eleven different funds; for executing and recording accounting transactions; for accurately forecasting revenues and expenditures; for developing and monitoring budgets for each of the Department's funding sources; for timely and accurately paying Department of Insurance employees.

During Fiscal Year 2005, the Department collected over \$387.4 million of insurance premium tax revenues, of which approximately \$358.8 million was deposited into the State General Fund and the remaining \$28.6 million benefited the pension funds of public safety personnel and firefighters. In total, the Department returned to the General Fund more than 55 times the amount of its General Fund appropriation last year.

The Accounting Section help to implement a new electronic insurance premium tax payment process, whereby insurers may pay annual and installment tax payments via electronic funds transfer. This new initiative is described in detail in the Financial Affairs Division section.

Business Services and Accounting Highlights for Fiscal year 2005

- ◆ The Business Services Section worked with the Department of Administration to implement "Your Employee Services," an Internet-based service that allows Department employees to serve themselves to payroll, tax, benefits, and other information.
- ◆ The Business Services Section implemented the Hiring Gateway, the State's improved human resources recruitment system
- ♦ The Accounting Section collected almost \$358.8-million for the State General Fund, which was over 55 times the Department's \$6.5-million General Fund appropriation.
- The Accounting Section assisted in implementing a new electronic insurance premium tax payment process, enhancing physical security over payments, and expediting the deposit of premium tax revenues.
- ♦ The Accounting Section processed 96.1% of payments in 30 days or less, and all payments were processed in an average of 10.9 days.

CONSUMER AFFAIRS DIVISION

Mary Butterfield......Assistant Director
Catherine O'Neil......Ombudsperson
Mary Kitterman.....Market Assistance Manager
Lorraine McCormack..... Health Care Appeals Manager

The mission of the Consumer Affairs Division is to assist, inform and protect Arizona insurance consumers. The Division is comprised of the Consumer Services and Health Care Appeals Sections. The Division provides a full range of consumer information and assistance in response to written, telephonic and walk-in requests, including distribution of informative publications such as premium comparisons and insurer complaint ratios. The Division also assists with insurance-related education and outreach and offers one-on-one assistance to consumers, and businesses. The Department also has a satellite office in Tucson which offers consumer assistance and producer licensing services to southern Arizona residents. The Division also offers assistance to Arizona businesses having difficulty securing liability insurance. The Health Care Appeals Section administers Arizona's health care appeals law which requires all health insurers to have a multi-tiered process in place through which consumers may appeal insurer claim denials or denials of requests for services, either on an expedited or standard basis.

Consumer Services Section

The Consumer Services Section is the insurance consumer's main point of contact with the Department. Consumer Services personnel in the Phoenix and Tucson offices provide critical assistance to Arizona's insurance consumers in numerous ways. During FY05 division personnel responded to over 52,000 phone calls, personally met with nearly 1,000 members of the public, and handled almost 6,000 written complaints and requests for information and assistance regarding problems. insurance-related Division also assisted consumers in recovering \$6.3 million from their insurance companies.

Consumer Affairs Highlights

- Assisted in settlements and recoveries for Arizona consumers totaling \$6,319,910
- Answered 52,459 telephone inquiries
- Processed 5,665 written complaints
- Assisted 948 consumers in person at the Department.
- Assisted 387 consumers in finding difficult-to-place liability insurance coverage.

Health Care Appeals Section

The Health Care Appeals Section administers the 1997 legislation which created a uniform process for Arizona health insurance consumers to appeal insurer claim denials¹ or requests for services². The appeal process culminates in an opportunity for an insured to obtain an unbiased, independent, external level of review administered by the Department.

In general, the health care appeals law³ provides a three-tiered process for insured members to contest denials or requests for service. The majority of the law provides an expedited track mirroring the

appeals follow the standard appeals track, although standard process except for significantly reduced time frames at each level. To be

	Standard Process	Expedited Process
Level 1	Informal Reconsideration	Expedited Medical Review
Level 2	Formal Appeal	Expedited Appeal
Level 3	External Independent Review	Expedited External Independent Review

Exemptions to Arizona's Health Care Appeals Law

- Federal plans
- Workers' Compensation policies
- Self-funded employee benefit plans
- Fixed benefit plans (when benefit is based on the "health status of the insured")
- Long Term Care policies
- Medicare Supplement policies

eligible for expedited an appeal, the insured member's treating provider must submit a written certification along with supporting medical documentation indicating that the time required for the

standard process "is likely to cause a significant negative change" in the medical condition at issue in the appeal.

The insured member must exhaust the insurer's internal appeal steps (usually both levels one and two) before requesting external independent review; however, an insurer may choose to accelerate a case to external review at any of the internal levels. The last level of this process allows for a review that is external and independent of the health insurer. Once again, there are two distinct tracks that an external review can follow. If the case concerns a denial

Who can request an appeal?

- The insured member
- The member's treating provider
- · Parent, if a minor
- Legal guardian
- Person authorized to make decisions by a power of attorney

arising from a coverage or contractual issue, the Department makes the independent determination. The non-prevailing party may then appeal to the Office of Administrative Hearings, although the Department is not a participant at the hearing.

If the case involves a medical necessity issue, an independent medical review organization makes the final determination. The Department contracts with several independent review organizations (IROs) through the state procurement process. For each medical case, the Department selects a reviewer from its list of IROs, sends the case to the selected IRO who completes its medical review and sends its recommended

¹ A denied "claim" occurs when a person has already received care, submitted a claim for payment, and the insurer refuses to pay all or any portion of the claim.

² A denial of "service" occurs when a person has requested a health care service or a referral to a specialist and the insurer refuses to pre-authorize the service. Thus, the desired service has not yet been rendered at the time of the appeal.

³ A.R.S. §§20-2530 through 20-2541.

decision back to the Department for final written determination. The health care insurer has no direct relationship or contact with the IRO at any time during the independent review process. The Department bills the insurer for the cost of the medical review and maintains a revolving fund to pay the IRO fees on a case by case basis. This final medical determination is subject to judicial review, and cannot be appealed to the Office of Administrative Hearings.

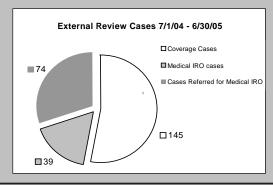
Only appeals taken to the third level come to the Department for external review. The external review component of this mandated process provides Arizona health insurance consumers with a valuable, user friendly dispute resolution mechanism that is expeditious and inexpensive. In addition, it is estimated that most insurers overturn approximately half of all appeals at the first level of an appeal, so the first tiers of an appeal to the insurer can be very beneficial.

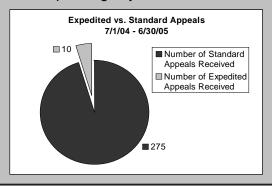
Health Care Appeals Statistics

for Fiscal Year 2005

Total number of health care appeals subject to External Review Process: 288

- Number of cases withdrawn as exempt from appeal process or settled by insurer: 30
- Number of cases decided by the Department as coverage issues: 145
 - 133 standard appeals
 - 4 expedited appeals
- 133 upheld in favor of the health insurer
- 4 overturned or partially overturned in favor of the consumer
- 8 remain pending at year end
- Number of cases decided by an independent medical review organization: 74
 - 67 standard appeals
 - 4 expedited appeals
- 47 upheld in favor of the health insurer
- 21 overturned or partially overturned in favor of the consumer
- 3 remain pending at year end
- Number of cases reviewed by the Department but referred to an independent medical review organization for medical decision: 39
 - 35 standard appeals
 - · 2 expedited appeals
- · 22 upheld in favor of the health insurer
- 15 overturned or partially overturned in favor of the consumer
- 2 remained pending at year end





FINANCIAL AFFAIRS DIVISION

The mission of the Financial Affairs Division is to detect and deter insurers' financial deficiencies and unsound financial practices. The Division also reviews applications for licensure in Arizona to ensure that the Division issues certificates of authority to only those insurers in sound financial condition. In fulfilling this mission, the Division analyzes quantitative and qualitative information provided through periodic required financial filings, it conducts formal on-site financial examinations and obtains data from other regulatory and public sources. Required filings include annual and quarterly financial statements, annual holding company registration statements and audited financial reports. If the Division identifies deficiencies from analysis of available information, Division management requires insurers to prepare and implement corrective action plans and/or takes enforcement actions as appropriate. The Division must also review and approve the acquisition, merger or withdrawal of an insurer and certain transactions between an insurer and affiliated entities.

In conducting its financial oversight of insurers, the Division is subject to standards for effective financial regulation promulgated through the National Association of Insurance Commissioners (NAIC). The NAIC accredited the Department as compliant with NAIC standards in 2003 and requires annual interim accreditation reports in addition to a full accreditation review every five (5) years. Assistant Director, Steve Ferguson, leads the Division, organized into four sections, the (1) Financial Surveillance Section, (2) Examinations Section, (3) Special Insurance Markets Section and (4) Compliance Section.

Financial Surveillance Section

The Financial Surveillance Section conducts ongoing analysis of mandatory financial filings of domestic insurers because continuous insurer surveillance results in early detection of financial deficiencies and other operating difficulties potentially leading to insolvencies. The Financial Analysts utilize sophisticated financial analysis tools to extract and review financial data from national NAIC databases. When analysts detect financial deficiencies, they recommend appropriate corrective actions and assist Division management in its enforcement activities. The Division must report the most serious insurer financial conditions to other state insurance departments and the NAIC.

Financial Surveillance staff responsibilities also include reviewing insurer applications for issuance of new and amended certificates of authority and providing recommendations related to certain domestic insurer transactions.

Special Insurance Markets Section

The Special Insurance Markets Section is responsible for the ongoing analysis of financial filings of domestic reinsurers, captive insurers, all foreign authorized companies and other special markets entities. Responsibilities and procedures are similar to those of the Financial Surveillance Section and provide early detection of financial deficiencies and operating difficulties.

Examinations Section

The Examinations Section is responsible for the performance of periodic on-site full scope financial examinations of domestic insurers and special markets companies. The Section may also perform limited scope examinations when financial surveillance practices detect concerns regarding specific financial conditions or operations. The purpose of an examination is to confirm the financial position of a licensed company and its compliance with statutory financial solvency requirements. The information obtained through the examination assists the Financial Surveillance Section and Division management in its ongoing oversight and

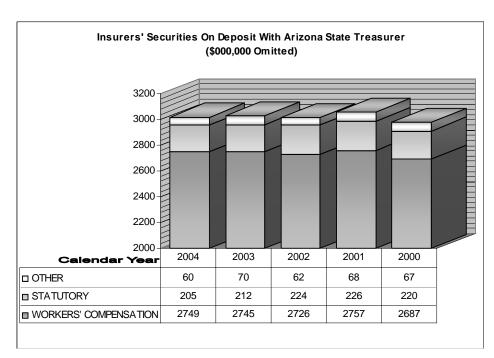
enforcement responsibilities. The Section may initiate an examination any time they identify a significant weakness or deficiency, although Arizona law requires the Department to conduct a financial examination of each domestic company at least once every five (5) years.

Compliance Section

The Compliance Section is responsible for premium tax collection, statutory deposit administration, maintenance of public records and general administrative support to the Division. The Section is also responsible for insurer customer support services, such as maintenance and dissemination of forms and processing of annual statutory filings.

The *Premium Tax Unit* performs tax report audits and remittance processing functions. All premium tax and annual statutory fee remittance reports are audited and may result in the assessment of additional tax, penalties and interest that the Division must collect from insurers.

The *Trust Deposits* Unit monitors and enforces compliwith ance trust deposit requirements comprising \$3 billion portfolio of securities held by the Arizona State Treasurer. The unit also monitors trust deposits held in other jurisdicthat tions the Division relies nogu for an insurer's authority to transact insurance business in Arizona.



Financial Affairs Highlights

- Implemented new automated financial analysis tools in ongoing surveillance of insurer financial statement filings.
- Licensed 46 new insurers into the Arizona insurance market.
- Restructured the Division by adding the Special Insurance Markets Section to increase regulatory focus on companies operating in non-traditional markets.
- Began accepting electronic payment of premium taxes.

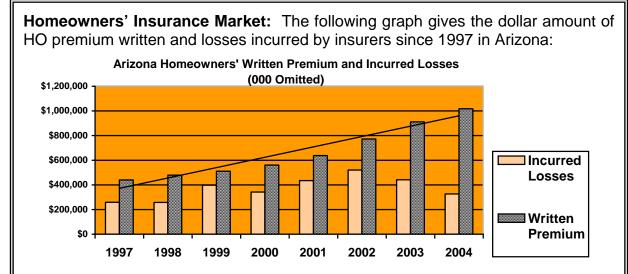
PROPERTY AND CASUALTY DIVISION

Deloris Williamson Assistant Director Dean Ehler Rates & Forms Supervisor

The Division reviews various property and casualty insurance policies, contracts and related forms to ensure that they comply with the law and are not ambiguous, misleading or deceptive. Certain property and casualty rate filings are also reviewed for compliance. The Division monitors the market for specific selected lines of insurance by reviewing various information and by conducting surveys of insurers. Surveys are compiled, the responses analyzed, and the results evaluated to determine the level of competition and the health of the market. The Division is comprised of the Rates & Forms Section and the Registration Section.

The Rates & Forms Section

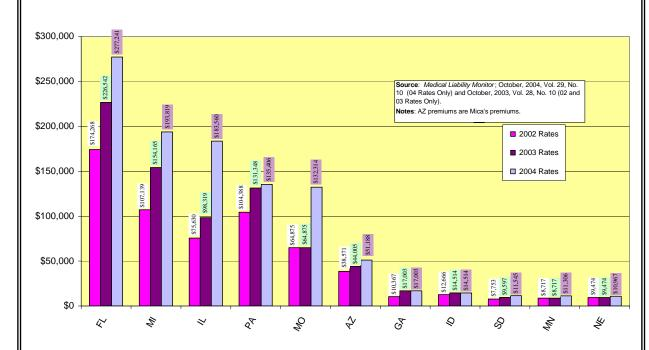
This Section is primarily responsible for administering property and casualty insurance rate and form laws. Although all major lines of insurance are closely monitored, the Section is particularly mindful of lines of insurance highly vested with the public interest such as homeowners ("HO") and troubled lines such as medical malpractice ("MM").



- Competition is intense among all insurers although State Farm Fire & Casualty Co, Farmers IC of AZ, and American Family Mutual IC had 45.48% of the market in 2004.
- About 101 of 195 insurers wrote \$100,000 or more in premium in 2004.
- Numerous insurers have the capability of becoming active.
- The market appears to be easing. Only 47 insurers filed rate changes in 2004; their filings resulted in an overall weighted average rate **decrease** of 1.11%, the first decrease in three years. In 2003, 71 insurers made filings (an overall weighted average rate **increase** of 8.49%) compared to 83 insurers (an overall weighted average rate **increase** of 16.85%) in 2002.

Medical Malpractice Insurance Market: A medical liability crisis exists in a number of states with coverage unavailable or unaffordable. The following graph provides an example of how Arizona's MM rates compare to other states:

Arizona Rates For <u>General Surgeons</u> Compared With The Five States Having The Highest Premiums And With the Five States Having the Lowest Premiums For 2004



- MICA is the only insurer actively seeking and willing to write all physicians and surgeons specialties and hospitals in 2004.
- Insurers that are no longer writing new business in Arizona are still paying claims on business written some time ago. MICA took a 16.0% physicians and surgeons rate increase in 2004 and a 6.0% in 2005.
- Severity is driving MM losses.

During Fiscal Year 2004, the Rates and Forms Section:

- Qualified 136 surplus line insurers to transact business in Arizona.
- Produced four major consumer-information publications: two semi-annual Automobile Premium Comparisons, the Homeowners' Premium Comparison, and the Mobile Homeowners' Premium Comparison.
- Conducted surveys of insurers to monitor marketplace competition for the following lines or types of insurance: medical malpractice, homeowners, other liability, surety, personal automobile, commercial automobile, business owners insurance, and nursing home liability insurance.

Registration Section

This Section is responsible for issuing permits to service companies that contract with consumers to repair appliances or the electrical, plumbing, heating, cooling or air conditioning systems of residential property and for approving motor vehicle service contract programs to include contracts sold by an automobile dealer to service vehicles. The Section also reviews the submission of foreign Risk Retention Groups and registers Risk Purchasing Groups organized in accordance with the Federal Risk Retention Act.

During Fiscal Year 2004, the Registration Section:

- Issued 18 new Service Company permits.
- Registered 16 new Risk Purchasing Groups, increasing the total number of registered Risk Purchasing Groups to 343.
- Registered 10 new Foreign Risk Retention Groups, bringing the total number of registered Foreign Risk Retention Groups to 71.

Property and Casualty Highlights

- ♦ Reviewed 316 rate filings and 3,056 form filings.
- ◆ Supported the Arizona Workers' Compensation Appeals Board that hears appeals by employers regarding the rating of their workers' compensation insurance policies.
- ♦ Surpassed all of its goals related to form and rate filing review:
 - Within the prescribed substantive review period, reviewed 96% of forms received instead of the expected 95%.
 - Used 6.5 calendar days on average to review P&C products instead of the expected 20 days.
 - Within 90 days, reviewed 97% of targeted "use and file" rate filings instead of the expected 90%.
 - Reviewed 100% of "file and use" rate filings by the effective date of the filing, rather than the expected 95%.
 - Used 14.6 calendar days on average for the substantive review of "file and use" rate filings instead of the expected 15 days.
 - Received 25% of form filings electronically instead of the 10% expected.

LIFE AND HEALTH DIVISION

Alexandra Shafer......Assistant Director Dennis Babka.....Life & Health Supervisor Linda Beguin, DDS...... Dental Plan Manager Laura Weng.....Managed Care Program Mgr

Traditional Division Functions: Forms Review

In Fiscal Year 2005, the Life and Health Division continued its traditional functions of reviewing the required submissions of policy, rate and advertising forms issued by authorized life and health insurers, health care services organizations (HMOs), non-profit service corporations (HMDOs) and prepaid dental plans (PDPOs) to ensure compliance with Arizona law.

The Life and Health Division again this year experienced an increased volume of electronically submitted filings, using the System for Electronic Rate and Form Filing (SERFF), the national electronic filing system for insurance departments across the country. The Division received and reviewed a total of 14,021 forms in FY 2005, including 2,111 SERFF forms (compared to 1,673 SERFF forms in FY 2004). The Division continues to adjust its policies and procedures to reflect this partial, but steadily increasing, transition from paper filings to electronic filings and accompanying systems complications.

Health Care Insurance Oversight

In FY 2005, the Division continued its oversight of medical service delivery by health care service organizations (HMOs) and dental service delivery by prepaid dental plan organizations (PDPOs). The Division's oversight includes compliance reviews, proactive education on compliance issues, rulemaking and enforcement activities.

In addition, the Division administers Arizona's health care provider timely pay and grievance law. The Division reviews semi-annual statutory reports and copies of thousands of provider grievances every year and uses the resulting data to target enforcement activities, educate insurers and provide assistance to providers. In FY 2005, the Division received and analyzed 5,350 copies of provider grievances (compared to 8,360 copies in FY 2004).

Non-Insurer Licensing

The Division licenses third party administrators (TPAs) and utilization review agents (URAs) and oversees insurer compliance with Arizona's third party intermediary law. In FY 2005, the Division issued 20 new TPA licenses, 3 new URA licenses and renewed 7 URA licenses.

Life and Health Highlights

- Completed compliance reviews or examinations of 2 HMOs and 3 healthcare insurance companies, including supervision of the HMOs' corrective action programs.
- Implemented approval/disapproval authority granted the Department by 2003 legislation to limit or eliminate unreasonable long term care rate increases and successfully defended these controls at hearing requested by insurer.
- Worked with stakeholders and GRRC to develop or implement new long term care insurance rules and HMO network adequacy.
- Assisted with Department comments on proposed legislation, including bills or language relating to group life insurance exemptions, retaliatory taxes, small employer group coverage, provider timely pay, product flexibility, coverage for chiropractic care and timely pay reforms.
- Participated in research and development of Department publications regarding Medicare Supplement Insurance Coverage, Long Term Care Insurance and accountable health plans.
- Assessed the Arizona operations of a national pharmacy benefit management (PBM) company to determine possible TPA and URA license requirements; obtained applications and issued required licenses.
- Consolidated regulatory processes for prepaid, indemnity and dental service corporation dental plans into one unit for improved efficiency and consistency. Created a new administrative services unit to provide improved services to Life and Health Division analysts, insurers and public reviewers.
- Conducted 12 investigations regarding managed care or timely pay compliance.
- Conducted educational programs for consumers, providers, professional associations and payors on a variety of topics, including Medicare supplement insurance, long term care insurance, and timely pay laws.
- Surpassed its strategic goals:
 - Reviewed 99% of non-HMO form filings within 30 Days.
 - Timely reviewed 100% of pre-paid dental quarterly reports.

FRAUD UNIT

Terry Cooper Chief

Created as part of the Department of Insurance in 1994 (A.R.S. § 20-466), the Fraud Unit strives to improve the quality of its service and protection of Arizona consumers. A.R.S. § 20-463 defines fraudulent

acts and designates insurance fraud as a felony for any person or entity. The statutes require insurers to refer cases to the Fraud Unit when they suspect "...a"

Mission Statement

"To deter, investigate and facilitate conviction for insurance fraud."

fraudulent claim has been or is being made." ¹ These statutes also aid in monitoring insurer attempts to apply overly broad fraud deterrence measures that could adversely affect honest claimants.

To facilitate improvements and respond to demands from Arizona's population growth, the Fraud Unit will need increased substantial statutory authority, more manpower and more funding to expand investigations, and increase successful deterrence, investigation and prosecution of insurance fraud. Vacancies from recent and projected retirements and state employee salary limitations impact the Unit's ability meet increasing investigation demands. To manage the growing workload. the Fraud Unit has implemented investigation guidelines to prioritize and apply limited resources to the most egregious cases.

To facilitate quality service and protection for the Arizona consumer, growth in manpower and funding increases should be the primary goals for the future. Defined deterrence programs, enhanced law enforcement authority and increased resources will assure the Fraud Unit's success in the deterrence, investigation and prosecution of insurance fraud.

The following table summarizes the Fraud Unit's performance measures for FY 2005 compared to previous years:

_

¹ A.R.S. § 20-466(F)

Reporting Categories	FY2002	FY2003	FY2004	FY2005
Total Fraud Referrals ² Received	2,225	2,475	2,143	2,236
a. Referrals for Information Only ³	1,535	1,537	1,537	1,939
b. Number of Cases Investigated	690	838	303	297
Cases Closed Without Referral for Prosecution	698	432	497	136
Cases Referred to Prosecutors	221	161	217	119
Indictments	83	34	112	34
Prosecutions	41	77	44	104
Convictions	41	76	44	103
Restitution Resulting from Unit Operations	\$407,540	1,278,321	\$322,443	\$679,857
Value of Property Recovered	\$413,576	\$69,398	\$123,785	\$92,335
Fines Resulting from Unit Operations	\$43,345	\$29,841	\$19,960	\$49,814
Amount Saved by Insurers	\$2.2mil	\$275,925	\$1.9mil	\$471,486

 $^{^{\}rm 2}$ The Fraud Unit receives referrals from insurers about claims that may be fraudulent and from reports by the public.

³ Many referrals are submitted for "information only" for which the insurer is not requesting that the referral be investigated. Data also includes referrals that are reviewed and found not to indicate a violation of Arizona law.

MARKET OVERSIGHT DIVISION

Paul J. Hogan.......... Market Oversight Administrator Maria G. Chavira Market Analysis Supervisor Delbert L. Knight.... Market Examinations Supervisor Arnold V. Sniegowski............. Investigations Supervisor

To protect Arizona insurance consumers, the Market Oversight Division ("MOD") gathers and analyzes market information, and investigates and examines possible Title 20 violations by producers, insurers and others. The Division is comprised of the following sections: Market Analysis, Market Examinations and Investigations. The Division relies upon selective use of a broad range of investigative, examination, research, analysis and enforcement tools, emphasizing market analysis, and tailoring its regulatory approach to particular parties or issues.

Market Analysis Section

The Market Analysis Section performs analytical risk assessment of market information derived from both internal and external data sources to enable the Department to identify potential market conduct problems as early as possible and allow for appropriate regulatory intervention and to eliminate or limit harm to consumers. The Market Analysis Section works to prioritize and coordinate the various market oversight functions of the Department and promotes an integrated system of proportional responses to insurer market problems.

Market Examinations Section

The Market Examinations Section performs company specific and issue examinations of insurers' market related practices. All examinations are targeted by need. Examinations gauge compliance with information filed with the Department and with applicable Arizona law (including the Unfair Claims Settlement Practices Act) and target specific areas of insurer operations based on reports from the Market Analysis Section.

Examinations may result in disciplinary action, corrective action plans, restitution, civil penalties, or additional payments to policyholders and claimants. The Section also conducts follow-up examinations and monitoring to assess compliance with corrective action plans.

Investigations Section

The Investigations Section investigates allegations of unauthorized insurance activity and insurance code violations by insurers and professional service licensees, and refers apparent violations for appropriate enforcement action. Section personnel coordinate their investigative activities with market analysis activities, when appropriate.

Market Oversight Highlights

- Assessed civil penalties against insurers totaling \$308,000.
- ◆ Initiated 97 market conduct examinations.
- ◆ Filed 32 market conduct examination reports.
- Recovered \$21,350.72 in restitution, including interest, for Arizona policyholders and claimants.
- Opened 146 investigations and closed 182.
- Referred 37 cases for administrative action.

ARIZONA INSURANCE GUARANTY FUNDS

The Arizona Guaranty Funds serve as a safety net to protect insurance consumers from financial loss in the event that an authorized insurance company becomes insolvent. There are actually two quaranty funds. Each fund is overseen by a Board of Directors appointed by the Governor, and administered by Department staff. The Arizona Life and Disability Insurance Guaranty Fund covers life insurance, health insurance and individual annuities. The Arizona Property and Casualty Insurance Guaranty Fund covers most traditional property and casualty lines. Each guaranty fund is comprised of the insurers authorized in Arizona to write the lines of business that the guaranty fund covers.

The Property and Casualty Guaranty Fund investigates, adjudicates and pays the claims of Arizona insureds and claimants and provides a defense to the insured where appropriate. The Life and Disability Guaranty Fund pays the claims of Arizona residents or provides for continued coverage under covered life, health and annuity contracts. The coverage provided by each guaranty fund is subject to certain statutory limitations and exclusions. Each guaranty fund receives distributions from the estates of insolvent insurer and levies assessments on its member insurers to generate the necessary funds to meet its obligations. Upon paying a guaranty fund assessment, each member insurer receives a certificate of contribution, which entitles the insurer to a credit against its premium tax obligation to the State.

Since its inception in 1970, the Arizona Property and Casualty Insurance Guaranty Fund has paid out over \$127 million in claims. Since its creation in 1977, the Arizona Life and Disability Insurance Guaranty Fund has paid out almost \$253 million in benefits.2

Guaranty Funds Highlights

- Property and Casualty Guaranty Fund paid out almost \$3 million in claims and loss adjustment expenses on behalf of Arizona policyholders and claimants.
- Independent claims audit rated the claims handling performance of the Guaranty Fund staff and two contractors as "Excellent."
- Life and Disability Guaranty Fund paid out \$1.25 million in annuity claims attributable to the impairment of London Pacific Life & Annuity Company and over \$400,000 in disability benefits to policyholders of Life and Health Insurance Company of America and States General Life Insurance Company.

¹ Does not include loss adjustment expenses and administrative expenses.

² Does not include administrative expenses.

RECEIVERSHIP DIVISION

Leslie Hess.... Deputy Receiver Herb Swafford Legal Analyst [Herb belongs under FAD, not really here,

The mission of the Receivership Division is to maximize the ability of insolvent insurance companies to pay valid creditor claims. The Division executes the Director's duties and powers as statutory Receiver of insolvent insurers, and oversees their rehabilitation or liquidation, subject to court oversight. Special deputy receivers, attorneys, accountants and other professionals administer the day-to-day affairs of the insolvent insurers' estates, including collection and liquidation of assets and distribution of assets to creditors. In addition, the Division assists Arizonans affected by insurance receiverships domiciled in other states, and works closely with the Guaranty Funds to satisfy the insolvent insurers' claims obligations to Arizonans.

During Fiscal Year 2005, the Division continued the administration of nine domestic and three foreign insurers in receivership: American Bonding Company; AMS Life Insurance Company; Diamond Benefits Life Insurance Company; Farm and Home Life Insurance Company; Great Global Assurance Company; North American Physicians Insurance Risk Retention Group; Old West Annuity & Life Insurance Company, Premier Healthcare of Arizona, Inc.; USA Property & Casualty Insurance Company; Superior Pacific Casualty Company; Superior National Insurance Company and Reliance Insurance Company.

Receivership Highlights

- Distributed \$33,249,339 from receivership estates to policyholders, guaranty funds, and other creditors, including over \$5,500,000 to enrollees and non-contract providers of Premier Healthcare..
- In June 2005, the ancillary receiverships of two California insurance companies, Superior Pacific Casualty Company and Superior National Insurance Company, were terminated. Approximately \$3,171,315 was distributed to claimants of Superior Pacific, and \$6,349,741 was distributed to claimants of Superior National.

CAPTIVE INSURANCE DIVISION

The Department established the Captive Insurance Division in 2002 to provide an alternative mechanism to traditional insurance that enables companies to control and customize their costs and coverages in a manner that is more responsive to their financial objectives. The Division is responsible for the regulatory oversight of these captive entities, including all processes related to licensing, monitoring and examination.

The Captive Division's Administrator is Rod Morris. His career spans 36 years in the insurance industry where he spent 25 years as a Senior Vice President in the Field Operations, International and Risk Management divisions of a major private sector insurer, and three years as the head of Political Risk Insurance for the federal government in Washington, DC.

CAPTIVE FEES REPORT¹

Fiscal year 2005 licensing fees collected

Initial Licenses: Renewals:

Total applicants: 23 Licensees renewed: 35

Fees collected: \$23,000 Fees collected: \$192,500

Total Fees collected: \$215,500

Division Highlights

for Fiscal Year 2005

• Total active captive insurers: 41

- Out of the 41: 24 are Pure (single parent) insurers, 14 are Risk Retention Groups, 1 is an Industry group captive, and 2 are Agency group captives.
- The AZ legislature enacted HB2600 which clarified the captive law. It was effective August 2005.
- 41% of all active captives were formed for the medical industry (physicians, hospitals, nursing homes, etc.).

¹ Reported in accordance with A.R.S. § 20-1098.17. Fees prescribed in A.A.C. R20-6-2002.

Public Information Resources

Internet Resources

www.id.state.az.us

The Department continually updates its website, which is a primary means for many in the industry and public to obtain information about the Department's activities, reports, publications, new laws, etc. The website is organized according to common visitors, including insurance consumers, producers and insurers. Visitors are guided through portals to information relevant to their needs.



Visitors have the ability to "look up" any insurance company, producer and other licensees, to verify licensure and obtain basic financial and licensing data. The *Look Up* functions enhance and ease the public's access to information about licensed insurance companies operating in Arizona. Similar to other state agencies that license particular professionals, we added a licensee "look up" function to our website. Now, before an insurance consumer opts to do to business with a particular agent or insurance company, they can verify on-line that they are licensed by the Department of Insurance.

Insurance producers will find the page dedicated to them is continually updated and expanded. In addition, non-resident producers now have on-line licensing options. Over 90% of these electronic applications are processed within 24 hours. Within the next year, resident producers will also have e-licensing options.

The Department continues to offer a free email subscription service. Visitors can sign up for various mailing lists to receive immediate copies of Department Press Releases, Regulatory Bulletins and the quarterly newsletter by email. In addition to providing cost savings, this service allows us to communicate directly and promptly with the Department's stakeholders.

Consumer Resources

The Department's website contains a page dedicated to insurance consumers. Information is categorized by type of insurance, so visitors can quickly identify information of interest. In addition, the number of helpful links has been increased, as has the information available in Spanish. The Department has numerous consumer publications on-line, including auto and homeowner guides and premium comparisons, guides to individual and group health insurance, and a detailed guide to the Health Care Appeals Program. New information on health and title insurance are coming soon.

Insurance consumers can also look up enforcement actions taken by the Department against insurers or producers, which are published quarterly in our newsletter, and posted to the website.

The website offers easy-to-follow instructions on how to seek assistance from the Department. Anyone wishing to file a complaint can print a "Request for Assistance" form (in English or Spanish) and then fax or mail it to the Department. In addition, there is a special email address that visitors can use to submit questions or request literature. This has proved to be the fastest growing method of communication with the Department.

Industry Resources

The Department's website offers current and prospective insurance professionals fast service, 24 hours a day, 7 days a week. Dozens of official Department forms and instructions for financial filings, and rate and form filings are posted, including all the Arizona "review standards checklists" and transmittal documents necessary for making complete form filings. In addition, surveys and other reporting forms are available on-line for quicker access and completion. The Producer Look Up feature is also popular with insurer personnel.

Information on legislative proposals and rules activity initiated by the Department is available on line, allowing interested parties to stay informed. All Regulatory Bulletins issued by the Department are also posted on-line for easy reference.

There is an extensive page dedicated to producer licensing which contains license applications, forms, an up-to-date fee schedule, a summary of law changes, and "frequently asked questions". There's also continuing education information, including forms, approved courses and course providers.

Other features

Visitors can obtain the Department's press releases which highlight important regulatory activity and consumer education information. The site also contains a section for employment and contractor opportunities. Another on-line resource is the Department's quarterly newsletter, *Insurance Regulator*, which is a good source for information about policy and procedural activity at the Department.

Quarterly Newsletter



Insurance Regulator

Second Quarter 2005 Insurance

The Arizona • Department of Insurance quarterly •

newsletter. "Insurance Regulator", provides insurance licensees, public • officials and others with information regarding key insurance regulationrelated developments, from a local and "Compliance national perspective. Update", a regular newsletter feature, describes current compliance issues to help insurers stay on top of Arizona requirements, such as auto insurance cancellation laws and health care appeals requirements. In addition to informative articles. the newsletter contains a comprehensive report on regulatory activity for each quarter. The report lists:

- New licenses issued to insurers in a variety of categories
- Insurer name changes
- Mergers and acquisitions
- Insurer withdrawals from Arizona
- Insurer suspensions and reinstatements
- Receivership activity
- Market conduct exam reports, which include the type of violations uncovered and the action taken

- Disciplinary action against insurers and individuals
- Rules promulgated by the Department, and
- Regulatory bulletins issued by the Director.

Other regular features in the newsletter include the *Legislative Report* which updates key legislative developments, and the *Fraud Unit Report*, which helps to keep readers apprised of activity and developments at the Fraud Unit.

"Insurance Regulator" is published and distributed electronically to those that subscribe to the Department's mailing list. An Internet based publishing and delivery system reduces costs and ensures that the newsletter is directed to interested subscribers. An archive of the newsletter can be viewed on the Department's website at www.id.state.az.us/newsletter.html.

Insurance Regulator

Published by the
Arizona Department of Insurance
2910 N. 44th St., Suite 210, Phoenix, AZ 85018
Janet Napolitano, Governor
Christina Urias, Director
Erin H. Klug, Public Information Officer
(602) 912-8456
www.id.state.az.us

Consumer Publications

The Department publishes numerous items of consumer literature which are available on the Department's website at www.id.state.az.us or by calling or visiting the Department. In addition, the Department distributes several key insurance-related publications from other federal and state regulatory agencies which can be obtained by calling (602) 912-8444 or (800) 325-2548.

Department Publications

- A Guide to Group Health Insurance In Arizona
- A Guide to Individual Health Insurance in Arizona
- A Guide to Health Care Appeals *
- How to Resolve Insurance Complaints *
- Teen Drivers Guide to Auto Insurance
- Homeowners Insurance Check-Up Checklist
- Automobile Premium Comparison Survey, for 12 hypothetical risks *
- Homeowners' Premium Comparison Survey*
- Mobile Homeowners' Premium Comparison Survey*
- Personal Lines Complaint Ratios for homeowners and auto insurance *
- Is my fire-related loss covered by insurance?
- Tips for Wildfire Victims
- Is Your Insurance Ready?
- Home Replacement Cost Estimators
- Ways to Avoid Being a Victim of Phony Insurance
- Managed Care Complaint Ratios
- Consumer Guide to Understanding How Insurers Use Credit Information
- Consumer Guide to Homeowners' Insurance *
- Consumer Guide to Automobile Insurance *
- Fighting Insurance Fraud in Arizona
- List of Individual Health Insurers
- List of Long Term Care Insurers
- List of Medicare Supplement/Medicare Advantage Plans
- Medicare Supplement Insurance Premium Comparison

Literature from Other Oranizations Available from the Department

- Buyer's Guide To Fixed Deferred Annuities (NAIC)
- Variable Annuities (SEC)
- Life Insurance Information for Military Personnel (NAIC)
- Settling Claims After A Disaster (Insurance Information Institute)
- Guide to Health Insurance for People with Medicare, Choosing a Medigap Policy (CMS)
- A Shoppers' Guide to Long Term Care Insurance (NAIC)
- Recent Changes in Health Care Law (US Dept of Labor)
- Medicare and You 2005 (CMS)
- Protecting your Health Insurance Coverage (US Dept of Labor)
- Facts on Flooding and Flood Insurance (FEMA)

* Also available in Spanish

- Is Your Insurance Ready?
- Home Replacement Cost Estimators
- Ways to Avoid Being a Victim of Phony Insurance

Laws and Policy

2004/2005 Legislative Review

The Arizona Department of Insurance initiated one bill during the 2004 legislative session, and no bills in 2004. Other insurance-related legislation enacted in the 2004 and 2005 sessions is identified below. Regulatory Bulletin 2005-04, available on-line at www.id.state.az.us, describes the listed insurance legislation in more detail. In addition, customers can view the laws amended by these bills at the Legislature's web site (www.azleg.state.az.us).

2004

	MENT BILL Charitable gift annuities (Ch. 30)
	NSURANCE-RELATED BILLS
SB1094	Unfair claims; medical necessity review (Ch. 5)
SB1113	Expert testimony; affidavits; health professionals (Ch. 4)
SB1166	AHCCCS; Healthcare Group (Ch. 332)
SB1204	Occupational therapy (Ch. 130)
SB1238	Campaign finance; separate segregated fund (Ch. 156)
SB1241	Vehicle insurance; loss; vendor choice (Ch. 226)
SB1256	Workers' compensation; insurance carriers (Ch. 307)
SB1311	Purchaser of dwelling actions (Ch. 216)
SB1366	Department of Administration; self-insurance; benefits (Ch. 335)
SB1381	Insurance; employee, union groups (Ch. 159)
HB2181	School districts; agencies; insurance pools (Ch. 230)
HB2224	Insurer claim files; access by director; definitions (Ch. 162)
HB2232	Insurance producer licenses; renewal (Ch. 162)
HB2233	Consumer reporting agency; information disclosure (Ch. 31)
HB2235	Captive insurers; formation (Ch. 32)
HB2239	Annuities; standard nonforfeiture law (Ch. 119)
HB2241	Department of financial institutions (Ch. 188)
HB2270	Rental car insurance; damage waiver (Ch. 317)
HB2313	Insurnace policies; annuity contracts; replacement (Ch. 244)
HB2324	Life insurance and annuities; benefits; exemption from seizure; exceptions (Ch.201)
HB2370	Association groups (Ch. 164)
HB2433	Healthcare district; self-insurance (Ch. 141)
HB2458	Taxis, limousines, sedans; regulation (Ch. 323)
HB2463	Towed vehicles; release; insurance companies (Ch. 144)
HB2468	Auto insurance; repair facility (Ch. 233)
HB2547	Insurance inquiries; use by insurer (Ch. 149)
HB2551	Insurance; utilization review agents; qualification (Ch. 211)
HB2684	Vehicle protection product warranties (Ch. 128)

2005

SB1036	Medical malpractice procedural reforms (Ch. 183)
SB1084	Non-renewal of motor vehicle insurance (Ch. 169)
SB1251	Elder care liability reform (Ch. 101)
SB1377	Insurers; certificate of exemption (Ch. 210)
SB1386	Group life insurance premiums (Ch. 211)
SB1416	Insurance copayments, deductibles; options (Ch. 111)
SB1420	Uninsured motorists (Ch. 113)
HB2138	Timely payment on insurance claims (Ch. 68)
HB2189	Insurance producer license exam (Ch. 126)
HB2190	Surplus lines brokers license (Ch. 270)
HB2192	Fire insurance, exclusion of terrorism coverage (Ch. 218)
HB2194	Public agency pools (Ch. 219)
HB2600	Captive insurers (Ch. 163)
HB2601	Life care facilities; assets (Ch. 22)
HB2633	Bankruptcy; life insurance (Ch. 165)

2004 Regulatory Bulletins

Throughout the year, the Director issues regulatory bulletins to explain the Department's interpretation and application of insurance related laws, to provide commentary regarding regulatory compliance issues, and to provide important or useful information about the insurance laws and markets. The following bulletins were issued during 2004. The entire text of each is on the Department of Insurance web site at www.id.state.az.us.

<u>Number</u>	<u>Title</u>	<u>Date</u> Issued
2004-1	Revision of Private Passenger Automobile Property Damage Threshold For Purposes Of A.R.S. § 20-1631(E)	2/13/04
2004-2	2004 Arizona Insurance Laws	7/26/04
2004-3	Uncertainty Related to Expiration of the Terrorism Risk Insurance Act of 2002 Exclusions Related to Acts of Terrorism2004 Arizona Insurance Laws	9/7/04
2004-4	Licensing Requirements for Individuals who Procure Surplus Lines Insurance Coverage	12/2/04

Department of Insurance Fiscal Reports

GENERAL FUND REVENUES

SURANCE PREMIUM TAX RECEIPTS	FY 2005	FY 2004	FY 2003	FY 2002	FY 2001
FIRE	14,698,949	13,742,049	12,463,839	9,585,466	8,484,69
VEHICLE	16,238,331	15,441,384	14,002,558	12,635,603	11,456,2
SURPLUS LINES & INDUSTRIAL	14,685,949	11,436,338	9,237,767	5,324,242	3,457,1
RETALIATORY	3,387,794	4,611,678	3,246,789	3,343,768	3,702,1
AHCCCS MEDICAID CONTRACTORS ¹	98,505,327	64,942,823	N/A	N/A	N/A
ALL OTHER RISKS	239,929,890	225,735,864	212,297,049	184,434,719	176,796,7
TAL INSURANCE PREMIUM TAX ECEIPTS (see chart, below)	\$387,446,240	\$335,910,136	\$251,248,001	\$215,323,797	\$203,896,8
\$300,000,000 \$250,000,000 \$200,000,000 \$150,000,000 \$100,000,000					
\$50,000,000					<u></u>
\$0 SS DISBURSEMENTS TO OTHER FUN FIRE DISTRICTS FOR PENSION FUNDS ²	iDS (12,459,164)	(11,677,878)	(10,588,634)	(8,139,724)	(7,211,9
\$0 SS DISBURSEMENTS TO OTHER FUN FIRE DISTRICTS FOR PENSION FUNDS ² PUBLIC SAFETY RETIREMENT SYSTEM ³		(11,677,878)	(10,588,634)	(8,139,724)	(7,211,9
SS DISBURSEMENTS TO OTHER FUN FIRE DISTRICTS FOR PENSION FUNDS ² PUBLIC SAFETY RETIREMENT SYSTEM ³ BTOTAL: INSURANCE PREMIUM	(12,459,164)	(15,441,384)	(14,009,067)		(11,456,4
SS DISBURSEMENTS TO OTHER FUN FIRE DISTRICTS FOR PENSION FUNDS ² PUBLIC SAFETY RETIREMENT SYSTEM ³ BTOTAL: INSURANCE PREMIUM XES DEPOSITED TO GENERAL FUND	(12,459,164)	(15,441,384)	(14,009,067)	(12,629,093)	(11,456,4 \$185,228, 4
\$0 SS DISBURSEMENTS TO OTHER FUND FIRE DISTRICTS FOR PENSION FUNDS ² PUBLIC SAFETY RETIREMENT SYSTEM ³ BTOTAL: INSURANCE PREMIUM XES DEPOSITED TO GENERAL FUND	(12,459,164) (16,234,674)) \$358,752,402	(15,441,384) \$308,790,874	(14,009,067) \$226,650,300	(12,629,093) \$194,554,980	(11,456,4
SS DISBURSEMENTS TO OTHER FUND FIRE DISTRICTS FOR PENSION FUNDS ² PUBLIC SAFETY RETIREMENT SYSTEM ³ BTOTAL: INSURANCE PREMIUM XES DEPOSITED TO GENERAL FUND THE GENERAL FUND REVENUES	(12,459,164) (16,234,674) 0 \$358,752,402 FY 2005	(15,441,384) \$308,790,874 FY 2004	(14,009,067) \$226,650,300 FY 2003	(12,629,093) \$194,554,980 FY 2002	(11,456,4 \$185,228,4 FY 2001 \$ 2,446,0
SS DISBURSEMENTS TO OTHER FUN FIRE DISTRICTS FOR PENSION FUNDS ² PUBLIC SAFETY RETIREMENT SYSTEM ³ BTOTAL: INSURANCE PREMIUM XES DEPOSITED TO GENERAL FUND HER GENERAL FUND REVENUES PRODUCER LICENSE FEES INSURER CERTIFICATE OF	(12,459,164) (16,234,674) 9 \$358,752,402 FY 2005 \$ 5,605,215	(15,441,384) \$308,790,874 FY 2004 \$ 3,770,270	(14,009,067) \$226,650,300 FY 2003 \$ 3,282,721	(12,629,093) \$194,554,980 FY 2002 \$ 3,118,270	(11,456,4 \$185,228,4 FY 2001 \$ 2,446,0 1,301,8
SS DISBURSEMENTS TO OTHER FUN FIRE DISTRICTS FOR PENSION FUNDS ² PUBLIC SAFETY RETIREMENT SYSTEM ³ BTOTAL: INSURANCE PREMIUM XES DEPOSITED TO GENERAL FUND HER GENERAL FUND REVENUES PRODUCER LICENSE FEES INSURER CERTIFICATE OF AUTHORITY FEES OTHER LICENSING AND	(12,459,164) (16,234,674) 9 \$358,752,402 FY 2005 \$ 5,605,215 1,142,738	(15,441,384) \$308,790,874 FY 2004 \$ 3,770,270 1,292,805	(14,009,067) \$226,650,300 FY 2003 \$ 3,282,721 1,430,655	(12,629,093) \$194,554,980 FY 2002 \$ 3,118,270 1,482,366	(11,456,4 \$185,228,4 FY 2001 \$ 2,446,0 1,301,8
SS DISBURSEMENTS TO OTHER FUND FIRE DISTRICTS FOR PENSION FUNDS ² PUBLIC SAFETY RETIREMENT SYSTEM ³ IBTOTAL: INSURANCE PREMIUM XES DEPOSITED TO GENERAL FUND HER GENERAL FUND REVENUES PRODUCER LICENSE FEES INSURER CERTIFICATE OF AUTHORITY FEES OTHER LICENSING AND REGISTRATION FEES	(12,459,164) (16,234,674) 9 \$358,752,402 FY 2005 \$ 5,605,215 1,142,738 94,770	(15,441,384) \$308,790,874 FY 2004 \$ 3,770,270 1,292,805 90,005	(14,009,067) \$226,650,300 FY 2003 \$ 3,282,721 1,430,655 87,160	(12,629,093) \$194,554,980 FY 2002 \$ 3,118,270 1,482,366 81,670	(11,456,4 \$185,228,4 FY 2001 \$ 2,446,0 1,301,8 74,4 497,8
SS DISBURSEMENTS TO OTHER FUN FIRE DISTRICTS FOR PENSION FUNDS ² PUBLIC SAFETY RETIREMENT SYSTEM ³ BTOTAL: INSURANCE PREMIUM XES DEPOSITED TO GENERAL FUND HER GENERAL FUND REVENUES PRODUCER LICENSE FEES INSURER CERTIFICATE OF AUTHORITY FEES OTHER LICENSING AND REGISTRATION FEES INSURER FILING FEES	(12,459,164) (16,234,674) 9 \$358,752,402 FY 2005 \$ 5,605,215 1,142,738 94,770 579,295	(15,441,384) \$308,790,874 FY 2004 \$ 3,770,270 1,292,805 90,005 576,711	(14,009,067) \$226,650,300 FY 2003 \$ 3,282,721 1,430,655 87,160 585,728	(12,629,093) \$194,554,980 FY 2002 \$ 3,118,270 1,482,366 81,670 598,985	(11,456,4 \$185,228,4 FY 2001 \$ 2,446,0 1,301,8 74,4 497,8 2,047,2
SS DISBURSEMENTS TO OTHER FUND FIRE DISTRICTS FOR PENSION FUNDS ² PUBLIC SAFETY RETIREMENT SYSTEM ³ IBTOTAL: INSURANCE PREMIUM XES DEPOSITED TO GENERAL FUND THER GENERAL FUND REVENUES PRODUCER LICENSE FEES INSURER CERTIFICATE OF AUTHORITY FEES OTHER LICENSING AND REGISTRATION FEES INSURER FILING FEES FINES AND PENALTIES PUBLICATIONS, PHOTOCOPIES,	(12,459,164) (16,234,674) 9 \$358,752,402 FY 2005 \$ 5,605,215 1,142,738 94,770 579,295 844,548	(15,441,384) \$308,790,874 FY 2004 \$ 3,770,270 1,292,805 90,005 576,711 534,995	(14,009,067) \$226,650,300 FY 2003 \$ 3,282,721 1,430,655 87,160 585,728 821,406	(12,629,093) \$194,554,980 FY 2002 \$ 3,118,270 1,482,366 81,670 598,985 1,263,200	(11,456,4 \$185,228,4 FY 2001

¹Per A.R.S. §§ 36-2905 and 36-2944.01 as added by Laws 2003, Ch. 136.

TOTAL GENERAL FUND REVENUES \$368,309,257 \$316,490,511 \$234,236,356 \$202,504,410 \$193,013,532

²Per A.R.S. §§ 20-224(C), 9-951 and 9-952.

³Per A.R.S. § 20-224.01.

OPERATING EXPENDITURES

GENERAL FUND SOURCES	FY 2005 FY 2004			FY 2003	FY 2002			FY 2001	
GENERAL FUND	\$ 6,345,893	\$	6,069,201	\$ 5,719,404	\$	5,844,585	\$	5,624,261	
NON-GENERAL FUND SOURCES									
INSURANCE EXAMINERS' REVOLVING FUND [A.R.S. § 20-159]	\$ 3,825,997	\$	3,923,479	\$ 5,603,667	\$	7,425,570	\$	7,663,719	
ASSESSMENTS FUND FOR VOLUNTARY PLANS [A.R.S. § 20-2201(E)] ¹	139,650		219,082	421,943		230,598		208,391	
ARIZONA PROPERTY AND CASUALTY INSURANCE GUARANTY FUND [A.R.S. § 20-661 et seq.] ²	607,203		620,619	562,506		457,543		460,702	
ARIZONA LIFE AND DISABILITY INSURANCE GUARANTY FUND [A.R.S. § 20-681 et seq.] ²	594,370		498,400	447,357		348,996		519,957	
CAPTIVE INSURANCE REGULATORY AND SUPERVISION FUND [A.R.S. § 20-1098.18]	143,864		1,333	0		0		0	
RECEIVERSHIP LIQUIDATION FUND [A.R.S. § 20-648]	198,747		159,282	136,254		78,650		142,248	
HEALTH CARE APPEALS FUND [A.R.S. § 20-2540]	114,215		129,760	114,402		117,174		56,710	
FINANCIAL SURVEILLANCE FUND [A.R.S. § 20-156(F)]	343,215		297,396	269,207		218,959		0	
TOTAL NON-GENERAL FUND SOURCES	\$ 5,967,261	\$	5,849,351	\$ 7,555,336	\$	8,877,490	\$	9,051,727	
TOTAL OPERATING EXPENDITURES, ALL FUNDING SOURCES	12,313,154	\$	11,918,552	\$ 13,274,740	\$	14,722,075	\$	14,675,988	

¹Effective July 1, 2002, per Laws 2002, Chapter 74, replaced the "Assessment Fund" formerly prescribed by [A.R.S. § 20-2351(C)].

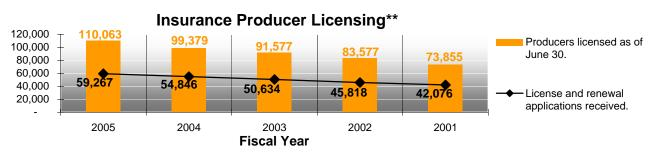
 $^{^{2}\}mbox{\sc Amounts}$ shown exclude claim payments and related expenses.

Insurance Professionals and Insurers Authorized in Arizona

SUMMARY OF INSURANCE PROFESSIONALS

	ENT	NON-RES	SIDENT		
TYPE OF PROFESSIONAL	12/31/2004	12/31/2003	12/31/2004	12/31/2003	
Insurance Producers*					
PROPERTY	16,315	15,336	26,766	25,206	
CASUALTY	16,372	15,401	26,825	25,252	
PERSONAL LINES	482	156	1,466	1,026	
LIFE	28,606	27,896	35,770	32,453	
ACCIDENT AND HEALTH OR SICKNESS	25,068	24,008	31,570	28,678	
VARIABLE CONTRACTS	9,495	8,921	19,863	17,660	
CREDIT	1,768	1,119	176	165	
TRAVEL ACCIDENT TICKET AND BAGGAGE	351	309	18	11	
TITLE	66	66	37	25	
OTHER (NON-RESIDENT RECIPROCITY)	0	0	144	0	
Managing General Agent					
PROPERTY AND CASUALTY	2	3	21	19	
LIFE	2	2	4	4	
ACCIDENT AND HEALTH OR SICKNESS	1	1	7	8	
Insurance Broker					
SURPLUS LINES BROKER	209	202	578	389	
MEXICAN INSURANCE SURPLUS LINES BROKER	29	32	3	1	
Insurance Claims and Administration Professionals					
INSURANCE ADJUSTER	1,555	1,547	488	339	
THIRD PARTY (LIFE/HEALTH) ADMINISTRATOR	32	29	191	185	
UTILIZATION REVIEW AGENT	28	29	115	114	
Insurance Ratemaking Professionals					
RATING ORGANIZATION	0	0	2	2	
RATE SERVICE ORGANIZATION	0	0	8	9	
Other Insurance Professionals					
BAIL BOND AGENT	145	152	2	0	
RENTAL CAR AGENT	23	21	7	7	
RISK MANAGEMENT CONSULTANT	12	10	4	3	
REINSURANCE INTERMEDIARY	1	1	0	0	

^{*}Indicates the number authorized for each line of authority. An insurance producer may hold more than one line of authority on a license.



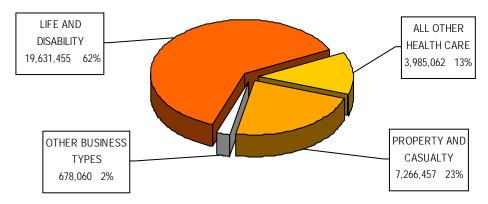
^{**}Excludes third-party administrators, utilization reviewers, ratemaking proffessionals and reinsurance intermediaries.

SYNOPSIS OF 2004 ANNUAL STATEMENTS

INSURER TYPE	NUMBER OF INSURERS	ASSETS	LIABILITIES	CAPITAL & SURPLUS	ARIZONA PREMIUMS	
			(\$000 Omitte			
DOMESTIC COMPANIES						
Life And Disability						
LIFE AND DISABILITY INSURER	47	134,872,889	125,794,803	9,078,085	10,691,193	
CREDIT LIFE & DISABILITY REINSURANCE †	93	n/a	n/a	n/a	n/a	
LIFE AND DISABILITY REINSURER	97	2,936,252	1,436,385	1,499,867	n/a	
All Other Health Care						
HEALTH CARE SERVICES ORGANIZATION	7	722,443	368,007	354,436	2,681,562	
HOSPITAL, MEDICAL, DENTAL, SERVICE ORGANIZATION	N 3	648,809	264,309	384,499	1,078,865	
PREPAID DENTAL PLAN ORGANIZATION	7	16,976	4,640	12,336	43,943	
Property And Casualty						
PROPERTY AND CASUALTY INSURER	39	7,316,713	5,230,166	2,086,548	1,145,931	
RISK RETENTION GROUP	13	36,125	18,201	17,924	1,081	
MECHANICAL REIMBURSEMENT REINSURER	4	5,288	3,447	1,841	n/a	
Other Business Types ‡						
TITLE INSURER	1	194,572	119,011	75,562	45,503	
MORTGAGE GUARANTY INSURER	5	3,841,687	3,067,529	774,157	23,259	
LIFE CARE PROVIDER	11	512,347	574,009	-61,662	n/a	
TOTAL FOR DOMESTIC COMPANIES	327	151,104,102	136,880,507	14,223,595	15,711,336	
FOREIGN AND ALIEN COMPANIES						
Life And Disability						
LIFE AND DISABILITY INSURER	550	3,889,872,697	3.635.864.945	254,007,752	8,848,071	
FRATERNAL BENEFIT SOCIETY	26	84.061.215	76.738.360	7.322.854	92,191	
All Other Health Care	20	04,001,213	70,730,300	7,322,034	92,191	
HEALTH CARE SERVICES ORGANIZATION	2	675.238	394,124	281.115	180,694	
Property And Casualty	2	073,230	374,124	201,113	100,074	
PROPERTY AND CASUALTY INSURER	822	1,130,138,715	735,063,576	395,078,139	6,087,358	
RISK RETENTION GROUP	70	2,091,314	1.387.573	703.741	32.087	
Other Business Types	70	2,091,314	1,307,373	703,741	32,067	
TITLE INSURER	22	7.460.547	4.713.504	2.747.044	466.196	
MORTGAGE GUARANTY INSURER	21	18,656,424	14,883,300	3,773,124	134,356	
PREPAID LEGAL INSURER	21	59,004	14,665,500	43,476	8.746	
LIFE CARE PROVIDER	2	34,779	39,410	-4.631	8,740 n/a	
			· · · · · · · · · · · · · · · · · · ·			
TOTAL FOR FOREIGN AND ALIEN COMPANIES	1,517	5,133,049,933	4,469,100,319	663,952,613	15,849,699	

Total 2004 Arizona Premiums

(\$000 Omitted)



[†] Credit Life and Disablity Reinsurance fiscal year financial information is due August 1 or November 1 pursuant to A.R.S. § 20-1082.

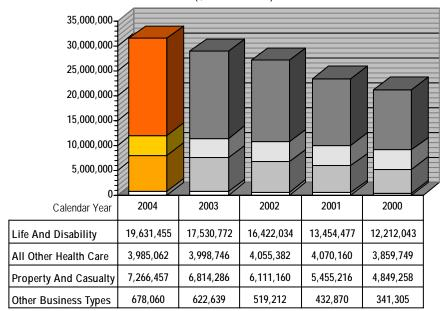
[‡] Excludes Captive Insurers.

SYNOPSIS OF 2004 ANNUAL STATEMENTS - (continued)

	IMBER OF NSURERS	ASSETS	LIABILITIES	CAPITAL & SURPLUS	ARIZONA PREMIUMS
			(\$000 Omits	ted)	
TOTAL ARIZONA PREMIUMS BY INSURER TYPE					
Life And Disability					
LIFE AND DISABILITY INSURER	597	4,024,745,585	3,761,659,748	263,085,837	19,539,264
FRATERNAL BENEFIT SOCIETY	26	84,061,215	76,738,360	7,322,854	92,191
CREDIT LIFE & DISABILITY REINSURANCE †	93	n/a	n/a	n/a	n/a
LIFE AND DISABILITY REINSURER	97	2,936,252	1,436,385	1,499,867	n/a
All Other Health Care					
HEALTH CARE SERVICES ORGANIZATION	9	1,397,682	762,131	635,551	2,862,255
HOSPITAL, MEDICAL, DENTAL, SERVICE ORGANIZATION	3	648,809	264,309	384,499	1,078,865
PREPAID DENTAL PLAN ORGANIZATION	7	16,976	4,640	12,336	43,943
Property And Casualty					
PROPERTY AND CASUALTY INSURER	861	1,137,455,429	740,293,742	397,164,687	7,233,289
RISK RETENTION GROUP	83	2,127,439	1,405,774	721,666	33,168
MECHANICAL REIMBURSEMENT REINSURER	4	5,288	3,447	1,841	n/a
Other Business Types ‡					
TITLE INSURER	23	7,655,120	4,832,514	2,822,606	511,699
MORTGAGE GUARANTY INSURER	26	22,498,110	17,950,829	4,547,281	157,615
PREPAID LEGAL INSURER	2	59,004	15,528	43,476	8,746
LIFE CARE PROVIDER	13	547,126	613,419	-66,293	n/a
GRAND TOTAL:	1,844	5,284,154,035	4,605,980,827	678,176,208	31,561,035

Total Arizona Premiums

(\$000 Omitted)



[†] Credit Life and Disablity Reinsurance fiscal year financial information is due August 1 or November 1 pursuant to A.R.S. § 20-1082.

[‡] Excludes Captive Insurers.

INSURERS AUTHORIZED IN ARIZONA

AS OF DECEMBER 31, 2004

NAME	DOMICILE	NAIC #	TELEPHONE	ASSETS	LIABILITIES	CAPITAL & SURPLUS	ARIZONA PREMIUMS	AUTHORIZED LINES
AAA FIRE & CASUALTY INS CO *	AK	10921	(415)565-2935	17,532,249	4,575,178	12,957,071	1,085,959	CI MT PI VE
AAA LIFE INS CO	MI	71854	(734)779-2600	246,179,243	211,696,353	34,482,890	1,975,790	DI LI
ACA FINANCIAL GUARANTY CORP	MD	22896	(212)375-2000	540,456,581	250,453,970	290,002,606	0	SU
ACACIA LIFE INS CO	DC	60038	(301)280-1000	1,647,321,330	1,410,008,958	237,312,371	3,947,492	DI LI VA VL
ACADEMY LIFE INS CO	MO	60046	(610)648-5000	456,475,034	403,240,417	53,234,617	1,065,183	DI LI
ACADIA INS CO	ME	31325	(800)773-4300	165,290,441	105,155,341	60,135,100	0	CW MT PI SU VE
ACCELERATION LIFE INS CO	WI	71099	Name change	ed 8/11/04, now kr	nown as PARKER	CENTENNIAL A	ASSURANCE (СО
ACCEPTANCE INS CO	NE	37958	(712)329-3600	53,019,610	88,114,889	(35,095,279)	0	SUSPENDED
ACCIDENT FUND INS CO OF AMERICA	MI	10166	(517)367-1400	1,636,671,645	1,153,614,610	483,057,035	43,718	CW
ACCREDITED SURETY AND CASUALTY CO, INC.	FL	26379	(407)841-8500	41,861,682	26,255,774	15,605,908	147,761	CI SU
ACE AMERICAN INS CO	PA	22667	(215)640-1000	5,374,011,925	4,492,452,814	881,559,111	35,067,832	CW DI MT PI SU VE
ACE AMERICAN REINSURANCE CO	PA	22705	(215)761-1000	277,749,173	196,410,066	81,339,107	0	CW DI MT PI SU VE
ACE FIRE UNDERWRITERS INS CO	PA	20702	(215)761-1000	77,246,419	25,191,495	52,054,924	1,604,429	CW DI MT PI SU VE
ACE GUARANTY CORP.	MD	30180	Name change	ed 3/23/04, now kr	nown as ASSURE.	D GUARANTY (CORP.	
ACE INDEMNITY INS CO	PA	10030	(215)640-1000	23,829,457	12,595,619	11,233,838	0	CW MT PI SU VE
ACE PROPERTY AND CASUALTY INS CO	PA	20699	(215)761-1000	4,495,745,741	3,698,031,573	797,714,168	3,798,196	CW DI MT PI SU VE
ACIG INS CO	IL	19984	(972)702-9004	194,222,392	134,801,369	59,420,990	58,536	CW MT PI SU VE
ACME LIFE INS CO	AZ		(847)572-6864	Fir	nancial Informatio	n Not Available	†	UR
ACSTAR INS CO	IL	22950	(860)224-2000	86,200,183	58,830,131	27,370,052	91,245	CI MT PI SU VE
ACUITY, A MUTUAL INS CO	WI	14184	(920)458-9131	1,280,764,695	866,480,209	414,284,489	0	CI MT PI SU VE
ADAMSON LIFE INS CO	AZ		(847)572-6864	Fir	nancial Informatio	n Not Available	t	UR
ADIRONDACK REINSURANCE CO	AZ		(602)254-5866	Fir	nancial Informatio	n Not Available	†	UR
ADMIRAL INDEMNITY CO	DE	44318	(856)429-9200	54,910,257	28,208,063	26,702,194	0	CI MT PI VE
ADMIRAL LIFE INS CO OF AMERICA	AZ	71390	(517)349-6000	8,839,602	139,018	8,700,584	0	DILI
ADVANCE INS CO	AZ	83445	(785)273-9804	7,442,341	853,096	6,589,245	240,272	DILI
ADVANCED PHYSICIANS INS RRG, INC.	AZ	12166		539,483	26,827	512,656	0	RG
ADVANTA INS CO	AZ	33987	(215)385-3491	10,581,122	458,015	10,123,107	0	CI DI MT PI SU VE
ADVANTA LIFE INS CO	AZ	80055	(215)385-3491	5,323,756	537,105	4,786,651	0	DILI
ADVANTAGE WORKERS COMPENSATION INS CO	IN	40517	(801)288-8750	49,937,604	12,438,048	37,499,556	1,689,802	CW SU
AEGIS SECURITY INS CO	PA	33898	(717)657-9671	68,151,402	36,681,914	31,469,488	1,235,902	CI MT PI SU VE
AETNA HEALTH AND LIFE INS CO	СТ	78700	(860)273-0123	1,261,186,369	1,137,205,441	123,980,928	0	DI LI
AETNA HEALTH INC.	AZ	95003	(602)427-2200	72,632,752	37,149,292	35,483,460	306,516,445	НС
AETNA INS CO OF CONNECTICUT	СТ	36153	(860)273-7126	45,657,746	16,248,768	29,408,978	156,343	CIVE
AETNA LIFE INS CO	СТ	60054	(860)273-0123	27,017,720,427	24,569,570,855	2,448,149,571	68,277,575	DILI
AFFILIATED FM INS CO	RI	10014	(401)275-3000	949,589,557	529,575,590	420,013,967	4,156,693	CI MT PI SU VE
AFFIRMATIVE INS CO	IL	42609	(972)728-6300	319,381,176	180,065,636	139,315,541	0	CIPI
AGL LIFE ASSURANCE CO	PA	60232	(484)530-4800	1,935,594,520	1,923,645,080	11,949,441	921,049	DI LI VA VL
AGRI GENERAL INS CO	IA	42757	(515)559-1000	315,385,586	112,789,489	202,596,097	3,469,300	CI MT PI VE
AIG ANNUITY INS CO	TX	70432	(800)424-4990	50,842,157,593	47,310,130,627	3,532,026,966	113,013,840	DI LI VA
Company Names: CO - COMPANY COPP - COPPORATION	INS - INSUDANCE	DDC D	ISK DETENTION (CDOLID				

CO = COMPANY CORP = CORPORATION INS = INSURANCE RRG = RISK RETENTION GROUP

CI = CASUALTY CP = CAPTIVE INSURER CW = CASUALTY WITH WORKERS' COMPENSATION DI = DISABILITY DS = DENTAL SERVICE

HC = HEALTH CARE SERVICES ORGANIZATION HS = HOSPITAL SERVICE LC = LIFE CARE PROVIDER LP = LIFE CARE PROVISIONAL PERMIT

LI = LIFE AND DISABILITY REINSURANCE MG = MORTGAGE GUARANTY MR = MECHANICAL REIMBURSEMENT REINSURANCE MS = MEDICAL SERVICE

MT = MARINE AND TRANSPORTATION OS = OPTOMETRIC SERVICE PD = PREPAID DENTAL PLAN PI = PROPERTY PL = PREPAID LEGAL

RG = DOMESTIC RISK RETENTION GROUP

SU = SUBJECT TI = TITLE UR = UNAFFILIATED CREDIT LIFE AND DISABILITY REINSURANCE WA = VARIABLE ANNUITY

VE = VEHICLE VII = VALIABIE ELIFE

VE = VEHICLE VL = VARIABLE LIFE

Financial information is as of 12/31/2004 unless alternative fiscal year end is indicated.

[†] Fiscal year financial information due August 1 or November 1, 2005 pursuant to A.R.S. § 20-1083. ‡ Financial information was not required during this period or is not available due to regulatory action or notification of merger or withdrawal.

^{*} DBA (Doing Business As)
** Life Care Facility

NAME	DOMICILE	NAIC #	TELEPHONE	ASSETS	LIABILITIES	CAPITAL & SURPLUS	ARIZONA PREMIUMS	AUTHORIZED LINES
AIG CENTENNIAL INS CO	PA	34789	(302)252-2000	558,134,495	313,104,862	245,029,633	4,912,322	CI DI MT PI SU VE
AIG INDEMNITY INS CO	PA	43974	(302)252-2000	55,587,210	34,151,115	21,436,095	6,021,873	CI DI MT PI VE
AIG LIFE INS CO	DE	66842	(713)522-1111	13,584,991,500	12,845,040,289	739,951,211	10,881,667	DI LI VA VL
AIG NATIONAL INS CO, INC.	NY	36587	(770)753-8300	54,466,613	41,109,935	13,356,678	16,651,657	CI DI MT PI SU VE
AIG PREFERRED INS CO	PA	22225	(302)252-2000	76,851,503	55,031,615	21,819,888	7,534,877	CI DI MT PI SU VE
AIG PREMIER INS CO	PA	20796	(302)252-2000	341,387,412	224,451,697	116,935,715	2,321,252	CW DI MT PI SU VE
AIG SUNAMERICA LIFE ASSURANCE CO	AZ	60941	(888)502-0600	29,749,409,623	28,909,409,095	840,000,528	104,935,329	DI LI VA
AIU INS CO	NY	19399	(212)770-7000	2,999,953,661	2,266,441,134	733,512,527	87,922	CW DI MT PI SU VE
ALASKA NATIONAL INS CO	AK	38733	(907)248-2642	527,673,023	363,245,211	164,427,812	282,726	CW MT PI SU VE
ALEA NORTH AMERICA INS CO	NY	24899	(860)513-4180	622,984,672	361,715,229	261,269,443	766,754	CW MT PI SU VE
ALL AMERICA INS CO	ОН	20222	(419)238-1010	174,569,892	108,379,632	66,190,257	2,611,489	CW MT PI SU VE
ALLEGIANCE LIFE INS CO	IL	62790	(217)789-2500	242,814,583	12,316,947	230,497,636	0	DI LI
ALLEGIANT INS CO, INC., A RRG	Н	11965	(808)538-7766	2,044,416	1,469,172	575,243	1,319,558	CI
ALLIANCE INTERNATIONAL INS, INC.	AZ		(301)881-8300	Fir	nancial Informatio	n Not Available	t	UR
ALLIANCE OF NONPROFITS FOR INS, RRG	VT	10023	(802)229-5042	17,477,180	10,678,769	6,798,411	0	CI
ALLIANZ GLOBAL RISKS US INS CO	CA	35300	(818)260-7500	4,598,790,897	1,123,167,528	3,475,623,369	5,403,901	CW MT PI SU VE
ALLIANZ LIFE INS CO OF NORTH AMERICA	MN	90611	(763)765-6500	41,676,313,533	39,442,344,609	2,233,968,924	314,136,473	DI LI VA VL
ALLIED PROFESSIONALS INS CO, RRG	AZ	11710		3,426,280	2,224,045	1,202,234	113,613	RG
ALLIED PROPERTY AND CASUALTY INS CO	IA	42579	(515)508-4211	85,301,253	1,276,932	84,024,322	3,218,657	CW MT PI SU VE
ALLMERICA FINANCIAL BENEFIT INS CO	MI	41840	(508)853-7200	14,301,145	9,052	14,292,093	0	CW DI MT PI SU VE
ALLMERICA FINANCIAL LIFE INS AND ANNUITY CO	MA	84824	(508)855-1000	11,533,971,274	10,978,342,097	555,629,177	3,965,704	DI LI VA VL
ALLSTATE ASSURANCE CO	IL	70866	(847)402-5000	11,397,576	3,771,176	7,626,400	0	LI
ALLSTATE FIRE AND CASUALTY INS CO	IL	29688	(847)402-5000	14,814,692	229,078	14,585,614	0	MG
ALLSTATE INDEMNITY CO	IL	19240	(847)402-5000	98,913,094	4,383,925	94,529,169	115,949,321	CW DI MT PI SU VE
ALLSTATE INS CO	IL	19232	(847)402-5000	44,711,745,721	27,945,023,827	16,766,721,895	242,828,651	CW DI MT PI SU VE
ALLSTATE LIFE INS CO	IL	60186	(847)402-5000	72,004,933,498	68,349,019,732	3,655,913,764	50,693,405	DI LI VA VL
ALLSTATE PROPERTY AND CASUALTY INS CO	IL	17230	(847)402-5000	19,084,583	152,638	18,931,945	136,350,794	CI DI MT PI SU VE
ALPHA PROPERTY & CASUALTY INS CO	WI	38156	(972)690-5500	15,438,284	451,569	14,986,715	255,479	CI PI VE
ALTA HEALTH & LIFE INS CO	IN	67369	(303)689-3000	185,106,084	116,834,848	68,271,236	623,570	DI LI VA
AMBAC ASSURANCE CORP	WI	18708	(212)668-0340	8,329,130,728	5,130,431,996	3,198,698,732	9,336,019	SU
AMCO INS CO	IA	19100	(515)508-4211	969,699,982	578,850,065	390,849,919	31,415,938	CW MT PI SU VE
AMCOMP ASSURANCE CORP	FL	25402	(800)226-1898	178,588,521	130,867,878	47,720,643	17,832	CW
AMERICAN AGRI-BUSINESS INS CO	TX	12548	(806)473-0333	130,213,990	126,599,556	3,614,434	554,207	PI
AMERICAN AGRICULTURAL INS CO	IN	10103	(847)969-2900	985,768,590	653,870,904	331,897,686	0	CI MT PI SU VE
AMERICAN ALTERNATIVE INS CORP	DE	19720	(609)243-4200	422,576,237	274,704,564	147,871,673	7,270,782	CW DI MT PI SU VE
AMERICAN AMBASSADOR CASUALTY CO	IL	10073	(617)357-9500	29,803,549	2,182,107	27,621,442	0	CIVE
AMERICAN ASSOCIATION OF ORTHODONTISTS INS. CO. (A RRC	S) VT	10232	(802)229-5042	16,592,283	12,800,252	3,792,031	264,648	CI
AMERICAN AUTOMOBILE INS CO	MO	21849	(415)899-2000	347,287,563	222,883,375	124,404,188	4,353,543	CW DI MT PI SU VE
AMERICAN BANKERS INS CO OF FLORIDA	FL	10111	(305)253-2244	1,112,978,795	871,485,054	241,493,741	24,636,806	CI DI MT PI SU VE
AMERICAN BANKERS LIFE ASSURANCE CO OF FLORIDA	FL			895,439,784	764,314,399	131,125,383	1,172,951	DILI
Authorized Lines: CI = CASUALTY CP = CAPTIVE INSURER CW = $(HC) = HC = HEALTH CARE SERVICES ORGANIZATION HEALTH CARE SERVICES ORGANIZATION HEALTH CARE SERVICES ORGANIZATION HEALTH CARE SERVICES ORGANIZATION HEALTH CARE SERVICES OF THE MACHINE AND TRANSPORTATION OS = OPTO THE TRANSPORTATION OS = OPTO THE MACHINE AND TRANSPORTATION OS = OPTO THE MACHINE AND TRANSPORTATION OS = OPTO THE MACHINE AND TRANSP$	CASUALTY W S = HOSPITAL E MG = MC METRIC SER	TH WORKI SERVICE RTGAGE (VICE P	LC = LIFE CAR Guaranty Mi D = Prepaid den	TION DI = DISAB RE PROVIDER LP R = MECHANICAL R NTAL PLAN PI =	EIMBURSEMENT R	/ICER PROVISION. EINSURANCE N = PREPAID LEGAL		

Financial information is as of 12/31/2004 unless alternative fiscal year end is indicated.
† Fiscal year financial information due August 1 or November 1, 2005 pursuant to A.R.S. § 20-1083.
‡ Financial information was not required during this period or is not available due to regulatory action or notification of merger or withdrawal.

^{*} DBA (Doing Business As)
** Life Care Facility

AUTHORIZED LINES	ARIZONA PREMIUMS	CAPITAL & SURPLUS	LIABILITIES	ASSETS	TELEPHONE	NAIC #	DOMICILE	NAME
CW MT PI	0	20,772,861	18,477,082	39,249,943	(312)346-8100	40789	DE	AMERICAN BUSINESS & PERSONAL INS MUTUAL, INC.
DI LI	18,746	5,848,929	67,113,922	72,962,851	(713)974-2242	60291	TX	AMERICAN CAPITOL INS CO
CW DI MT PI SU VE	9,544,523	102,425,375	351,362	102,776,737	(312)822-5000	20427	PA	AMERICAN CASUALTY CO OF READING, PENNSYLVANIA
CI DI MT PI SU VE	0	22,850,574	14,095,786	36,946,360	(302)479-2100	10391	DE	AMERICAN CENTENNIAL INS CO
CI MT PI SU VE	0	40,531,617	99,409	40,631,026	(617)725-6000	37915	MO	AMERICAN CENTRAL INS CO
MT PI VE	0	23,688,597	53,546,453	77,235,050	(281)919-0199	10807	TX	AMERICAN CENTURY CASUALTY CO
LR	0	1,016,502	415,551	1,432,053	(602)957-4647	69595	AZ	AMERICAN CLASSIC REINSURANCE CO
CI DI MT PI SU VE	49,843,684	94,396,913	201,050,467	295,447,380	(508)922-8276	19941	ОН	AMERICAN COMMERCE INS CO
DI LI	34,935,943	87,883,217	71,031,797	158,915,014	(734)591-9000	60305	MI	AMERICAN COMMUNITY MUTUAL INS CO
CI MT PI VE	0	2,674,242	9,322,970	11,997,212	(401)453-7000	31909	RI	AMERICAN CONCEPT INS CO
SU	1,003,694	39,182,272	52,327,156	91,509,428	(310)649-0990	10216	CA	AMERICAN CONTRACTORS INDEMNITY CO
CI	576,026	4,275,884	132,444	4,408,328	(972)702-9004	12300	TX	AMERICAN CONTRACTORS INS. CO., RRG
CI	322,398	128,837,504	139,305,510	268,143,014	(877)883-3224	20516	NY	AMERICAN CREDIT INDEMNITY CO
VE	404,712	16,726,991	15,254,711	31,981,702	(770)951-5599	16802	OK	AMERICAN DEPOSIT INS CO
CW MT PI SU VE	4,247,244	491,282,942	1,076,652,233	1,567,935,175	(206)545-5000	19690	IN	AMERICAN ECONOMY INS CO
CI MT PI VE	0	28,815,241	31,884,129	60,699,370	(513)369-3000	37990	ОН	AMERICAN EMPIRE INS CO
CW DI MT PI SU VE	1,222	122,836,649	752,002	123,588,651	(617)725-6000	20613	MA	AMERICAN EMPLOYERS' INS CO
DI LI VA VL	13,990,091	525,884,889	8,175,269,841	8,701,154,730	(612)671-8584	94234	IN	AMERICAN ENTERPRISE LIFE INS CO
) CI MT PI SU VE	(8,848)	69,393,615	122,227,184	191,620,799	(651)688-4100	43117	AZ	AMERICAN EQUITY INS CO
LI VA VL	60,773,339	608,930,298	7,351,836,772	7,960,767,070	(515)221-0002	92738	IA	AMERICAN EQUITY INVESTMENT LIFE INS CO
CI MT PI VE	3,111,362	105,220,470	265,662,671	370,883,141	(513)943-7200	23450	FL	AMERICAN FAMILY HOME INS CO
DILI	41,421,974	2,795,377,172	46,482,407,280	49,277,784,452	(706)660-7081	60380	NE	AMERICAN FAMILY LIFE ASSURANCE CO OF COLUMBUS
DI LI VA VL	20,145,872	314,686,943	2,913,506,638	3,228,193,581	(608)249-2111	60399	WI	AMERICAN FAMILY LIFE INS CO
CW DI MT PI SU VE	423,414,479	3,286,482,301	6,274,181,357	9,560,663,658	(608)249-2111	19275	WI	AMERICAN FAMILY MUTUAL INS CO
CI MT PI VE	1,866,096	13,224,945	9,162,435	22,387,380	(616)942-3000	43699	FL	AMERICAN FEDERATION INS CO
CI	0	7,692,099	6,644,151	14,336,250	(515)254-0400	44202	IA	AMERICAN FEED INDUSTRY INS. CO., RRG
DI LI VA	5,260,190	176,507,508	2,560,335,002	2,736,842,510	(405)523-2000	60410	OK	AMERICAN FIDELITY ASSURANCE CO
DI LI	395,066	74,010,411	378,917,167	452,927,578	(850)456-7401	60429	FL	AMERICAN FIDELITY LIFE INS CO
REHABILITATION	302	1,931,372	97,316	2,028,688	(913)341-1190	69337	MO	AMERICAN FINANCIAL SECURITY LIFE INS CO
CW MT PI SU VE	2,250,798	115,637,920	191,612,047	307,249,967	(513)603-7400	24066	ОН	AMERICAN FIRE AND CASUALTY CO
DI LI	2,008,098	31,637,770	471,616,255	503,254,025	(480)425-5100	60445	TX	AMERICAN FOUNDERS LIFE INS CO
CW DI MT PI SU VE	0	81,515,058	23,322,159	104,837,217	(877)514-3542	40398	IL	AMERICAN FUJI FIRE AND MARINE INS CO
DI LI	2,219,368	155,031,895	1,222,124,112	1,377,156,007	(732)922-7000	68373	IL	AMERICAN GENERAL ASSURANCE CO
CI DI MT PI VE	884,580	34,978,268	45,516,568	80,494,836	(732)922-7000	24376	IL	AMERICAN GENERAL INDEMNITY CO
DILI	551,055	570,676,202	8,232,703,094	8,803,379,296	(615)749-1000	66672	TN	AMERICAN GENERAL LIFE AND ACCIDENT INS CO
DI LI VA VL	54,875,025	4,705,496,866	23,680,868,207	28,386,365,073	(713)522-1111	60488	TX	AMERICAN GENERAL LIFE INS CO
DI PI	0	45,280,552	16,836,046	62,116,598	(615)749-1000	31208	TN	AMERICAN GENERAL PROPERTY INS CO
CW DI MT PI SU VE	12,488,780	128,139,533	85,630,129	213,769,661	(847)605-6000	26247	NY	AMERICAN GUARANTEE AND LIABILITY INS CO
TI	0	8,529,799	2,686,819	11,216,618	(405)942-4848	51411	OK	AMERICAN GUARANTY TITLE INS CO
CW DI MT PI SU VE	2,201,607	100,269,862	178,646,271	278,916,133	(614)225-8211	13331	ОН	AMERICAN HARDWARE MUTUAL INS CO

CO = COMPANY CORP = CORPORATION INS = INSURANCE RRG = RISK RETENTION GROUP
CI = CASUALTY CP = CAPTIVE INSURER CW = CASUALTY WITH WORKERS' COMPENSATION DI = DISABILITY DS = DENTAL SERVICE
HC = HEALTH CARE SERVICES ORGANIZATION HS = HOSPITAL SERVICE LC = LIFE CARE PROVIDER LP = LIFE CARE PROVICER PROVISIONAL PERMIT
LI = LIFE LR = LIFE AND DISABILITY REINSURANCE MG = MORTGAGE GUARANTY MR = MECHANICAL REIMBURSEMENT REINSURANCE MS = MEDICAL SERVICE
RG = DOMESTIC RISK RETENTION GROUP
SU = SURETY TI = TITLE UR = UNAFFILIATED CREDIT LIFE AND DISABILITY REINSURANCE VA = VARIABLE ANNUITY
VE = VEHICLE VL = VARIABLE LIFE

Financial information is as of 12/31/2004 unless alternative fiscal year end is indicated.
† Fiscal year financial information due August 1 or November 1, 2005 pursuant to A.R.S. § 20-1083.
‡ Financial information was not required during this period or is not available due to regulatory action or notification of merger or withdrawal.

^{*} DBA (Doing Business As)
** Life Care Facility

NAME	DOMICILE	NAIC #	TELEPHONE	ASSETS	LIABILITIES	CAPITAL & SURPLUS	ARIZONA PREMIUMS	AUTHORIZED LINES
AMERICAN HEALTH AND LIFE INS CO	TX	60518	(817)348-7500	1,859,697,518	925,982,644	933,714,875	690,089	DI LI
AMERICAN HEALTHCARE INDEMNITY CO	DE	39152	(310)551-5900	117,071,544	77,554,030	39,517,514	338,889	CI PI SU
AMERICAN HERITAGE LIFE INS CO	FL	60534	(904)992-1776	1,845,260,294	1,696,708,296	148,551,998	3,448,092	DI LI
AMERICAN HOME ASSURANCE CO	NY	19380	(212)770-7000	19,477,874,463	15,162,226,249	4,315,648,214	42,678,081	CW DI MT PI SU VE
AMERICAN HOME LIFE INS CO	KS	60542	(785)235-6276	138,898,644	126,616,994	12,281,652	820,757	DI LI
AMERICAN INCOME LIFE INS CO	IN	60577	(254)751-8600	1,295,262,088	1,113,229,217	182,032,871	4,838,796	DI LI
AMERICAN INDEMNITY CO	TX	19518	(409)766-4600	52,589,384	2,760,175	49,829,209	0	CI MT PI SU VE
AMERICAN INS CO OF TEXAS	TX	81949	(817)878-3300	5,608,755	3,659,383	1,949,371	8,369	DI LI
AMERICAN INS CO, THE	NE	21857	(415)899-2000	1,324,077,060	905,488,928	418,588,132	19,527,835	CW MT PI SU VE
AMERICAN INTERNATIONAL INS CO	NY	32220	(302)252-2000	1,170,573,954	870,606,067	299,967,887	8,833,154	CI DI MT PI SU VE
AMERICAN INTERNATIONAL SOUTH INS CO	PA	40258	(212)770-7000	32,470,426	109,274	32,361,152	3,293,588	CW MT PI VE
AMERICAN INVESTORS LIFE INS CO, INC.	KS	60631	(515)362-3600	8,415,201,942	8,021,881,175	393,320,767	50,216,212	DILI
AMERICAN LABOR LIFE INS CO	AZ	89427	(717)872-8576	2,873,786	1,392,984	1,480,802	4,927	DILI
AMERICAN LIFE AND ANNUITY CO, INC., THE	AZ	60235	(865)588-8228	10,414,465	8,381,949	2,032,516	0	Ц
AMERICAN LIFE INS CO OF NEW YORK, THE	NY	60704	(502)587-7626	91,484,283	75,558,827	15,925,456	106,771	DI LI VA VL
AMERICAN LIVE STOCK INS CO	IL	10200	(630)232-2100	68,932,333	23,627,170	45,305,163	9,190	CI MT
AMERICAN MANUFACTURERS MUTUAL INS CO	IL	30562	(847)320-2000	25,987,742	15,578,725	10,409,017	274,220	CW DI MT PI SU VE
AMERICAN MATURITY LIFE INS CO	СТ	81213	(860)843-3978	74,234,711	36,886,453	37,348,258	20,313	DI LI VA
AMERICAN MEDICAL AND LIFE INS CO	NY	81418	(516)822-8700	14,008,894	5,844,113	8,164,781	0	DILI
AMERICAN MEDICAL SECURITY LIFE INS CO	WI	97179	(920)661-6020	373,348,863	172,940,143	200,408,720	30,889,770	DILI
AMERICAN MEMORIAL LIFE INS CO	SD	67989	(605)399-3643	1,344,868,042	1,231,208,718	113,659,324	11,148,991	DILI
AMERICAN MERCURY INS CO	OK	16810	(405)621-6590	230,312,711	157,729,925	72,582,786	632,303	CI MT PI SU VE
AMERICAN MINING INS CO, INC.	AL	15911	(205)823-4496	75,697,617	58,657,238	17,040,379	66,351	CW MT PI VE
AMERICAN MODERN HOME INS CO	ОН	23469	(800)543-2644	743,979,959	525,732,295	218,247,664	20,053,909	CI DI MT PI SU VE
AMERICAN MODERN LIFE INS CO	ОН	65811	(513)943-7200	60,340,855	40,020,323	20,320,532	59,810	DILI
AMERICAN MOTORISTS INS CO	IL	22918	(708)320-2000	83,342,910	52,523,622	30,819,288	221,122	CW DI MT PI SU VE
AMERICAN NATIONAL GENERAL INS CO	MO	39942	(417)887-0220	103,166,069	48,761,378	54,404,691	1,071,273	CI MT PI VE
AMERICAN NATIONAL INS CO	TX	60739	(409)766-4661	12,102,843,152	10,235,177,820	1,867,665,332	33,887,323	DI LI VA VL
AMERICAN NATIONAL LIFE INS CO OF TEXAS	TX	71773	(409)763-4661	142,871,452	94,876,091	47,995,361	1,805,450	DI LI
AMERICAN NATIONAL PROPERTY AND CASUALTY CO	MO	28401	(417)887-4990	1,005,324,052	625,127,792	380,196,260	24,696,593	CW DI MT PI SU VE
AMERICAN NETWORK INS CO	PA	81078	(610)965-2222	12,996,449	4,582,412	8,414,037	16,123	DI
AMERICAN PARTNERS LIFE INS CO	AZ	93653	(612)671-1257	496,384,559	441,396,887	54,987,671	789,363	DI LI VA VL
AMERICAN PHOENIX LIFE AND REASSURANCE CO	СТ	91785	(860)403-5000	59,757,511	20,427,778	39,329,733	0	DILI
AMERICAN PHYSICIANS ASSURANCE CORP	MI	33006	(517)351-1150	863,199,327	663,119,161	200,080,166	0	CW MT PI VE
AMERICAN PIONEER LIFE INS CO	FL	60763	(407)628-1776	163,564,634	136,202,640	27,361,994	1,448,544	DI LI
AMERICAN PIONEER TITLE INS CO	FL	51535	Name change	ed 9/14/04, now kn	own as TICOR TI	TLE INS CO OF	FLORIDA	
AMERICAN PREMIER INS CO	IN	37001	(770)447-8930	12,239,093	5,710,726	6,528,367	150,027	VE
AMERICAN PRIDE CAPTIVE INS CO FY Ending 06/30/200	04 AZ			Fi	nancial Information	on Not Available	9	СР
AMERICAN PROFESSIONAL CAPTIVE INS CO.	AZ			Fi	nancial Information	on Not Available	9	СР
AMERICAN PROFESSIONALS INS CO	IN	12084	(609)896-1921	7,508,163	1,479,325	6,028,838	0	SUSPENDED

CO = COMPANY CORP = CORPORATION INS = INSURANCE RRG = RISK RETENTION GROUP
CI = CASUALTY CP = CAPTIVE INSURER CW = CASUALTY WITH WORKERS' COMPENSATION DI = DISABILITY DS = DENTAL SERVICE
HC = HEALTH CARE SERVICES ORGANIZATION HS = HOSPITAL SERVICE LC = LIFE CARE PROVIDER LP = LIFE CARE PROVICER PROVISIONAL PERMIT
LI = LIFE LR = LIFE AND DISABILITY REINSURANCE MG = MORTGAGE GUARANTY MR = MECHANICAL REIMBURSEMENT REINSURANCE MS = MEDICAL SERVICE
RG = DOMESTIC RISK RETENTION GROUP
SU = SURETY TI = TITLE UR = UNAFFILIATED CREDIT LIFE AND DISABILITY REINSURANCE VA = VARIABLE ANNUITY
VE = VEHICLE VL = VARIABLE LIFE

Financial information is as of 12/31/2004 unless alternative fiscal year end is indicated.
† Fiscal year financial information due August 1 or November 1, 2005 pursuant to A.R.S. § 20-1083.
‡ Financial information was not required during this period or is not available due to regulatory action or notification of merger or withdrawal.

^{*} DBA (Doing Business As)
** Life Care Facility

NAME	DOMICILE	NAIC #	TELEPHONE	ASSETS	LIABILITIES	CAPITAL & SURPLUS	ARIZONA PREMIUMS	AUTHORIZED LINES
AMERICAN PROPERTY & LIABILITY CAPTIVE INS CO	AZ			Fi	nancial Information	on Not Available	9	СР
AMERICAN PUBLIC LIFE INS CO	OK	60801	(601)936-6600	71,679,399	58,559,478	13,119,921	344,877	DI LI
AMERICAN RE-INSURANCE CO	DE	10227	(609)243-4200	15,486,057,926	12,181,379,930	3,304,677,995	0	CW DI MT PI SU VE
AMERICAN RELIABLE INS CO	AZ	19615	(480)483-8666	375,831,354	297,886,828	77,944,527	9,129,993	CW DI MT PI SU VE
AMERICAN REPUBLIC INS CO	IA	60836	(515)245-2155	457,688,426	247,052,022	210,636,404	22,977,681	DILI
AMERICAN RETIREMENT LIFE INS CO	ОН	88366	(513)333-5300	6,869,341	1,049,679	5,819,662	0	LI
AMERICAN ROAD INS CO, THE	MI	19631	(313)390-6170	706,279,080	310,177,382	396,101,697	664,365	CI MT PI SU VE
AMERICAN SAFETY CASUALTY INS CO	DE	39969	(770)916-1908	141,584,918	95,119,122	46,465,796	638,657	CW MT PI SU
AMERICAN SAFETY RRG, INC.	VT	25448	(770)916-1908	23,003,960	17,253,179	5,750,781	563,017	CI
AMERICAN SAVINGS LIFE INS CO	AZ	91910	(602)835-5000	19,714,412	5,951,607	13,762,805	1,051,748	DI LI
AMERICAN SECURITY INS CO	DE	42978	(770)763-1000	656,292,093	431,182,451	225,109,642	12,578,370	CI DI MT PI SU VE
AMERICAN SENTINEL INS CO	PA	17965	(717)540-0600	20,661,198	11,110,279	9,550,919	55,899	CI DI MT PI VE
AMERICAN SERVICE INS CO, INC.	IL	42897	(847)472-6700	79,470,086	56,773,006	22,697,080	0	CI MT PI VE
AMERICAN SKANDIA LIFE ASSURANCE CORP	СТ	86630	(203)926-1888	29,302,347,803	28,903,339,454	399,008,349	95,978,971	DI LI VA VL
AMERICAN SPECIALTY HEALTH INS CO	IL	84697	(619)578-2000	7,869,869	128,158	7,741,711	0	DILI
AMERICAN STANDARD INS CO OF WISCONSIN	WI	19283	(608)249-2111	353,211,962	138,066,587	215,145,375	74,860,685	CI MT PI VE
AMERICAN STATES INS CO	IN	19704	(206)545-5000	2,267,842,270	1,466,343,461	801,498,809	5,981,307	CW DI MT PI SU VE
AMERICAN STATES INS CO OF TEXAS	TX	19712	(206)545-5000	17,816,736	79,400	17,737,336	0	CW DI MT PI VE
AMERICAN STATES LIFE INS CO	IN	60879	(425)376-8000	565,443,654	483,469,701	81,973,955	405,163	DILI
AMERICAN STATES PREFERRED INS CO	IN	37214	(206)545-5000	226,023,987	154,838,489	71,185,498	0	CI MT PI SU VE
AMERICAN SUMMIT INS CO	TX	19623	(254)399-0626	37,689,626	15,427,104	22,262,522	16,338,959	CI DI MT PI SU VE
AMERICAN TRAVELERS ASSURANCE CO	DC	61140	(203)229-1000	13,362,470	4,913,397	8,449,073	38,927	SUSPENDED
AMERICAN TRUCKING AND TRANSPORTATION INS. CO., A RRO	G MT	11534	(406)523-3934	6,261,761	4,828,845	1,432,916	0	CIVE
AMERICAN UNDERWRITERS LIFE INS CO	AZ	92649	(316)794-2200	69,218,852	56,839,659	12,379,192	959,948	DI LI
AMERICAN UNITED LIFE INS CO	IN	60895	(317)285-1877	11,548,943,028	10,904,929,390	644,013,638	32,227,350	DI LI VA VL
AMERICAN VANGUARD LIFE INS CO	IA	97314	(515)362-3600	9,903,330	186,367	9,716,963	0	LI
AMERICAN ZURICH INS CO	IL	40142	(847)605-6000	188,759,364	16,773,567	171,985,798	5,572,735	CW DI MT PI SU VE
AMERICAN-AMICABLE LIFE INS CO OF TEXAS	TX	68594	(254)753-7311	269,584,953	229,317,675	40,267,278	708,870	DI LI
AMERICO FINANCIAL LIFE AND ANNUITY INS CO	TX	61999	(816)391-2000	2,770,962,799	2,596,299,318	174,663,481	4,110,285	DI LI
AMERICOM LIFE & ANNUITY INS CO	TX	94471	(410)895-0100	294,829,433	279,991,951	14,837,482	2,229,591	DI LI
AMERIGUARD RRG, INC.	VT	12171	(802)229-5042	1,000,328	0	1,000,328	0	CIVE
AMERIHEALTH INS CO *	PA	93688	(215)241-2400	1,104,415,719	666,327,982	438,087,737	0	DI LI
AMERIN GUARANTY CORP	IL	30872	(215)564-6600	311,396,935	121,696,172	189,700,763	0	MG
AMERISERV LIFE INS CO	AZ		(814)533-5194	Fir	nancial Informatio	n Not Available	t	UR
AMERISURE INS CO	MI	19488	(810)615-9000	498,838,512	374,389,914	124,448,598	24,225	CW MT PI SU VE
AMERISURE MUTUAL INS CO	MI	23396	(248)615-9000	1,391,355,585	986,299,256	405,056,329	127,471	CW MT PI SU VE
AMERITAS LIFE INS CORP.	NE	61301	(402)467-1122	2,838,688,091	2,134,911,596	703,776,495	13,289,701	DI LI VA VL
AMERITAS VARIABLE LIFE INS CO	NE	97977	(402)467-1122	2,441,657,376	2,330,772,628	110,884,748	5,121,273	DI LI VA VL
AMERUS LIFE INS CO	IA	61689	(515)362-3600	6,785,025,168	6,433,520,286	351,504,883	40,964,699	DI LI
AMEX ASSURANCE CO	IL	27928	(920)330-5250	283,613,273	66,860,280	216,752,993	27,930,624	CW DI MT PI SU VE

CO = COMPANY CORP = CORPORATION INS = INSURANCE RRG = RISK RETENTION GROUP
CI = CASUALTY CP = CAPTIVE INSURER CW = CASUALTY WITH WORKERS' COMPENSATION DI = DISABILITY DS = DENTAL SERVICE
HC = HEALTH CARE SERVICES ORGANIZATION HS = HOSPITAL SERVICE LC = LIFE CARE PROVIDER LP = LIFE CARE PROVICER PROVISIONAL PERMIT
LI = LIFE LR = LIFE AND DISABILITY REINSURANCE MG = MORTGAGE GUARANTY MR = MECHANICAL REIMBURSEMENT REINSURANCE MS = MEDICAL SERVICE
RG = DOMESTIC RISK RETENTION GROUP
SU = SURETY TI = TITLE UR = UNAFFILIATED CREDIT LIFE AND DISABILITY REINSURANCE VA = VARIABLE ANNUITY
VE = VEHICLE VL = VARIABLE LIFE

Financial information is as of 12/31/2004 unless alternative fiscal year end is indicated.
† Fiscal year financial information due August 1 or November 1, 2005 pursuant to A.R.S. § 20-1083.
‡ Financial information was not required during this period or is not available due to regulatory action or notification of merger or withdrawal.

^{*} DBA (Doing Business As)
** Life Care Facility

NAME	DOMICILE	NAIC #	TELEPHONE	ASSETS	LIABILITIES	CAPITAL & SURPLUS	ARIZONA PREMIUMS	AUTHORIZED LINES
AMGUARD INS CO	PA	42390	(800)673-2465	174,835,055	127,564,795	47,270,260	0	CW DI MT PI SU VE
AMHERST LIFE INS CO	AZ		(602)957-4647	Fin	ancial Informatio	n Not Available	†	UR
AMICA LIFE INS CO	RI	72222	(401)334-6000	800,880,223	672,423,221	128,457,002	500,653	LI
AMICA MUTUAL INS CO	RI	19976	(401)334-6000	3,384,386,618	1,782,117,220	1,602,269,398	20,429,646	CI MT PI VE
ANCHOR GENERAL INS CO	CA	40010	(858)527-3600	25,112,066	13,105,797	12,006,269	2,437,200	CI MT PI VE
ANESTHESIOLOGISTS PROFESSIONAL ASSURANCE CO	FL	37656	(305)666-3002	83,580,840	68,741,010	14,839,829	1,571,728	CI
ANNUITY & LIFE REASSURANCE AMERICA, INC.	СТ	62421	(860)256-2122	58,919,695	48,154,031	10,765,664	166,816	DI LI
ANNUITY INVESTORS LIFE INS CO	ОН	93661	(513)333-6246	1,288,150,992	1,239,951,430	48,199,562	5,929,493	DI LI VA VL
ANTHEM INS COMPANIES, INC.	IN	28207	(317)488-6000	4,166,153,521	1,381,824,961	2,784,328,560	0	CI DI PI VE
ANTHEM LIFE INS CO	IN	61069	(614)436-0688	252,461,462	188,807,116	63,654,345	1,915,701	DILI
APPLIED MEDICO-LEGAL SOLUTIONS RRG, INC.	AZ	11598		11,435,485	7,238,137	4,197,348	70,667	RG
AQUA CAPTIVE INS, INC.	AZ			Fii	nancial Information	on Not Available	•	СР
ARAG INS CO	IA	34738	(515)246-1200	37,149,783	13,584,315	23,565,468	189,092	PL
ARCH INS CO	MO	11150	(212)651-6500	807,190,130	470,173,028	337,017,102	6,348,174	CW DI MT PI SU VE
ARCH REINSURANCE CO	NE	10348	(973)898-9575	887,024,120	407,581,058	479,443,062	16,488	CW DI MT PI SU VE
ARCHITECTS & ENGINEERS INS CO, INC., A RRG	DE	44148	(800)437-2342	15,395,474	8,172,373	7,223,101	0	CI
ARGONAUT GREAT CENTRAL INS CO	IL	19860	(309)688-8571	190,335,448	138,940,438	51,395,010	247,573	CW MT PI SU VE
ARGONAUT INS CO	CA	19801	(650)326-0900	1,195,882,685	823,479,071	372,403,614	2,242,100	CW MT PI SU VE
ARGONAUT-MIDWEST INS CO	IL	19828	(650)326-0900	97,062,877	58,321,493	38,741,384	1,162,617	CW MT PI SU VE
ARGONAUT-NORTHWEST INS CO	ID	19836	(210)321-8400	14,946,488	5,315,536	9,630,952	671,424	CW MT PI SU VE
ARGONAUT-SOUTHWEST INS CO	LA	19844	(210)321-8400	19,287,698	6,118,357	13,169,341	(220,321)	CW MT PI VE
ARIZONA AUTOMOBILE INS CO	AZ	11805	(480)413-9173	3,496,930	2,257,718	1,239,211	3,524,590	VE
ARIZONA HOME INS CO	AZ	38490	(602)993-1155	8,734,995	4,723,192	4,011,803	5,942,031	CI PI
ARIZONA NATIONAL LIFE INS CO	AZ	60018	(319)398-7979	11,912,314	8,825,538	3,086,776	0	LR
ARIZONA STATE COMPENSATION FUND	AZ	36714	(602)631-2050	2,946,672,254	2,306,216,685	640,455,568	363,965,475	CW
ARKANSAS LIFE INS CO	AZ	97551	(870)483-6355	1,606,945	783,457	823,488	0	LR
ARMED FORCES INS EXCHANGE	KS	41459	(913)727-5500	148,699,948	68,109,394	80,590,554	1,411,769	CI MT PI VE
ASSOCIATED DEALERS LIFE INS CO	AZ	81485	(602)200-6900	3,864,841	408,296	3,456,545	0	LR
ASSOCIATED INDEMNITY CORP	CA	21865	(415)899-2000	146,697,885	92,060,893	54,636,992	1,729,961	CW DI MT PI SU VE
ASSOCIATES INS CO	IN	21296	Name change	ed 9/1/04, now kno	wn as COMMER	CIAL GUARANT	Y CASUALTY	INS CO
ASSURANCE CO OF AMERICA	NY	19305	(847)605-6000	75,016,433	56,493,004	18,523,429	9,450,141	CW DI MT PI SU VE
ASSURED GUARANTY CORP.	MD	30180	(212)974-0100	1,278,208,171	1,041,463,558	236,744,613	0	CI SU
ASSURED LIFE ASSOCIATION	CO	56499	(303)792-9777	58,835,064	52,386,326	6,448,738	(165,399)	DILI
ASSURITY LIFE INS CO	NE	71439	(402)476-6500	1,103,232,322	995,950,421	107,281,900	1,535,108	DI LI
ATHENA ASSURANCE CO	MN	41769	(612)310-7066	189,871,077	145,051,874	44,819,203	181,211	CW MT PI SU VE
ATLANTA CASUALTY CO	IL	21792	(678)627-6000	38,552,174	7,039,878	31,512,296	606,535	VE
ATLANTA INTERNATIONAL INS CO	NY	20931	(770)813-6220	19,709,735	12,647,606	7,062,130	0	CI DI MT PI SU VE
ATLANTA SPECIALTY INS CO	ОН	31925	(678)627-6000	18,198,799	5,817,706	12,381,093	0	CI PI VE
ATLANTIC INS CO	TX	22209	(972)650-2800	31,690,991	8,593,629	23,097,362	160,731	CW MT PI SU VE

CO = COMPANY CORP = CORPORATION INS = INSURANCE RRG = RISK RETENTION GROUP
CI = CASUALTY CP = CAPTIVE INSURER CW = CASUALTY WITH WORKERS' COMPENSATION DI = DISABILITY DS = DENTAL SERVICE
HC = HEALTH CARE SERVICES ORGANIZATION HS = HOSPITAL SERVICE LC = LIFE CARE PROVIDER LP = LIFE CARE PROVICER PROVISIONAL PERMIT
LI = LIFE LR = LIFE AND DISABILITY REINSURANCE MG = MORTGAGE GUARANTY MR = MECHANICAL REIMBURSEMENT REINSURANCE MS = MEDICAL SERVICE
RG = DOMESTIC RISK RETENTION GROUP
SU = SURETY TI = TITLE UR = UNAFFILIATED CREDIT LIFE AND DISABILITY REINSURANCE VA = VARIABLE ANNUITY
VE = VEHICLE VL = VARIABLE LIFE

Financial information is as of 12/31/2004 unless alternative fiscal year end is indicated.
† Fiscal year financial information due August 1 or November 1, 2005 pursuant to A.R.S. § 20-1083.
‡ Financial information was not required during this period or is not available due to regulatory action or notification of merger or withdrawal.

^{*} DBA (Doing Business As)
** Life Care Facility

NAME	DOMICILE	NAIC #	TELEPHONE	ASSETS	LIABILITIES	CAPITAL & SURPLUS	ARIZONA PREMIUMS	AUTHORIZED LINES
ATLANTIC SPECIALTY INS CO	NY	27154	(212)943-1800	70,709,737	22,286,233	48,423,504	7,170,401	CW MT PI SU VE
ATRADIUS TRADE CREDIT INS, INC.	MD	25422	(410)246-5510	63,500,441	26,156,028	37,344,412	20,828	CI
ATTORNEYS' LIABILITY ASSURANCE SOCIETY, INC. A RRG	VT	10639	(312)697-6900	128,010,005	97,821,635	30,188,370	7,759,902	CI
ATTORNEYS LIABILITY PROTECTION SOCIETY, A RRG	MT	32450	(406)728-3113	61,867,240	40,841,611	21,025,629	109,423	CI
AURORA NATIONAL LIFE ASSURANCE CO	CA	61182	(661)253-1688	3,524,209,732	3,260,581,058	263,628,674	1,474,617	DI LI
AUSTIN MUTUAL INS CO	MN	13412	(612)378-8600	126,688,792	63,670,397	63,018,395	6,988,456	CI MT PI VE
AUTO CLUB LIFE INS CO	MI	84522	(734)779-2085	417,838,329	391,324,717	26,513,612	70,131	DI LI
AUTOMOBILE INS CO OF HARTFORD, CT	СТ	19062	(860)277-0111	900,691,514	646,307,103	254,384,410	8,834,730	CW DI MT PI SU VE
AUTOMOTIVE UNDERWRITERS INS CO, A RRG	Н	11033	(808)521-1121	22,152,512	16,470,773	5,681,739	4,025	CI
AUTO-OWNERS INS CO	MI	18988	(517)323-1200	7,715,691,846	4,195,766,147	3,519,925,699	58,695,488	CW DI MT PI SU VE
AUTO-OWNERS LIFE INS CO	MI	61190	(517)323-1200	1,508,270,415	1,335,311,174	172,959,240	2,546,365	DI LI
AVEMCO INS CO	MD	10367	(301)694-5700	182,825,463	79,040,752	103,784,711	4,042,518	CI DI MT PI SU
AVESIS INS INCORPORATED	AZ	11163	(800)643-1132	2,868,486	1,122,473	1,746,013	0	DI
AVESIS REINSURANCE INCORPORATED	AZ	11163	Name change	ed 5/7/04, now kno	own as AVESIS IN	IS INCORPORA	TED	
AVIVA LIFE INS CO	DE	62898	(617)786-2075	5,210,559,788	4,863,564,064	346,995,724	10,874,809	DI LI
AVOMARK INS CO	IN	10792	(513)603-2400	24,202,830	14,572,820	9,630,010	0	CW MT PI SU VE
AXA ART INS CORP	NY	29530	(212)415-8400	60,313,837	29,150,078	31,163,759	331,165	CI MT PI VE
AXA CORPORATE SOLUTIONS INS CO	NY	33022	(212)493-9300	225,369,248	138,689,001	86,680,247	801,181	CW DI MT PI SU VE
AXA CORPORATE SOLUTIONS LIFE REINSURANCE CO	DE	68365	(212)314-4224	640,456,087	310,671,602	329,784,485	0	LI
AXA CORPORATE SOLUTIONS REINSURANCE CO	DE	36552	(212)493-9364	994,644,192	423,060,934	571,583,258	0	CI MT PI SU VE
AXA EQUITABLE LIFE INS CO	NY	62944	(212)554-1234	105,307,513,612	100,976,015,724	4,331,497,888	155,229,966	DI LI VA VL
AXA LIFE AND ANNUITY CO	СО	62880	(212)314-5468	525,711,549	439,962,631	85,748,918	311,897	LI VA VL
AXA RE AMERICA INS CO	DE	11835	(212)493-9364	64,079,560	15,662,569	48,416,991	0	CI DI MT PI SU VE
AXA RE PROPERTY AND CASUALTY INS CO	DE	16187	(212)493-9364	185,557,463	121,565,498	63,991,965	145,375	CI DI MT PI SU VE
AXIS REINSURANCE CO	NY	20370	(678)746-9400	973,066,104	456,026,167	517,039,937	1,719,596	CW DI MT PI SU VE
BALBOA INS CO	CA	24813	(949)222-8000	896,533,881	560,089,508	336,444,372	10,951,713	CI DI MT PI SU VE
BALBOA LIFE INS CO	CA	68160	(949)222-8000	114,168,160	29,677,291	84,490,869	478,649	DILI
BALTIMORE LIFE INS CO, THE	MD	61212	(410)581-6600	795,244,533	749,166,477	46,078,057	2,459,323	DI LI
BANC LIFE INS CORP	AZ		(414)433-3166	Fir	nancial Informatio	n Not Available	t	UR
BANC ONE LIFE REINSURANCE CO	AZ	77534	(414)765-3454	273,580,905	206,919,917	66,660,988	0	LR
BANCINSURE, INC.	OK	18538	(405)290-5600	99,722,002	65,224,611	34,497,391	296,480	CW MT PI SU VE
BANKERS CAPITAL LIFE INS CO	AZ		(602)254-5866	Fir	nancial Informatio	n Not Available	†	UR
BANKERS FIDELITY LIFE INS CO	GA	61239	(404)266-5600	116,206,759	80,714,622	35,492,137	101,761	DILI
BANKERS FINANCIAL LIFE INS CO	AZ	62723	(319)363-5400	4,244,219	1,175,773	3,068,445	0	LR
BANKERS INS CO	FL	33162	(727)823-4000	84,793,630	57,563,718	27,229,912	961,083	CI MT PI SU VE
BANKERS LIFE AND CASUALTY CO	IL	61263	(314)817-6100	7,864,419,522	7,445,718,217	418,701,305	26,357,516	DILI
BANKERS LIFE INS CO	FL	81043	(813)823-4000	118,828,271	111,368,356	7,459,917	104,889	DI LI
BANKERS MULTIPLE LINE INS CO	IL	23132	(972)364-7000	7,648,778	65,153	7,583,625	0	CI DI MT PI SU VE
BANKERS RESERVE LIFE INS CO OF WISCONSIN	WI	71013	(314)725-4477	54,949,740	35,137,229	19,812,514	0	DILI
BANKERS STANDARD INS CO	PA	18279	(215)640-1000	179,353,205	135,725,270	43,627,935	126,258	CW DI MT PI SU VE

CO = COMPANY CORP = CORPORATION INS = INSURANCE RRG = RISK RETENTION GROUP
CI = CASUALTY CP = CAPTIVE INSURER CW = CASUALTY WITH WORKERS' COMPENSATION DI = DISABILITY DS = DENTAL SERVICE
HC = HEALTH CARE SERVICES ORGANIZATION HS = HOSPITAL SERVICE LC = LIFE CARE PROVIDER LP = LIFE CARE PROVICER PROVISIONAL PERMIT
LI = LIFE LR = LIFE AND DISABILITY REINSURANCE MG = MORTGAGE GUARANTY MR = MECHANICAL REIMBURSEMENT REINSURANCE MS = MEDICAL SERVICE
RG = DOMESTIC RISK RETENTION GROUP
SU = SURETY TI = TITLE UR = UNAFFILIATED CREDIT LIFE AND DISABILITY REINSURANCE VA = VARIABLE ANNUITY
VE = VEHICLE VL = VARIABLE LIFE

Financial information is as of 12/31/2004 unless alternative fiscal year end is indicated.
† Fiscal year financial information due August 1 or November 1, 2005 pursuant to A.R.S. § 20-1083.
‡ Financial information was not required during this period or is not available due to regulatory action or notification of merger or withdrawal.

^{*} DBA (Doing Business As)
** Life Care Facility

NAME	DOMICILE	NAIC #	TELEPHONE	ASSETS	LIABILITIES	CAPITAL & SURPLUS	ARIZONA PREMIUMS	AUTHORIZED LINES
BANNER LIFE INS CO	MD	94250	(301)279-4800	1,172,483,792	851,055,357	321,428,435	6,872,437	DILI
BAPTIST LIFE ASSOCIATION	NY	57223	(716)633-4393	22,126,991	21,302,437	824,554	3,420	DILI
BAR PLAN MUTUAL INS CO, THE	MO	29513	(314)965-3333	47,335,755	26,548,350	20,787,405	4,731	SU
BASNEY AUTO GROUP LIFE INS CO	AZ		(847)572-6864	Fin	ancial Informatio	n Not Available	t	UR
BCS INS CO	ОН	38245	(312)951-7700	216,036,737	92,268,131	123,768,606	4,370,805	CI DI MT
BCS LIFE INS CO	IL	80985	(312)951-7700	155,049,034	85,175,134	69,873,900	413,057	DILI
BEACON LIFE INS CO	AZ		(602)254-5866	Fin	ancial Informatio	n Not Available	t	UR
BECK LIFE INS CO	AZ		(847)572-6864	Fin	ancial Informatio	n Not Available	†	UR
BEE LIFE INS CO	AZ		(847)572-6864	Fin	ancial Informatio	n Not Available	t	UR
BENCHMARK INS CO	KS	41394	(816)474-7799	103,122,831	74,015,173	29,107,658	5,423,231	CW DI PI VE
BENEFICIAL LIFE INS CO	UT	61395	(801)933-1100	2,856,669,693	2,623,458,530	233,211,163	26,684,981	DI LI
BENICORP INS CO	IN	69752	(317)290-1205	32,839,420	14,038,249	18,801,171	0	DI LI
BERKLEY REGIONAL INS CO	DE	29580	(515)278-3000	1,946,762,364	1,314,713,742	632,048,622	0	CW MT PI SU VE
BERKSHIRE HATHAWAY LIFE INS CO OF NEBRASKA	NE	62345	(402)536-3000	3,495,458,566	2,928,553,958	566,904,608	150,000	LI
BERKSHIRE LIFE INS CO OF AMERICA	MA	71714	(413)499-4321	1,772,413,340	1,512,711,815	259,701,525	3,379,061	DI LI
BEST LIFE AND HEALTH INS CO	TX	90638	(949)253-4080	18,428,104	8,764,339	9,663,765	330,931	DI LI
BEVERLY HILLS LIFE INS CO	AZ		(847)572-6864	Fin	ancial Informatio	n Not Available	t	UR
BIRMINGHAM FIRE INS CO OF PENNSYLVANIA	PA	19402	(212)770-7000	2,893,279,970	2,033,130,894	860,149,076	3,814,970	CW DI MT PI SU VE
BITUMINOUS CASUALTY CORP	IL	20095	(309)786-5401	659,697,449	445,723,588	213,973,861	186,423	CW MT PI SU VE
BITUMINOUS FIRE AND MARINE INS CO	IL	20109	(309)786-5401	302,776,671	222,730,230	80,046,441	0	CW MT PI SU VE
BLUE CROSS AND BLUE SHIELD OF ARIZONA, INC.	AZ	53589	(602)864-4100	622,283,993	255,184,414	367,099,579	1,010,194,465	DS HS MS
BOND SAFEGUARD INS CO	IL	27081	(630)495-9380	18,168,804	8,510,772	9,658,032	36,123	SU
BOSTON MUTUAL LIFE INS CO	MA	61476	(781)828-7000	747,124,777	679,886,685	67,238,093	1,767,523	DILI
BOSTON OLD COLONY INS CO	MA	20761	(312)822-5000	32,986,960	447,347	32,539,613	0	CI DI MT PI SU VE
BOWTIE LIFE INS CO	AZ		(847)572-6864	Fin	ancial Informatio	n Not Available	†	UR
BRADLEY LIFE INS CO	AZ		(847)572-6864	Fin	ancial Informatio	n Not Available	†	UR
BREMEN LIFE INS CO II	AZ		(847)572-6864	Fin	ancial Informatio	n Not Available	t	UR
BREMER LIFE INS CO	AZ	81221	(612)397-4215	1,216,464	623,180	593,284	0	LR
BROKERS NATIONAL LIFE ASSURANCE CO	AR	74900	(512)383-0220	24,071,871	10,633,703	13,438,168	4,718	DI LI
BROTHERHOOD MUTUAL INS CO	IN	13528	(219)482-8668	251,123,906	156,787,101	94,336,805	5,972,598	CW DI MT PI SU VE
BUCKEYE STATE INS CO	AZ		(602)254-5866	Fin	ancial Informatio	n Not Available	t	UR
BUCKTAIL LIFE INS CO	AZ	94633	(602)200-6900	2,482,463	254,011	2,228,454	0	LR
BUSINESS MEN'S ASSURANCE CO OF AMERICA	SC	61492	(864)609-8111	2,152,237,178	2,005,841,872	146,395,306	23,436,030	DI LI VA VL
C B I INS CO	AZ	82996	(602)254-5866	5,341,212	1,859,543	3,481,669	0	LR
C.L.V. LIFE INS CO	AZ	88943	(602)957-4647	2,127,405	1,603,459	523,946	0	LR
C.M. LIFE INS CO	СТ	93432	(413)788-8411	8,992,243,473	8,595,457,503	396,785,970	22,208,366	DI LI VA VL
CALFARM INS CO	ОН	18961	Name change	ed 12/4/03, now kn	own as CRESTBI	ROOK INS CO		
CALIFORNIA CAPITAL INS CO	CA	13544	(408)649-1155	329,444,073	201,596,754	127,847,318	0	CI MT PI
CALIFORNIA CASUALTY & FIRE INS CO	CA	27464	(650)574-4000	50,509,303	30,243,350	20,265,953	0	CI MT PI VE
CALIFORNIA CASUALTY GENERAL INS CO	CA	35955	(650)574-4000	67,415,861	43,898,325	23,517,536	0	CI MT PI VE

Company Names:

CO = COMPANY CORP = CORPORATION INS = INSURANCE RRG = RISK RETENTION GROUP
CI = CASUALTY CP = CAPTIVE INSURER CW = CASUALTY WITH WORKERS' COMPENSATION DI = DISABILITY DS = DENTAL SERVICE
HC = HEALTH CARE SERVICES ORGANIZATION HS = HOSPITAL SERVICE LC = LIFE CARE PROVIDER LP = LIFE CARE PROVICER PROVISIONAL PERMIT
LI = LIFE LR = LIFE AND DISABILITY REINSURANCE MG = MORTGAGE GUARANTY MR = MECHANICAL REIMBURSEMENT REINSURANCE MS = MEDICAL SERVICE
RG = DOMESTIC RISK RETENTION GROUP
SU = SURETY TI = TITLE UR = UNAFFILIATED CREDIT LIFE AND DISABILITY REINSURANCE VA = VARIABLE ANNUITY
VE = VEHICLE VL = VARIABLE LIFE

Financial information is as of 12/31/2004 unless alternative fiscal year end is indicated.
† Fiscal year financial information due August 1 or November 1, 2005 pursuant to A.R.S. § 20-1083.
‡ Financial information was not required during this period or is not available due to regulatory action or notification of merger or withdrawal.

^{*} DBA (Doing Business As)
** Life Care Facility

NAME	DOMICILE	NAIC #	TELEPHONE	ASSETS	LIABILITIES	CAPITAL & SURPLUS	ARIZONA PREMIUMS	AUTHORIZED LINES
CALIFORNIA CASUALTY INDEMNITY EXCHANGE	CA	20117	(415)574-4000	398,842,252	138,861,467	259,980,785	3,754,609	CI MT PI VE
CALIFORNIA CASUALTY INS CO	CA	20125	(650)574-4000	121,313,505	61,344,590	59,968,916	21,572,562	CI MT PI VE
CALIFORNIA INDEMNITY INS CO	CA	32271	(212)312-2500	14,311,746	0	14,311,746	0	CW
CALIFORNIA INS CO	CA	38865	(402)827-3424	14,017,204	6,075,950	7,941,254	0	CW DI MT PI SU VE
CALIFORNIA MEDICAL GROUP INS CO RRG	AZ	12180		Fi	nancial Information	on Not Available	9	RG
CAMBRIDGE LIFE INS CO	MO	81000	(714)380-0233	9,057,511	1,364,533	7,692,977	65,482	DI LI
CAMDEN FIRE INS ASSOCIATION, THE	NJ	21946	(617)725-6000	92,340,655	22,441,297	69,899,358	0	CW MT PI SU VE
CAMERON LIFE INS CO	AZ		(602)200-6900	Fin	ancial Information	n Not Available	†	UR
CAMICO MUTUAL INS CO	CA	36340	(650)802-2500	111,536,589	77,272,695	34,263,894	904,321	CI
CANADA LIFE ASSURANCE CO, THE	CANADA	80659	(770)953-1959	2,345,059,039	2,246,611,285	98,447,754	1,404,950	DI LI
CANADA LIFE INS CO OF AMERICA	MI	81060	(303)737-3000	2,638,027,198	2,464,599,626	173,427,570	11,679	DI LI VA VL
CANAL INS CO	SC	10464	(864)242-5365	1,123,037,115	635,487,560	487,549,554	6,325,058	CI MT PI VE
CANYON STATE LIFE INS CO	AZ	72958	(602)258-2422	2,092,894	441,233	1,651,661	0	DILI
CAPITAL ASSURANCE RRG, INC.	SC	11194	(843)579-2214	4,995,091	1,540,378	3,454,713	49,248	CI
CAPITAL MARKETS ASSURANCE CORP	NY	20877	(914)273-4545	99,375,326	1,582,881	97,792,445	(18,424)	SU
CAPITOL INDEMNITY CORP	WI	10472	(608)231-4450	429,825,165	291,333,522	138,491,643	3,908,391	CI MT PI SU VE
CAPITOL LIFE INS CO, THE	TX	61581	(303)237-9303	275,698,322	268,432,985	7,265,337	0	DI LI
CAPITOL SPECIALTY INS CO RRG	DC	12018	(410)356-4020	5,563,546	4,696,117	867,429	48,500	CIVE
CARDINAL & GOLD INS CO	AZ		(480)607-1602	Fin	ancial Information	n Not Available	t	UR
CAREAMERICA LIFE INS CO	CA	71331	(888)646-0789	27,879,931	2,807,190	25,072,741	3,230,530	DILI
CARLISLE LIFE INS CO	AZ		(847)572-6864	Fin	ancial Information	n Not Available	†	UR
CAROLINA CASUALTY INS CO	FL	10510	(904)363-0900	689,942,672	500,314,898	189,627,774	2,939,082	CW MT PI SU VE
CAST CAPTIVE INS CO	AZ			Fi	nancial Information	on Not Available)	СР
CATERPILLAR INS CO	MO	11255	(615)341-8147	102,602,864	65,008,873	37,593,991	2,673,464	CW MT PI SU VE
CATERPILLAR LIFE INS CO	MO	11997	(615)341-8147	148,451,942	105,356,941	43,095,001	0	REHABILITATION
CATHOLIC FAMILY LIFE INS	WI	56022	(414)961-0500	280,488,517	268,199,527	12,288,990	820,464	DILI
CATHOLIC LIFE INS	TX	57347	(210)828-9921	587,858,499	549,233,443	38,625,056	3,926	LI
CATHOLIC ORDER OF FORESTERS	IL	57487	(630)983-4900	536,745,046	500,548,365	36,196,678	1,045,831	DILI
CDC IXIS FINANCIAL GUARANTY NORTH AMERICA, INC.	NY	25771	(212)909-3939	152,361,886	38,733,970	113,627,916	0	CI SU
CELTIC INS CO	IL	80799	(312)332-5401	102,112,719	53,575,231	48,537,488	1,315,384	DILI
CEM INS CO	IL	10891	(847)419-3500	3,238,011	632,195	2,605,816	0	CI MT PI SU VE
CENSTAT LIFE ASSURANCE CO.	AZ	86240	(402)397-1111	3,540,228	1,191,885	2,348,343	0	LR
CENTENNIAL INS CO	NY	19909	(212)943-1800	359,342,703	252,901,874	106,440,829	680,738	CW DI MT PI PL SU VE
CENTRAL BENEFITS NATIONAL LIFE INS CO	ОН	63541	(614)464-5711	13,978,291	4,479,458	9,498,834	344,122	DILI
CENTRAL MUTUAL INS CO	ОН	20230	(419)238-1010	902,771,418	573,338,033	329,433,391	21,850,510	CW MT PI SU VE
CENTRAL NATIONAL INS CO OF OMAHA	NE	20249	(402)970-8600	32,912,571	24,868,477	8,044,094	0	REHABILITATION
CENTRAL NATIONAL LIFE INS CO OF OMAHA, THE	DE	61700	(800)926-7599	12,111,243	311,736	11,799,507	1,196	DILI
CENTRAL PENNSYLVANIA LIFE INS CO	AZ	91944	(602)200-6900	2,591,637	582,946	2,008,691	0	LR
CENTRAL RESERVE LIFE INS CO	ОН	61727	(216)572-2400	82,894,132	44,574,524	38,319,608	11,736,921	DILI
CENTRAL SECURITY LIFE INS CO			(972)699-2770	74,884,547	68,763,988	6,120,560	36,280	DI LI

CO = COMPANY CORP = CORPORATION INS = INSURANCE RRG = RISK RETENTION GROUP
CI = CASUALTY CP = CAPTIVE INSURER CW = CASUALTY WITH WORKERS' COMPENSATION DI = DISABILITY DS = DENTAL SERVICE
HC = HEALTH CARE SERVICES ORGANIZATION HS = HOSPITAL SERVICE LC = LIFE CARE PROVIDER LP = LIFE CARE PROVICER PROVISIONAL PERMIT
LI = LIFE LR = LIFE AND DISABILITY REINSURANCE MG = MORTGAGE GUARANTY MR = MECHANICAL REIMBURSEMENT REINSURANCE MS = MEDICAL SERVICE
RG = DOMESTIC RISK RETENTION GROUP
SU = SURETY TI = TITLE UR = UNAFFILIATED CREDIT LIFE AND DISABILITY REINSURANCE VA = VARIABLE ANNUITY
VE = VEHICLE VL = VARIABLE LIFE

Financial information is as of 12/31/2004 unless alternative fiscal year end is indicated.
† Fiscal year financial information due August 1 or November 1, 2005 pursuant to A.R.S. § 20-1083.
‡ Financial information was not required during this period or is not available due to regulatory action or notification of merger or withdrawal.

^{*} DBA (Doing Business As)
** Life Care Facility

NAME	DOMICILE	NAIC #	TELEPHONE	ASSETS	LIABILITIES	CAPITAL & SURPLUS	ARIZONA PREMIUMS	AUTHORIZED LINES
CENTRAL STATES HEALTH & LIFE CO. OF OMAHA	NE	61751	(402)397-1111	338,323,229	272,572,586	65,750,646	645,210	DILI
CENTRAL STATES INDEMNITY CO. OF OMAHA	NE	34274	(402)397-1111	246,835,998	63,694,266	183,141,732	2,748,411	CI DI MT PI VE
CENTRAL UNITED LIFE INS CO	TX	61883	(713)529-0045	380,512,699	345,075,751	35,436,948	565,656	DILI
CENTRE INS CO	DE	34649	(212)859-2600	674,260,255	552,715,084	121,545,171	1,513,561	CW DI MT PI SU VE
CENTRE LIFE INS CO	MA	80896	(212)859-2600	1,696,084,564	1,625,993,225	70,091,332	1,557,867	DI
CENTRIS INS CO	IN	36781	Name change	d 9/30/04, now kr	own as HCC INS	СО		
CENTURION CASUALTY CO	IA	42765	(515)243-2131	295,228,771	36,942,193	258,286,578	121,449	CI DI MT PI SU VE
CENTURION LIFE INS CO	MO	62383	(515)243-2131	1,051,376,093	197,144,179	854,231,914	919,660	DILI
CENTURION MEDICAL LIABILITY PROTECTIVE RRG, INC.	AZ	11976		2,755,764	251,885	2,503,879	0	RG
CENTURY INDEMNITY CO	PA	20710	(215)640-2324	845,128,880	820,128,880	25,000,000	0	CW DI MT PI SU VE
CENTURY SURETY CO	ОН	36951	(614)895-2000	331,387,683	215,587,481	115,800,202	1,441,914	CI MT PI SU VE
CENTURY-NATIONAL INS CO	CA	26905	(818)760-0880	495,115,962	362,090,257	133,025,705	10,366,374	CI MT PI VE
CHARITABLE SERVICE PROVIDERS RRG	AZ	12167		1,848,359	1,286,379	561,980	896,913	RG
CHARTER NATIONAL LIFE INS CO	IL	61808	(847)402-5000	288,283,390	279,679,275	8,604,115	21,717	DI LI VA VL
CHARTER OAK FIRE INS CO	СТ	25615	(860)277-0111	796,643,431	602,224,229	194,419,202	15,082,888	CW MT PI SU VE
CHASE INS LIFE AND ANNUITY CO	IL	63207	(847)930-8274	5,370,134,221	4,970,384,546	399,749,675	14,563,989	DI LI VA
CHASE INS LIFE CO	IL	70661	(847)930-8274	356,850,209	260,271,002	96,579,207	3,362,921	DILI
CHASE LIFE & ANNUITY CO	DE	67164	(302)634-1469	384,564,664	280,340,288	104,224,376	3,060	DILI
CHEROB LIFE INS CO	AZ		(847)572-6864	Fin	ancial Informatio	n Not Available	†	UR
CHEROKEE INS CO	MI	10642	(800)201-0450	138,594,796	85,464,696	53,130,100	0	CW DI SU VE
CHESAPEAKE LIFE INS CO, THE	OK	61832	(405)848-0179	90,201,233	64,275,004	25,926,229	413,049	DILI
CHEVOLD INS CO, INC.	AZ		(602)254-5866	Fin	ancial Informatio	n Not Available	†	UR
CHICAGO INS CO	IL	22810	(415)899-2000	284,250,381	175,501,178	108,749,203	2,376,036	CI MT PI SU VE
CHICAGO TITLE INS CO	МО	50229	(312)223-2581	1,351,062,584	858,857,299	492,205,285	47,415,268	TI
CHRISTIAN FIDELITY LIFE INS CO	TX	61859	(602)263-6666	79,602,507	58,621,479	20,981,028	90,925	DILI
CHUBB INDEMNITY INS CO	NY	12777	(908)903-2000	171,857,069	134,212,104	37,644,965	78,173	CW MT PI SU VE
CHUBB NATIONAL INS CO	IN	10052	(908)903-2000	143,142,435	105,610,814	37,531,621	0	CW MT PI VE
CHURCH INS CO	NY	10669	(212)592-1800	65,553,071	45,806,581	19,746,490	15,314	CI MT PI SU VE
CHURCH LIFE INS CORP	NY	61875	(212)592-1800	200,608,765	171,307,778	29,300,988	337,692	DILI
CHURCH MUTUAL INS CO	WI	18767	(715)536-5577	836,237,877	604,883,947	231,353,930	5,567,661	CW DI MT PI SU VE
CIERA INVESTMENT LIFE INS CO	AZ	85880	(602)957-4647	1,405,375	541,959	863,416	0	LR
CIGNA DENTAL HEALTH PLAN OF ARIZONA, INC.	AZ	47013	(954)423-5800	2,796,183	1,304,677	1,491,506	15,353,185	PD
CIGNA HEALTHCARE OF ARIZONA, INC.	AZ	95125	(602)371-2933	183,273,387	100,637,510	82,635,877	740,109,888	HC
CIGNA LIFE INS CO	СТ	93629	Name change	d 4/20/04, now kr	nown as PRUDEN	TIAL RETIREME	ENT INS AND A	INNUITY CO
CIM INS CORP	MI	22004	(248)263-6900	36,465,101	21,451,817	15,013,284	26,241	CI VE
CINCINNATI CASUALTY CO, THE	ОН	28665	(513)870-2000	323,531,980	64,208,704	259,323,276	49,550	CW DI MT PI SU VE
CINCINNATI EQUITABLE INS CO	ОН	16721	(513)621-1826	31,712,753	12,142,663	19,570,090	0	CI PI VE
CINCINNATI INDEMNITY CO	ОН	23280	(513)870-2000	71,598,858	11,428,546	60,170,312	1,555,799	CW MT PI SU VE
CINCINNATI INS CO	ОН	10677	(513)870-2000	9,820,123,386	5,628,964,438	4,191,158,947	21,833,497	CW DI MT PI SU VE
CINCINNATI LIFE INS CO	ОН	76236	(513)870-2000	2,155,577,464	1,716,907,589	438,669,875	592,964	DILI

CO = COMPANY CORP = CORPORATION INS = INSURANCE RRG = RISK RETENTION GROUP
CI = CASUALTY CP = CAPTIVE INSURER CW = CASUALTY WITH WORKERS' COMPENSATION DI = DISABILITY DS = DENTAL SERVICE
HC = HEALTH CARE SERVICES ORGANIZATION HS = HOSPITAL SERVICE LC = LIFE CARE PROVIDER LP = LIFE CARE PROVICER PROVISIONAL PERMIT
LI = LIFE LR = LIFE AND DISABILITY REINSURANCE MG = MORTGAGE GUARANTY MR = MECHANICAL REIMBURSEMENT REINSURANCE MS = MEDICAL SERVICE
RG = DOMESTIC RISK RETENTION GROUP
SU = SURETY TI = TITLE UR = UNAFFILIATED CREDIT LIFE AND DISABILITY REINSURANCE VA = VARIABLE ANNUITY
VE = VEHICLE VL = VARIABLE LIFE

Financial information is as of 12/31/2004 unless alternative fiscal year end is indicated.
† Fiscal year financial information due August 1 or November 1, 2005 pursuant to A.R.S. § 20-1083.
‡ Financial information was not required during this period or is not available due to regulatory action or notification of merger or withdrawal.

^{*} DBA (Doing Business As)
** Life Care Facility

NAME	DOMICILE	NAIC #	TELEPHONE	ASSETS	LIABILITIES	CAPITAL & SURPLUS	ARIZONA PREMIUMS	AUTHORIZED LINES
CITADEL LIFE AND HEALTH INS CO	AZ	71897	(602)254-5866	4,270,742	1,202,263	3,068,479	0	LR
CITATION INS CO	CA	42242	(619)456-6022	43,075,468	23,782,332	19,293,136	0	CW MT PI SU VE
CITCO LIFE INS CO	AZ		(931)484-8411	Fin	ancial Informatio	n Not Available	†	UR
CITICORP LIFE INS CO	AZ	80322	(860)308-1000	1,076,687,776	213,446,420	863,241,356	164,438	DI LI VA VL
CITIZEN'S ACCIDENT & HEALTH INS CO	AZ	85960	(800)950-6060	6,567,586	2,156,736	4,410,850	0	LR
CITIZENS NATIONAL LIFE INS CO	TX	82082	(512)837-7100	14,454,325	9,111,728	5,342,598	163,237	DI LI
CITIZENS REINSURANCE CO	AZ		(423)265-1671	Fin	ancial Informatio	n Not Available	†	UR
CITIZENS USA LIFE INS CO	IL	61670	(512)837-7100	6,228,139	1,224,693	5,003,446	516	DI LI
CITY HOLDINGS REINSURANCE LIFE CO	AZ	73555	(813)632-4559	106,544,098	41,631,183	64,912,915	0	LR
CIVIL SERVICE EMPLOYEES INS CO	CA	10693	(925)817-6300	141,033,606	90,614,576	50,419,030	4,020,684	CI DI MT PI VE
CLAIM PROFESSIONALS LIABILITY INS CO (A RRG)	VT	12172	(802)229-5042	1,185,235	138,000	1,047,235	0	CI
CLARENDON NATIONAL INS CO	NJ	20532	(212)805-9700	2,022,935,923	1,458,369,681	564,566,243	4,144,228	CW DI MT PI SU VE
CLASSIC RESIDENCE, SENIOR LIVING BY HYATT & PLAZA CO.	'S ** AZ	95398	(312)803-8481	70,186,298	86,265,171	(16,078,873)	0	LC
CLEARWATER INS CO	DE	25070	(203)977-8024	1,102,497,699	519,090,511	583,407,188	0	CI DI MT PI SU VE
CLINIC MUTUAL INS CO RRG	TN	43770	(808)521-0730	6,605,592	230,708	6,374,884	0	CI
CM ASSURANCE CO	СТ	76830	(413)788-8411	9,660,381	17,962	9,642,419	0	DILI
CMG MORTGAGE ASSURANCE CO	WI	29114	(608)238-5851	8,855,265	546,744	8,308,521	0	MG
CMG MORTGAGE INS CO	WI	40266	(800)937-2644	265,610,765	161,779,173	103,831,593	780,417	MG
CNA CASUALTY OF CALIFORNIA	CA	20435	(312)822-5000	26,695,477	2,990	26,692,487	1,723	CW DI MT PI SU VE
CNP INS CO	AZ	27938	(480)948-4005	1,858,897	75,509	1,783,388	0	CIPI
COAST LIFE INS CO	AZ		(602)258-2422	Fin	ancial Informatio	n Not Available	†	UR
COAST NATIONAL INS CO	CA	25089	(954)316-5200	565,989,000	316,555,861	249,433,139	6,736,451	CI PI VE
COFACE NORTH AMERICA INS CO	MA	31887	(609)469-0400	19,694,369	7,845,886	11,848,483	0	CI SU
COLOGNE REINSURANCE CO OF AMERICA	СТ	33197	(203)328-5000	73,639,530	36,799,062	36,840,468	0	CW MT PI SU VE
COLONIAL AMERICAN CASUALTY AND SURETY CO	MD	34347	(847)605-6000	25,948,203	4,930,830	21,017,373	1,115	CI MT PI SU VE
COLONIAL LIFE & ACCIDENT INS CO	SC	62049	(803)798-7000	1,504,904,207	1,209,994,321	294,909,886	14,568,758	DI LI
COLONIAL LIFE INS CO OF TEXAS	TX	88153	(817)390-2239	15,304,100	3,454,746	11,849,354	4,415	DI LI
COLONIAL PENN LIFE INS CO	PA	62065	(215)928-8000	774,680,564	738,173,826	36,506,738	2,264,658	DI LI
COLONIAL SURETY CO	PA	10758	(201)573-8788	12,808,512	7,052,659	5,755,853	52,914	CI SU
COLORADO BANKERS LIFE INS CO	СО	84786	(303)220-8500	114,933,707	100,892,420	14,041,287	428,548	DILI
COLORADO CASUALTY INS CO	CO	41785	(720)873-9200	22,392,708	9,433,975	12,958,733	21,863,330	CI MT PI SU VE
COLORADO FIRSTBANK LIFE INS CO	AZ		(602)254-5866	Fin	ancial Informatio	n Not Available	t	UR
COLUMBIA INS CO	NE	27812	(402)536-3000	10,281,798,206	2,830,517,007	7,451,281,199	1,162	CI DI MT PI VE
COLUMBIA MUTUAL INS CO	МО	40371	(573)474-6193	255,956,933	130,406,898	125,550,035	0	CI MT PI SU VE
COLUMBIA NATIONAL RRG, INC.	VT	10803	(802)864-5599	2,970,350	1,114,719	1,855,631	25,320	CI
COLUMBIA UNIVERSAL LIFE INS CO	TX	77720	(847)402-5000	26,345,807	14,847,076	11,498,731	108,080	DILI
COLUMBIAN LIFE INS CO	IL	76023	(607)724-2472	231,251,664	206,920,340	24,331,324	37,315	DILI
COLUMBIAN MUTUAL LIFE INS CO	NY	62103	(607)724-2472	318,261,884	278,998,756	39,263,129	96,161	DILI
COLUMBIAN NATIONAL TITLE INS CO	KS	51373	(785)232-4365	9,334,688	5,300,643	4,034,045	0	TI
COLUMBUS LIFE INS CO	ОН	99937	(513)361-6700	2,326,784,630	2,065,124,647	261,659,983	16,535,433	DI LI VL

CO = COMPANY CORP = CORPORATION INS = INSURANCE RRG = RISK RETENTION GROUP
CI = CASUALTY CP = CAPTIVE INSURER CW = CASUALTY WITH WORKERS' COMPENSATION DI = DISABILITY DS = DENTAL SERVICE
HC = HEALTH CARE SERVICES ORGANIZATION HS = HOSPITAL SERVICE LC = LIFE CARE PROVIDER LP = LIFE CARE PROVICER PROVISIONAL PERMIT
LI = LIFE LR = LIFE AND DISABILITY REINSURANCE MG = MORTGAGE GUARANTY MR = MECHANICAL REIMBURSEMENT REINSURANCE MS = MEDICAL SERVICE
RG = DOMESTIC RISK RETENTION GROUP
SU = SURETY TI = TITLE UR = UNAFFILIATED CREDIT LIFE AND DISABILITY REINSURANCE VA = VARIABLE ANNUITY
VE = VEHICLE VL = VARIABLE LIFE

Financial information is as of 12/31/2004 unless alternative fiscal year end is indicated.
† Fiscal year financial information due August 1 or November 1, 2005 pursuant to A.R.S. § 20-1083.
‡ Financial information was not required during this period or is not available due to regulatory action or notification of merger or withdrawal.

^{*} DBA (Doing Business As)
** Life Care Facility

NAME	DOMICILE	NAIC #	TELEPHONE	ASSETS	LIABILITIES	CAPITAL & SURPLUS	ARIZONA PREMIUMS	AUTHORIZED LINES
COMBINED INS CO OF AMERICA	IL	62146	(847)953-2025	2,667,827,015	1,828,407,221	839,419,795	3,533,330	DI LI
COMBINED UNDERWRITERS LIFE INS CO	TX	82082	Name change	ed 5/13/04, now kr	nown as CITIZENS	S NATIONAL LIP	E INS CO	
COMMERCE AND INDUSTRY INS CO	NY	19410	(212)770-7000	5,687,685,313	4,144,477,522	1,543,207,791	13,760,406	CW MT PI SU VE
COMMERCE TITLE INS CO	CA	50026	(214)758-7000	16,848,772	7,453,625	9,395,147	1,354,036	TI
COMMERCE WEST INS CO	CA	13161	(925)734-1700	117,692,846	74,799,318	42,893,528	0	CI PI VE
COMMERCIAL CASUALTY INS CO	CA	32280	(212)312-2500	274,082,460	216,790,519	57,291,941	0	CW
COMMERCIAL GUARANTY CASUALTY INS CO	IN	21296	(860)277-0111	172,477,581	56,186,140	116,291,442	(16,431)	CI DI MT PI SU VE
COMMERCIAL INS CO OF NEWARK, NEW JERSEY	NJ	20818	(312)822-5000	50,327,566	2,050,925	48,276,641	37	CW DI MT PI SU VE
COMMERCIAL LOAN INS CORP	WI	18732	(925)658-7878	9,931,604	782,864	9,148,740	0	MG
COMMERCIAL TRAVELERS MUTUAL INS CO	NY	81426	(315)797-5200	35,161,938	24,637,907	10,524,028	46,448	DI
COMMONWEALTH INS CO OF AMERICA	WA	10220	(206)382-6670	44,270,813	23,439,191	20,831,622	327,721	CI MT PI VE
COMMONWEALTH LAND TITLE INS CO	PA	50083	(804)267-8000	656,914,457	491,286,211	165,628,246	21,993,979	TI
COMMONWEALTH TRUST CREDIT LIFE INS CO	AZ		(602)200-6900	Fir	nancial Informatio	n Not Available	†	UR
COMMUNITY BANKS LIFE INS CO	AZ		(602)254-5866	Fir	nancial Informatio	n Not Available	†	UR
COMMUNITY BLOOD CENTERS' EXCHANGE RRG	IN	13893	(913)529-3213	12,826,775	7,851,648	4,975,127	0	CI
COMPANION LIFE INS CO	SC	77828	(803)735-1251	88,379,566	37,334,002	51,045,564	9,277,542	DILI
COMPASS INS CO	NY	21989	(513)425-4312	13,984,592	3,336,806	10,647,786	0	SUSPENDED
COMPBENEFITS INS CO	TX	60984	(770)998-8936	31,056,684	10,421,927	20,634,757	2,250	DILI
COMPUTER INS CO	RI	34711	(401)431-2920	25,462,955	3,292,162	22,170,793	58,466	MT
CONCORD LIFE INS CO	AZ	73482	(317)574-1390	11,570,045	3,145,771	8,424,274	0	DILI
CONESTOGA CASUALTY INS CO	AZ	37133	(415)380-8488	23,728,110	795,032	22,933,078	0	CW DI MT PI SU VE
CONGRESS LIFE INS CO	AZ	73504	(414)977-3454	6,152,180	92,626	6,059,554	0	DILI
CONNECTICUT GENERAL LIFE INS CO	СТ	62308	(215)761-6853	50,665,306,025	48,234,619,810	2,430,686,215	175,854,040	DI LI VA VL
CONNECTICUT LIFE INS AND ANNUITY CORP	AZ	74454	(480)607-1602	311,698	34,367	277,331	0	LR
CONNIE LEE INS CO	WI	24961	(212)668-0340	217,794,520	110,805,725	106,988,795	0	SU
CONSECO ANNUITY ASSURANCE CO	IL	60682	Name change	ed 3/1/04, now kno	own as CONSECC	O INS CO		
CONSECO HEALTH INS CO	AZ	78174	(317)817-4300	1,980,546,226	1,869,617,114	110,929,112	3,417,882	DI LI
CONSECO INS CO	IL	60682	(317)817-4000	4,899,708,339	4,547,694,019	352,014,320	1,104,647	DI LI
CONSECO LIFE INS CO	IN	65900	(317)817-6100	3,951,266,862	3,732,223,711	219,043,150	6,660,672	DI LI
CONSECO SENIOR HEALTH INS CO	PA	76325	(317)817-6100	3,001,956,606	2,875,630,808	126,325,798	8,379,711	DI LI
CONSOLIDATED AMERICAN INS CO	SC	24945	(803)748-2000	3,669,339	216,193	3,453,146	0	SUPERVISION
CONSTITUTION INS CO	NY	32190	(212)821-0489	50,514,030	14,338,258	36,175,772	(61,687)	CW DI MT PI SU VE
CONSTITUTION LIFE INS CO	TX	62359	(407)628-1776	85,516,848	74,688,060	10,828,788	93,079	DI LI
CONSUMER SPECIALTIES INS. CO., RRG	VT	10075	(802)229-5042	6,554,723	2,621,127	3,933,596	(553)	CI
CONSUMERS LIFE INS CO	ОН	62375	(216)687-7000	10,148,836	888,921	9,259,915	0	DI LI
CONTINENTAL AMERICAN INS CO	SC	71730	(803)256-6265	62,537,226	46,647,098	15,890,128	260,719	DILI
CONTINENTAL ASSURANCE CO	IL	62413	(312)822-5000	6,037,735,773	4,861,036,085	1,176,699,688	3,047,088	DILI
CONTINENTAL CASUALTY CO	IL	20443	(312)822-5000	34,211,782,318	27,396,491,631	6,815,290,687	66,109,767	CW DI MT PI SU VE
CONTINENTAL GENERAL INS CO	NE	71404	(402)397-3200	444,667,179	375,701,120	68,966,059	5,041,073	DILI

CO = COMPANY CORP = CORPORATION INS = INSURANCE RRG = RISK RETENTION GROUP
CI = CASUALTY CP = CAPTIVE INSURER CW = CASUALTY WITH WORKERS' COMPENSATION DI = DISABILITY DS = DENTAL SERVICE
HC = HEALTH CARE SERVICES ORGANIZATION HS = HOSPITAL SERVICE LC = LIFE CARE PROVIDER LP = LIFE CARE PROVICER PROVISIONAL PERMIT
LI = LIFE LR = LIFE AND DISABILITY REINSURANCE MG = MORTGAGE GUARANTY MR = MECHANICAL REIMBURSEMENT REINSURANCE MS = MEDICAL SERVICE
RG = DOMESTIC RISK RETENTION GROUP
SU = SURETY TI = TITLE UR = UNAFFILIATED CREDIT LIFE AND DISABILITY REINSURANCE VA = VARIABLE ANNUITY
VE = VEHICLE VL = VARIABLE LIFE

Financial information is as of 12/31/2004 unless alternative fiscal year end is indicated.
† Fiscal year financial information due August 1 or November 1, 2005 pursuant to A.R.S. § 20-1083.
‡ Financial information was not required during this period or is not available due to regulatory action or notification of merger or withdrawal.

^{*} DBA (Doing Business As)
** Life Care Facility

NAME	DOMICILE	NAIC #	TELEPHONE	ASSETS	LIABILITIES	CAPITAL & SURPLUS	ARIZONA PREMIUMS	AUTHORIZED LINES
CONTINENTAL INS CO, THE	SC	35289	(312)822-5000	3,896,598,743	2,210,830,778	1,685,767,964	1,261,529	CW DI MT PI SU VE
CONTINENTAL LIFE INS CO OF BRENTWOOD, TN	TN	68500	(615)377-1300	113,166,490	76,555,093	36,611,397	1,040,018	DILI
CONTINENTAL NATIONAL INDEMNITY CO	ОН	28258	(513)247-5900	18,120,911	1,465,612	16,655,299	0	CI MT PI SU VE
CONTINENTAL REINSURANCE CORP	CA	20923	(312)822-4314	100,203,643	3,008,072	97,195,571	0	CI DI MT PI SU VE
CONTINENTAL WESTERN INS CO	IA	10804	(515)278-3000	240,399,760	168,477,213	71,922,547	250,092	CW MT PI SU VE
CONTINUING CARE RRG, INC.	SC	11798	(703)812-8425	4,136,666	2,812,181	1,324,485	59,191	CI
CONTRACTORS BONDING AND INS CO	WA	37206	(206)622-7053	142,763,807	104,652,779	38,111,028	14,712,429	CI MT PI SU VE
CONTRACTORS INS CO. OF NORTH AMERICA, INC., A RRG	Н	11603	(303)388-5688	9,025,924	8,211,698	814,226	4,134,798	CI
CONTRACTOR'S LIABILITY INS CO, A RRG	NV	11794	(800)421-7922	4,667,074	2,551,205	2,115,869	0	CIVE
CONVERIUM INS (NORTH AMERICA) INC.	NJ	22730	(212)898-5241	85,085,064	25,749,939	59,335,125	2,282,956	CW DI MT PI SU VE
COPIC INS CO	CO	11860	(720)858-6000	333,694,442	223,655,798	110,038,644	0	CI
COREGIS INS CO	IN	21318	(800)241-3470	530,820,576	330,580,094	200,240,482	64,464	CW DI MT PI SU VE
CORPORATE HEALTH INS CO	PA	72052	(215)775-4800	98,055,972	33,707,203	64,348,769	4,825,209	DILI
COUNTRY CASUALTY INS CO	IL	20982	(309)557-3000	71,476,713	16,436,477	55,040,236	2,628,066	CW MT PI SU VE
COUNTRY INVESTORS LIFE ASSURANCE CO	IL	94218	(309)821-3000	146,437,928	12,944,698	133,493,230	2,049,301	DI LI VA VL
COUNTRY LIFE INS CO	IL	62553	(309)557-3000	6,181,121,533	5,246,765,113	934,356,420	7,323,510	DILI
COUNTRY MUTUAL INS CO	IL	20990	(309)557-3000	2,756,295,257	1,557,080,215	1,199,215,042	45,808,314	CW MT PI SU VE
COUNTRY PREFERRED INS CO	IL	21008	(309)821-3000	55,727,431	41,288,608	14,438,823	22,708,216	CW MT PI SU VE
COUNTY REINSURANCE CO	AZ		(602)254-5866	Fin	ancial Informatio	n Not Available	t	UR
COURTESY INS CO	FL	26492	(954)429-2400	253,534,634	174,808,810	78,725,823	212,361	CI MT SU
COVENTRY HEALTH AND LIFE INS CO	DE	81973	(800)843-7421	125,863,686	69,515,352	56,348,324	0	DILI
CPA INS CO	MI	30082	(248)738-8812	7,723,246	1,248,349	6,474,897	92,798	CI DI
CPA MUTUAL INS. CO. OF AMERICA RRG	VT	10164	(802)658-9466	20,538,527	13,332,750	7,205,777	122,890	CI
CPIC LIFE INS CO	CA	61557	(415)229-5703	166,141,667	46,559,473	119,582,194	0	DILI
CREDIT INS CO OF AMERICA	AZ		(602)254-5866	Fin	ancial Informatio	n Not Available	t	UR
CRESTBROOK INS CO	ОН	18961	(614)249-7111	137,364,747	2,245,937	135,118,810	0	CI MT PI SU VE
CROATIAN FRATERNAL UNION OF AMERICA	PA	56634	(412)351-3909	265,054,096	254,903,263	10,150,833	35,224	DI LI
CROWN LIFE INS CO	CANADA	80675	(306)751-6000	385,239,638	339,326,574	45,913,064	481,393	DILI
CRUM & FORSTER INDEMNITY CO	DE	31348	(973)490-6600	33,963,451	24,092,210	9,871,241	88,588	CW MT PI SU VE
CRUM & FORSTER SPECIALTY INS CO	AZ	44520	(973)490-6600	62,199,961	39,880,884	22,319,077	31,737	CW DI MT PI SU VE
CRUSADER INS CO	CA	14010	(818)591-9800	135,796,122	106,359,779	29,436,343	(136)	CI DI MT PI SU VE
CSE SAFEGUARD INS CO	CA	18953	(925)817-6300	62,851,903	39,604,764	23,247,138	3,944,469	CI MT PI SU VE
CSI LIFE INS CO	NE	82880	(402)397-1111	25,533,743	13,035,205	12,498,538	0	DILI
CUMIS INS SOCIETY, INC.	WI	10847	(608)238-5851	973,171,812	570,386,121	402,785,691	6,016,391	CI DI MT PI SU VE
CUNA MUTUAL INS SOCIETY	WI	62626	(608)238-5851	3,124,014,741	2,399,354,605	724,660,136	25,598,761	DI LI
CUNA MUTUAL LIFE INS CO	IA	65749	(319)352-4090	7,551,504,780	7,264,232,541	287,272,239	16,937,901	DI LI VA VL
DAIMLERCHRYSLER INS CO	MI	10499	(800)782-9164	395,232,790	192,756,413	202,476,377	995,593	CW MT PI SU VE
DAIRYLAND INS CO	WI	21164	(715)346-6000	1,042,665,365	711,510,995	331,154,371	18,644,345	CI SU VE
DALLAS AUTOMOTIVE LIFE INS, INC.	AZ	98965	(602)439-4322	1,308,975	198,300	1,110,675	0	LR
DALLAS MECHANICAL INS CO	AZ	34045	(602)439-4322	1,518,866	102,304	1,416,562	0	MR

CO = COMPANY CORP = CORPORATION INS = INSURANCE RRG = RISK RETENTION GROUP
CI = CASUALTY CP = CAPTIVE INSURER CW = CASUALTY WITH WORKERS' COMPENSATION DI = DISABILITY DS = DENTAL SERVICE
HC = HEALTH CARE SERVICES ORGANIZATION HS = HOSPITAL SERVICE LC = LIFE CARE PROVIDER LP = LIFE CARE PROVICER PROVISIONAL PERMIT
LI = LIFE LR = LIFE AND DISABILITY REINSURANCE MG = MORTGAGE GUARANTY MR = MECHANICAL REIMBURSEMENT REINSURANCE MS = MEDICAL SERVICE
RG = DOMESTIC RISK RETENTION GROUP
SU = SURETY TI = TITLE UR = UNAFFILIATED CREDIT LIFE AND DISABILITY REINSURANCE VA = VARIABLE ANNUITY
VE = VEHICLE VL = VARIABLE LIFE

Financial information is as of 12/31/2004 unless alternative fiscal year end is indicated.
† Fiscal year financial information due August 1 or November 1, 2005 pursuant to A.R.S. § 20-1083.
‡ Financial information was not required during this period or is not available due to regulatory action or notification of merger or withdrawal.

^{*} DBA (Doing Business As)
** Life Care Facility

NAME	DOMICILE	NAIC #	TELEPHONE	ASSETS	LIABILITIES	CAPITAL & SURPLUS	ARIZONA PREMIUMS	AUTHORIZED LINES
DALOS LIFE INS CO	AZ		(847)572-6864	Fin	ancial Information	n Not Available	t	UR
DAR LIFE INS CO, INC.	AZ	99970	(602)200-6900	14,971,116	5,779,668	9,191,451	0	LR
DARWIN NATIONAL ASSURANCE CO	DE	16624	(860)507-1000	47,277,807	16,326,529	30,951,278	44,043	CI PI SU
DEALERS ASSURANCE CO	ОН	16705	(800)282-8913	30,965,750	17,130,508	13,835,242	486,548	CI
DEERBROOK INS CO	IL	37907	(847)402-3508	32,207,763	222,329	31,985,434	4,589,196	VE
DEERFIELD INS CO	IL	37184	(847)572-6000	119,044,825	76,775,008	42,269,817	52,808	CI MT PI SU
DEGREE OF HONOR PROTECTIVE ASSOCIATION	MN	57088	(800)947-5812	166,595,305	161,608,759	4,986,546	193,146	DI LI
DELAWARE AMERICAN LIFE INS CO	DE	62634	(302)594-2000	97,006,132	57,818,252	39,187,880	28,624	DI LI
DELTA DENTAL INS CO	DE	81396	(415)972-8358	76,386,640	41,415,123	34,971,517	0	DI
DELTA DENTAL PLAN OF ARIZONA, INC.	AZ	53597	(602)938-3131	25,910,181	8,797,636	17,112,445	67,104,472	DS OS
DENNIS LIFE INS CO	AZ		(602)230-1051	Fin	ancial Information	n Not Available	t	UR
DENTEGRA INS CO	DE	73474	(415)972-8353	10,020,897	1,315,471	8,705,424	8,513	DILI
DENTISTS BENEFITS INS CO	OR	18813	(503)227-5071	14,150,036	4,703,545	9,446,491	153,867	CI PI
DENTISTS INS CO, THE	CA	40975	(916)443-4501	203,086,000	86,756,924	116,329,076	141,216	CI MT PI SU
DEPOSITORS INS CO	IA	42587	(515)508-4211	43,198,020	674,421	42,523,601	1,419,929	CI MT PI VE
DESERT CROWN INS CO	AZ	38407	(602)957-4647	414,389	427,692	(13,303)	0	SUSPENDED
DEVELOPERS SURETY AND INDEMNITY CO	IA	12718	(714)263-3300	84,575,749	47,871,651	36,704,098	831,069	CI SU
DIAMOND STATE INS CO	IN	42048	(610)664-1500	151,802,354	45,959,206	105,843,148	1,160,199	CI DI MT PI SU VE
DIRECT GENERAL LIFE INS CO	SC	97705	(615)399-4700	6,547,804	604,849	5,942,955	0	DI LI
DIRECT LIFE INS CO	GA	71919	(615)399-4700	24,485,494	10,086,655	14,398,839	0	DI LI
DISCOVER PROPERTY & CASUALTY INS CO	IL	36463	(651)310-7911	101,870,133	71,423,498	30,446,635	9,826,288	CW DI MT PI SU VE
DISTINGUISHED PROGRAMS REAL ESTATE RRG	SC	11200	(843)723-0418	705,094	176,648	528,446	0	CI
DIXIE NATIONAL LIFE INS CO	MS	66214	(317)574-6200	35,464,428	32,181,672	3,282,756	1,654	DILI
DOBCO LIFE INS CO	AZ	86851	(313)594-9626	1,175,007	508,575	666,432	0	LR
DOCTORS' CO, AN INTERINSURANCE EXCHANGE, THE	CA	34495	(707)226-0100	1,559,571,942	1,153,989,030	405,582,912	4,461,783	CI DI MT
DOCTORS' LIFE INS CO, THE	CA	92444	(707)226-0100	27,061,274	9,909,971	17,151,304	0	DILI
DORINCO REINSURANCE CO	MI	33499	(517)636-0047	1,671,292,100	1,255,514,660	415,777,440	0	CI MT PI VE
DUO LIFE INS CO	AZ		(847)572-6864	Fin	ancial Information	n Not Available	t	UR
DUPAGE LIFE INS CO	AZ		(847)572-6864	Fin	ancial Information	n Not Available	t	UR
EAGLE INS CO	AZ		(931)484-8411	Fin	ancial Information	n Not Available	t	UR
EAGLE WEST INS CO	CA	12890	(408)649-1155	48,784,984	26,461,057	22,323,925	60,653	CI VE
EAST ARKANSAS GEM LIFE INS CO	AZ		(405)848-0179	Fin	ancial Information	n Not Available	t	UR
EASTERN ALLIANCE INS CO	PA	10724	(888)654-7100	85,737,030	60,887,512	24,849,518	0	CI
EASTERN ATLANTIC INS CO	PA	28649	(717)561-4480	43,541,092	20,802,677	22,738,415	0	CI MT PI SU VE
EASTERN STATES REINSURANCE CO	AZ	34010	(201)467-2900	127,934	2,000	125,934	0	MR
EASTGUARD INS CO	PA	14702	(800)673-2465	43,105,814	28,619,361	14,486,453	0	CW DI MT PI SU VE
ECONOMY FIRE & CASUALTY CO	IL	22926	(401)827-2563	372,773,765	10,507,186	362,266,579	0	CI MT PI VE
ECONOMY PREFERRED INS CO	IL	38067	(401)827-2563	9,334,805	2,545	9,332,260	0	CI MT PI VE
ECONOMY PREMIER ASSURANCE CO	IL	40649	(401)827-2563	37,984,628	2,801,312	35,183,317	3,999,573	CI MT PI SU VE
EDUCATORS LIFE INS CO OF AMERICA	AZ	75892	(217)789-2500	154,267	0	154,267	0	LR

CO = COMPANY CORP = CORPORATION INS = INSURANCE RRG = RISK RETENTION GROUP
CI = CASUALTY CP = CAPTIVE INSURER CW = CASUALTY WITH WORKERS' COMPENSATION DI = DISABILITY DS = DENTAL SERVICE
HC = HEALTH CARE SERVICES ORGANIZATION HS = HOSPITAL SERVICE LC = LIFE CARE PROVIDER LP = LIFE CARE PROVICER PROVISIONAL PERMIT
LI = LIFE LR = LIFE AND DISABILITY REINSURANCE MG = MORTGAGE GUARANTY MR = MECHANICAL REIMBURSEMENT REINSURANCE MS = MEDICAL SERVICE
RG = DOMESTIC RISK RETENTION GROUP
SU = SURETY TI = TITLE UR = UNAFFILIATED CREDIT LIFE AND DISABILITY REINSURANCE VA = VARIABLE ANNUITY
VE = VEHICLE VL = VARIABLE LIFE

Financial information is as of 12/31/2004 unless alternative fiscal year end is indicated.
† Fiscal year financial information due August 1 or November 1, 2005 pursuant to A.R.S. § 20-1083.
‡ Financial information was not required during this period or is not available due to regulatory action or notification of merger or withdrawal.

^{*} DBA (Doing Business As)
** Life Care Facility

AZ AZ AZ MA	78905 11816	(717)391-5703 (414)454-6818	83,340,384 23,456,141 1,778,217	26,880,947 9,961,355	56,459,437 13,494,786	77,655 0	DI LI
AZ AZ MA	11816			9,961,355	13,494,786	0	
AZ MA			1 770 017			U	LR
MA	79782		1,778,217	626,984	1,151,233	0	RG
		(703)907-5500	1,863,254	588,255	1,274,999	0	LR
IA	21261	(978)524-5556	1,144,329,169	869,377,009	274,952,162	3,088,434	CW DI MT PI SU VE
	62928	(515)645-4000	652,214,580	578,859,906	73,354,674	1,797,900	DILI
IA	25186	(515)280-2511	104,345,424	63,502,763	40,842,661	0	CW MT PI VE
IA	21407	(515)280-2511	222,822,351	163,821,911	59,000,440	1,011,117	CW DI MT PI SU VE
NV	12003	(800)421-7922	3,423,992	1,892,411	1,531,581	0	CI
NV	11714	(530)889-2800	10,052,827	6,927,002	3,125,825	0	CI
NE	21326	(847)605-6120	672,213,861	546,433,362	125,780,499	10,543,216	CI DI MT PI SU VE
TN	94285	(205)879-9230	219,131,852	151,071,767	68,060,086	5,173,178	DILI
IL	84174	(847)295-6000	288,449,187	273,846,600	14,602,587	481,404	DILI
AZ	53090	(520)696-4343	4,108,975	1,280,814	2,828,160	15,487,540	PD
MA	20648	(617)725-6000	109,468,117	54,757,293	54,710,824	125,414	CW DI MT PI SU VE
WI	21458	(617)357-9500	4,401,945,789	3,438,314,123	963,631,666	7,251,268	CW DI MT PI SU VE
IA	21415	(515)280-2511	1,837,475,749	1,260,472,221	577,003,528	39,962,120	CW DI MT PI SU VE
KS	68276	(913)676-5950	6,043,342,396	5,783,408,661	259,933,735	0	DI LI
МО	39845	(913)676-5200	16,759,214,095	11,246,093,404	5,513,120,691	1,372,232	CW DI MT PI SU VE
IL	15130	(847)402-5000	22,578,133	4,218,241	18,359,893	12,778,175	CI MT PI VE
IL	10071	(312)822-5000	88,135,431	9,833,205	78,302,226	55,498,283	CI MT PI VE
IL	10072	(312)822-5000	15,784,768	1,608,771	14,175,996	1,556,507	CI MT PI VE
AZ			Fi	nancial Information	on Not Available	,	СР
TX	89087	(972)751-5544	33,580,006	20,464,296	13,115,710	85,345	DILI
WI	64149	(608)223-2100	36,525,051	15,893,728	20,631,323	0	DI LI
AZ	87220	(602)254-5866	36,640,873	9,743,566	26,897,307	0	LR
UT	62952	(801)579-3400	156,297,779	123,435,706	32,862,073	7,097,588	DILI
NY	62944	Name change	ed 9/7/04, now kno	wn as AXA EQUI	TABLE LIFE INS	CO	
СО	62880	Name change	ed 9/7/04, now kno	wn as AXA LIFE A	AND ANNUITY (co	
IA	62510	(515)225-5400	2,849,313,558	2,683,542,988	165,770,570	26,428,744	DI LI VA VL
MO	90670	Name change	ed 2/19/04, now kr	own as SCOTTIS	H RE LIFE COR	PP .	
AZ		(847)572-6864	Fin	ancial Information	n Not Available	†	UR
OK	25712	(617)725-6000	102,706,212	67,958,644	34,747,568	5,792,539	CI PI VE
CA	30210	(415)875-4500	29,854,475	15,929,437	13,925,038	0	CIVE
AZ	10120	(908)604-3000	764,412,799	648,641,083	115,771,716	13,728,127	CW DI MT PI SU VE
DE	26921	(908)604-3000	8,572,712,312	6,479,560,217	2,093,152,095	0	CW DI MT PI SU VE
AZ		(480)607-1602	Fin	ancial Information	n Not Available	t	UR
ОН	12750	(614)895-2000	48,013,623	17,961,185	30,052,438	7,348,888	CI MT PI SU
VT	38466	(802)862-4400	10,122,081	6,831,797	3,290,285	66,276	CIVE
NY	61913	(516)931-6400	Fin	ancial Information	n Not Available	‡	REHABILITATION
	NV NV NE TN IL AZ MA WI IA KS MO IL IL IL AZ TX WI AZ OK AZ OK AZ OK AZ OH NY NY	IA 21407 NV 12003 NV 11714 NE 21326 TN 94285 IL 84174 AZ 53090 MA 20648 WI 21458 IA 21415 KS 68276 MO 39845 IL 15130 IL 10071 IL 10072 AZ TX 89087 WI 64149 AZ 87220 UT 62952 NY 62944 CO 62880 IA 62510 MO 90670 AZ OK 25712 CA 30210 AZ 10120 DE 26921 AZ OH 12750 VT 38466 NY 61913	IA 21407 (515)280-2511 NV 12003 (800)421-7922 NV 11714 (530)889-2800 NE 21326 (847)605-6120 TN 94285 (205)879-9230 IL 84174 (847)295-6000 AZ 53090 (520)696-4343 MA 20648 (617)725-6000 WI 21458 (617)357-9500 IA 21415 (515)280-2511 KS 68276 (913)676-5950 MO 39845 (913)676-5950 MO 39845 (913)676-5200 IL 10071 (312)822-5000 IL 10072 (312)822-5000 AZ TX 89087 (972)751-5544 WI 64149 (608)223-2100 AZ 87220 (602)254-5866 UT 62952 (801)579-3400 NY 62944 Name change CO 62880 Name change IA 62510 (515)225-5400 MO 90670 Name change AZ (847)572-6864 OK 25712 (617)725-6000 AZ 10120 (908)604-3000 AZ 10120 (908)604-3000 AZ (480)607-1602 OH 12750 (614)895-2000 VT 38466 (802)862-4400 NY 61913 (516)931-6400	IA 21407 (515)280-2511 222,822,351 NV 12003 (800)421-7922 3,423,992 NV 11714 (530)889-2800 10,052,827 NE 21326 (847)605-6120 672,213,861 TN 94285 (205)879-9230 219,131,852 IL 84174 (847)295-6000 288,449,187 AZ 53090 (520)696-4343 4,108,975 MA 20648 (617)725-6000 109,468,117 WI 21458 (617)357-9500 4,401,945,789 IA 21415 (515)280-2511 1,837,475,749 KS 68276 (913)676-5950 6,043,342,396 MO 39845 (913)676-5950 6,043,342,396 MO 39845 (913)676-5200 16,759,214,095 IL 15130 (847)402-5000 22,578,133 IL 10071 (312)822-5000 88,135,431 IL 10072 (312)822-5000 15,784,768 AZ Fi	IA 21407 (515)280-2511 222,822,351 163,821,911	IA 21407 (515)280-2511 222,822,351 163,821,911 59,000,440	NV 12003 (800)421-7922 3.423,992 1.892,411 1.531,581 0 0 1.011,117

CO = COMPANY CORP = CORPORATION INS = INSURANCE RRG = RISK RETENTION GROUP
CI = CASUALTY CP = CAPTIVE INSURER CW = CASUALTY WITH WORKERS' COMPENSATION DI = DISABILITY DS = DENTAL SERVICE
HC = HEALTH CARE SERVICES ORGANIZATION HS = HOSPITAL SERVICE LC = LIFE CARE PROVIDER LP = LIFE CARE PROVICER PROVISIONAL PERMIT
LI = LIFE LR = LIFE AND DISABILITY REINSURANCE MG = MORTGAGE GUARANTY MR = MECHANICAL REIMBURSEMENT REINSURANCE MS = MEDICAL SERVICE
RG = DOMESTIC RISK RETENTION GROUP
SU = SURETY TI = TITLE UR = UNAFFILIATED CREDIT LIFE AND DISABILITY REINSURANCE VA = VARIABLE ANNUITY
VE = VEHICLE VL = VARIABLE LIFE

Financial information is as of 12/31/2004 unless alternative fiscal year end is indicated.
† Fiscal year financial information due August 1 or November 1, 2005 pursuant to A.R.S. § 20-1083.
‡ Financial information was not required during this period or is not available due to regulatory action or notification of merger or withdrawal.

^{*} DBA (Doing Business As)
** Life Care Facility

NAME	DOMICILE	NAIC #	TELEPHONE	ASSETS	LIABILITIES	CAPITAL & SURPLUS	ARIZONA PREMIUMS	AUTHORIZED LINES
EXECUTIVE RISK INDEMNITY INC.	DE	35181	(860)408-2000	2,225,388,669	1,640,171,048	585,217,621	6,239,382	CI MT PI SU VE
EXPLORER INS CO, THE	AZ	40029	(858)350-2400	93,680,242	68,158,391	25,521,853	143,564	CW DI MT PI SU VE
F & M REINSURANCE CO	AZ		(602)254-5866	Fin	ancial Informatio	n Not Available	†	UR
FACTORY MUTUAL INS CO	RI	21482	(401)275-3000	6,974,548,101	3,441,757,376	3,532,790,725	17,914,588	CI MT PI SU VE
FAIRFIELD INS CO	СТ	44784	(203)328-5000	38,034,797	20,651,445	17,383,352	64,697	CW DI MT PI SU VE
FAIRLANE LIFE INS CO	AZ	72400	(313)594-9626	7,093,566	1,451,288	5,642,278	0	LR
FAIRMONT INS CO	CA	18864	(713)954-8100	42,564,369	27,590,468	14,973,901	0	CW MT PI SU VE
FAIRMONT SPECIALTY INS CO	DE	24384	(713)954-8100	235,722,443	148,733,544	86,988,899	729,624	CW DI MT PI SU VE
FAMILY BENEFIT LIFE INS CO	MO	70742	(573)636-3181	57,299,231	50,581,793	6,717,438	2,069	Ц
FAMILY HERITAGE LIFE INS CO OF AMERICA	ОН	77968	(440)922-5200	150,313,085	133,167,907	17,145,178	667,625	DILI
FAMILY LIFE INS CO	TX	63053	(512)404-5000	111,561,858	89,661,381	21,900,477	861,866	DI LI
FAMILY SERVICE LIFE INS CO	TX	74004	(972)540-6509	609,683,845	536,141,252	73,542,593	5,939	П
FARM BUREAU LIFE INS CO	IA	63088	(515)225-5400	5,152,756,441	4,776,487,047	376,269,394	11,488,362	DI LI VA VL
FARM BUREAU MUTUAL INS CO	IA	13773	(515)225-5400	1,272,095,029	831,820,240	440,274,789	11,246	CI MT PI SU VE
FARMERS & MERCHANTS LIFE INS CO	AZ		(602)200-6900	Fin	ancial Informatio	n Not Available	†	UR
FARMERS ALLIANCE MUTUAL INS CO	KS	19194	(316)241-2200	211,105,234	120,214,123	90,891,113	1,742,734	CI MT PI SU VE
FARMERS HOME MUTUAL INS CO	MN	13846	(952)842-9800	33,981,820	21,371,319	12,610,501	162,520	CI MT PI SU
FARMERS INS CO OF ARIZONA	AZ	21598	(602)863-8100	8,708,680	3,426,409	5,282,271	491,790,804	CI DI MT PI SU VE
FARMERS INS EXCHANGE	CA	21652	(213)932-3200	10,117,191,154	7,716,015,580	2,401,175,573	30,778,747	CW DI MT PI SU VE
FARMERS NEW WORLD LIFE INS CO	WA	63177	(206)232-8400	6,828,278,964	5,733,697,731	1,094,581,233	46,843,877	DI LI VA VL
FARMINGTON CASUALTY CO	СТ	41483	(860)277-0111	944,515,823	716,473,105	228,042,718	5,697	CW DI MT PI SU VE
FARMLAND MUTUAL INS CO	IA	13838	(515)508-3300	317,055,389	208,326,060	108,729,326	3,668	CW MT PI SU VE
FCB REINSURANCE CO	AZ		(602)254-5866	Fin	ancial Informatio	n Not Available	t	UR
FCCI INS CO	FL	10178	(941)907-3224	1,052,121,475	724,956,589	327,164,886	0	CW MT PI SU VE
FEDERAL HOME LIFE INS CO	VA	67695	(434)845-0911	1,766,310,628	578,406,742	1,187,903,887	960,112	DILI
FEDERAL INS CO	IN	20281	(908)903-2000	23,128,725,086	15,364,059,892	7,764,665,194	66,794,380	CW DI MT PI SU VE
FEDERAL KEMPER LIFE ASSURANCE CO	IL	63207	Name change	ed 11/1/04, now kr	nown as CHASE II	VS LIFE AND AI	VNUITY CO	
FEDERAL LIFE INS CO (MUTUAL)	IL	63223	(847)520-1900	233,580,022	194,453,832	39,126,190	593,201	DILI
FEDERATED LIFE INS CO	MN	63258	(507)455-5200	762,922,272	572,930,278	189,991,994	174,204	DI LI
FEDERATED MUTUAL INS CO	MN	13935	(507)455-5200	3,359,839,571	2,065,895,548	1,293,944,023	5,692,574	CW DI MT PI SU VE
FEDERATED RURAL ELECTRIC INS EXCHANGE	KS	11118	(913)541-0150	220,792,419	152,527,440	68,264,979	1,047,514	CW DI MT PI SU VE
FEDERATED SERVICE INS CO	MN	28304	(507)455-5200	320,363,406	235,787,855	84,575,551	2,769,017	CW DI MT PI SU VE
FFG INS CO	TX	43460	(214)965-9076	46,352,377	17,108,753	29,243,624	45,864	CI
FIDELITY AND CASUALTY CO OF NEW YORK, THE	SC	35270	(312)822-5000	140,186,079	2,194,281	137,991,798	(120,000)	CW DI MT PI SU VE
FIDELITY AND DEPOSIT CO OF MARYLAND	MD	39306	(847)605-6000	216,503,315	37,763,513	178,739,802	11,324,957	CW MT PI SU VE
FIDELITY AND GUARANTY INS CO	IA	35386	(651)310-7911	14,382,528	60,539	14,321,989	3,188,013	CW MT PI SU VE
FIDELITY AND GUARANTY INS UNDERWRITERS, INC.	WI	25879	(651)310-9711	32,007,247	155,731	31,851,517	2,497,842	CW DI MT PI SU VE
							40/ 770 405	DIII
FIDELITY AND GUARANTY LIFE INS CO	MD	63274	(410)547-3000	14,974,755,860	14,254,148,664	720,607,196	106,778,125	DILI
FIDELITY AND GUARANTY LIFE INS CO FIDELITY FIRST INS CO	MD TX		(410)547-3000 (405)848-0179	7,285,296	14,254,148,664 752,173	6,533,123	106,778,125	

CO = COMPANY CORP = CORPORATION INS = INSURANCE RRG = RISK RETENTION GROUP
CI = CASUALTY CP = CAPTIVE INSURER CW = CASUALTY WITH WORKERS' COMPENSATION DI = DISABILITY DS = DENTAL SERVICE
HC = HEALTH CARE SERVICES ORGANIZATION HS = HOSPITAL SERVICE LC = LIFE CARE PROVIDER LP = LIFE CARE PROVICER PROVISIONAL PERMIT
LI = LIFE LR = LIFE AND DISABILITY REINSURANCE MG = MORTGAGE GUARANTY MR = MECHANICAL REIMBURSEMENT REINSURANCE MS = MEDICAL SERVICE
RG = DOMESTIC RISK RETENTION GROUP
SU = SURETY TI = TITLE UR = UNAFFILIATED CREDIT LIFE AND DISABILITY REINSURANCE VA = VARIABLE ANNUITY
VE = VEHICLE VL = VARIABLE LIFE

Financial information is as of 12/31/2004 unless alternative fiscal year end is indicated.
† Fiscal year financial information due August 1 or November 1, 2005 pursuant to A.R.S. § 20-1083.
‡ Financial information was not required during this period or is not available due to regulatory action or notification of merger or withdrawal.

^{*} DBA (Doing Business As)
** Life Care Facility

⁶²

NAME	DOMICILE	NAIC #	TELEPHONE	ASSETS	LIABILITIES	CAPITAL & SURPLUS	ARIZONA PREMIUMS	AUTHORIZED LINES
FIDELITY LIFE ASSOCIATION, A MUTUAL LEGAL RESERVE CO.	IL	63290	(847)874-4000	586,601,503	322,710,200	263,891,303	628,945	DILI
FIDELITY LIFE INS CO	PA	92908	(610)964-7000	8,913,821	92,724	8,821,097	0	LI
FIDELITY MUTUAL LIFE INS CO	PA	63304	(215)964-7000	917,341,747	833,093,365	84,248,382	486,345	REHABILITATION
FIDELITY NATIONAL INS CO	CA	25180	(904)997-7312	116,158,268	61,635,945	54,522,323	9,485,916	CI PI VE
FIDELITY NATIONAL PROPERTY AND CASUALTY INS CO.	NY	16578	(888)333-2120	59,343,862	36,728,777	22,615,085	1,052,995	CI DI MT PI SU VE
FIDELITY NATIONAL PROPERTY AND CASUALTY INS, INC.	NY	16578	Name change	d 1/23/04, now kr	nown as FIDELITY	' NATIONAL PR	OPERTY AND	CASUALTY INS CO.
FIDELITY NATIONAL TITLE INS CO	CA	51586	(805)696-7000	747,720,495	528,016,655	219,703,840	65,322,483	TI
FIDELITY SECURITY LIFE INS CO	MO	71870	(816)756-1060	454,644,122	400,184,098	54,460,025	11,813,320	DI LI
FINANCIAL ASSURANCE LIFE INS CO	TX	78093	(816)391-2000	8,455,606	1,176,617	7,278,989	2,079	LI
FINANCIAL BENEFIT LIFE INS CO	KS	98213	(515)362-3600	204,068,400	191,822,293	12,246,107	290,700	DI LI
FINANCIAL CASUALTY & SURETY, INC.	TX	35009	(713)522-1100	6,403,753	547,847	5,855,906	1,289	SU
FINANCIAL GUARANTY INS CO	NY	12815	(212)312-3000	3,115,766,580	1,943,171,498	1,172,595,082	4,362,280	SU
FINANCIAL INDEMNITY CO	CA	19852	(818)313-8500	64,451,753	33,481,379	30,970,373	16,868,469	CI DI MT PI SU VE
FINANCIAL PACIFIC INS CO	CA	31453	(916)630-5000	178,311,769	130,115,461	48,196,308	408,789	CI PI SU VE
FINANCIAL SECURITY ASSURANCE INC.	NY	18287	(212)826-0100	3,479,996,093	2,335,296,368	1,144,699,725	6,460,343	CI SU
FIRE INS EXCHANGE	CA	21660	(213)932-3200	1,623,512,091	1,219,044,653	404,467,439	0	CI MT PI SU
FIREMAN'S FUND INS CO	CA	21873	(415)899-2000	9,913,244,552	6,983,138,345	2,930,106,207	26,916,763	CW DI MT PI SU VE
FIREMAN'S FUND INS CO OF NEBRASKA	NE	38474	(415)899-2000	61,371,522	14,861,401	46,510,121	0	VE
FIREMAN'S FUND INS CO OF WISCONSIN	WI	37273	(415)899-2000	18,916,683	538,054	18,378,629	0	CW DI MT PI SU VE
FIREMEN'S INS CO OF NEWARK, NEW JERSEY	NJ	20850	(312)822-5000	529,968,183	24,331,942	505,636,241	833,521	CW DI MT PI SU VE
FIRST ALLMERICA FINANCIAL LIFE INS CO	MA	69140	(508)855-4194	3,851,124,159	3,667,480,033	183,644,126	275,848	DI LI
FIRST AMERICAN PROPERTY & CASUALTY INS CO	CA	37710	(714)560-7850	83,665,239	54,569,283	29,095,955	10,235,838	CI MT PI VE
FIRST AMERICAN SPECIALTY INS CO	CA	34525	(714)560-7850	83,414,777	60,849,390	22,565,387	0	CI MT PI VE
FIRST AMERICAN TITLE INS CO	CA	50814	(714)800-3000	1,825,722,531	1,079,677,065	746,045,466	148,225,784	TI
FIRST AMTENN LIFE INS CO	AZ	72257	(602)254-5866	20,141,176	1,875,633	18,265,543	0	LR
FIRST AUTOMOTIVE INS RRG, INC.	Н	10619	(505)881-2244	3,663,906	2,499,316	1,164,589	0	CI
FIRST CATHOLIC SLOVAK LADIES ASSOC. OF THE USA, THE	ОН	56332	(800)464-4642	457,476,285	375,054,904	82,421,381	0	LI
FIRST CITICORP LIFE INS CO	NY	92746	(212)615-7201	665,533,832	598,393,482	67,140,350	0	DILI
FIRST CITIZENS/WHITE AND ASSOCIATES INS CO	AZ		(602)200-6900	Fin	ancial Informatio	n Not Available	t	UR
FIRST COLONIAL INS CO	FL	29980	(904)992-1776	178,425,097	147,515,647	30,909,450	0	CI MT PI VE
FIRST COLONY LIFE INS CO	VA	63401	(804)845-0911	7,232,804,362	6,318,393,799	914,410,562	24,508,003	DI LI
FIRST COMMONWEALTH REINSURANCE CO	AZ	60000	(312)644-1800	4,722,155	1,308,486	3,413,669	0	LR
FIRST COMMUNITY INS CO	NY	16578	Name change CO.	d 12/12/03, now k	known as FIDELIT	Y NATIONAL PI	ROPERTY AN	D CASUALTY INS
FIRST CONTINENTAL LIFE & ACCIDENT INS CO	TX	64696	(281)313-7150	3,832,712	777,609	3,055,103	2,257	SUSPENDED
FIRST DOMINION MUTUAL LIFE INS CO	VA	63266	(512)404-6555	16,687,320	10,115,145	6,572,175	0	REHABILITATION
FIRST FINANCIAL INS CO	IL	11177	(336)586-2500	410,883,508	213,284,194	197,599,314	136,538	CI PI SU VE
FIRST GUARD INS CO	AZ	10676	(941)485-6210	6,511,379	590,363	5,921,016	13,860	CIVE
FIRST HEALTH LIFE & HEALTH INS CO	TX	90328	(630)737-2075	88,236,914	64,445,443	23,791,471	161,635	DILI
FIRST HEARTLAND CAPTIVE INS CO FY Ending 04/30/2	004 AZ			Fi	nancial Informati	on Not Available	9	CP

CO = COMPANY CORP = CORPORATION INS = INSURANCE RRG = RISK RETENTION GROUP
CI = CASUALTY CP = CAPTIVE INSURER CW = CASUALTY WITH WORKERS' COMPENSATION DI = DISABILITY DS = DENTAL SERVICE
HC = HEALTH CARE SERVICES ORGANIZATION HS = HOSPITAL SERVICE LC = LIFE CARE PROVIDER LP = LIFE CARE PROVICER PROVISIONAL PERMIT
LI = LIFE LIFE AND DISABILITY REINSURANCE MG = MORTGAGE GUARANTY MR = MECHANICAL REIMBURSEMENT REINSURANCE MS = MEDICAL SERVICE
RG = DOMESTIC RISK RETENTION GROUP
SU = SURETY TI = TITLE UR = UNAFFILIATED CREDIT LIFE AND DISABILITY REINSURANCE VA = VARIABLE ANNUITY
VE = VEHICLE VL = VARIABLE LIFE

Financial information is as of 12/31/2004 unless alternative fiscal year end is indicated.
† Fiscal year financial information due August 1 or November 1, 2005 pursuant to A.R.S. § 20-1083.
‡ Financial information was not required during this period or is not available due to regulatory action or notification of merger or withdrawal.

^{*} DBA (Doing Business As)
** Life Care Facility

NAME	DOMICILE	NAIC #	TELEPHONE	ASSETS	LIABILITIES	CAPITAL & SURPLUS	ARIZONA PREMIUMS	AUTHORIZED LINES
FIRST INVESTORS LIFE INS CO	NY	63495	(212)858-8200	1,208,907,369	1,125,909,910	82,997,459	1,505,057	DI LI VA VL
FIRST LIBERTY INS CORP, THE	IA	33588	(617)357-9500	40,273,408	20,801,199	19,472,209	519,203	CW DI MT PI SU VE
FIRST MIDWEST INS CO	AZ	79995	(602)200-6900	1,605,187	527,905	1,077,283	0	LR
FIRST NATIONAL INS CO OF AMERICA	WA	24724	(206)545-5000	217,565,585	150,851,605	66,713,980	1,526,866	CW MT PI SU VE
FIRST PENN-PACIFIC LIFE INS CO	IN	67652	(847)466-8000	1,797,042,004	1,635,255,851	161,786,153	6,010,132	DI LI VL
FIRST PROFESSIONALS INS CO, INC.	FL	33383	(904)354-5910	659,990,796	514,588,502	145,402,294	0	CW PI
FIRST PULASKI REINSURANCE CO	AZ		(602)254-5866	Fin	ancial Informatio	n Not Available	†	UR
FIRST PYRAMID LIFE INS CO OF AMERICA, THE	AR	63533	Name change	d 1/15/04, now kn	own as IMERICA	LIFE AND HEAD	LTH INS CO	
FIRST REINSURANCE, INC.	AZ	60241	(608)781-4636	2,682,850	1,974,221	708,629	0	LR
FIRST UNION LIFE INS CO	AZ	72559	Name change	d 12/30/04, now k	rnown as WACHC	VIA LIFE INS C	0	
FIRST VOLUNTEER INS CO	AZ		(931)484-8411	Fin	ancial Informatio	n Not Available	†	UR
FIRSTMERIT CREDIT LIFE INS CO	AZ	72486	(602)200-6900	6,945,554	1,933,769	5,011,785	0	LR
FLEET INS CO	AZ	10735	(704)387-0823	59,797,854	2,579,438	57,218,416	0	CI
FLEET LIFE INS CO	AZ	60148	(215)444-2000	23,052,293	85,989	22,966,302	0	DILI
FLORISTS' MUTUAL INS CO	IL	13978	(618)656-4240	178,026,022	135,220,174	42,805,848	192,370	CW MT PI SU VE
FOLKSAMERICA REINSURANCE CO	NY	38776	(212)312-2500	2,746,039,010	1,828,635,391	917,403,619	373	CW MT PI SU VE
FOOTHILLS LIFE INS CO	AZ	90034	(602)254-5866	425,719	160,957	264,762	0	LR
FOR LIFE INS CO	AZ		(847)572-6864	Fin	ancial Informatio	n Not Available	†	UR
FOREMOST INS CO OF GRAND RAPIDS, MI	MI	11185	(616)942-3000	1,441,611,600	1,030,685,034	410,926,566	31,216,925	CI DI MT PI SU VE
FOREMOST PROPERTY AND CASUALTY INS CO	MI	11800	(616)942-3000	32,678,256	18,761,655	13,916,601	6,356,004	CI DI MT PI SU VE
FOREMOST SIGNATURE INS CO	MI	41513	(616)942-3000	58,569,728	42,478,319	16,091,409	351,713	CI DI MT PI SU VE
FORETHOUGHT LIFE ASSURANCE CO	IN	79677	(812)934-7139	3,053,407,761	2,878,055,245	175,352,516	0	DI LI
FORETHOUGHT LIFE INS CO	IN	91642	(812)934-7139	310,510,810	208,537,134	101,973,676	4,364,806	DI LI
FORT DEARBORN LIFE INS CO	IL	71129	(630)824-6500	1,595,342,450	1,263,668,352	331,674,098	8,747,571	DI LI VA
FORT WAYNE HEALTH & CASUALTY INS CO	IN	38830	(260)455-2000	321,230,922	163,470,018	157,760,904	(162)	CI DI MT PI SU VE
FORTIS BENEFITS INS CO	IA	70408	(816)474-2345	8,129,826,416	7,545,649,738	584,176,678	30,549,744	DI LI VA VL
FORTIS INS CO	WI	69477	(414)271-3011	827,250,892	581,212,986	246,037,906	42,158,366	DI LI
FORTRESS INS CO	IL	10801	(847)384-0041	32,217,573	17,214,350	15,003,223	76,327	CI
FORUM AT PUEBLO NORTE, THE **	MD		(240)694-2000	Fin	ancial Informatio	n Not Available	‡	LC
FOUNDATION RESERVE INS CO, INC.	NM	23051	(505)345-7260	12,843,077	6,313,231	6,529,846	0	SUSPENDED
FOUNDERS INS CO	IL	14249	(847)768-0040	162,372,638	109,218,805	53,153,833	0	CI PI SU VE
FRANKENMUTH MUTUAL INS CO	MI	13986	(517)652-6121	738,093,349	484,577,486	253,515,863	0	CW MT PI SU VE
FREEDOM FINANCIAL LIFE INS CO	AZ	86657	(216)679-2328	3,764,431	567,416	3,197,015	0	LR
FREEDOM LIFE INS CO OF AMERICA	TX	62324	(817)878-3300	35,849,667	26,486,894	9,362,773	1,089,993	DI LI
FREEDOM PLAZA LIFE CARE RETIREMENT COMMUNITY **	TN		(615)221-2250	34,779,330	39,410,436	(4,631,106)	0	LC
FREMONT LIFE INS CO	CA	62154	(714)429-2610	6,246,852	3,135,527	3,111,325	720	DILI
FRIENDSHIP VILLAGE OF TEMPE **	AZ	95222	(480)831-0880	127,814,487	141,798,857	(13,984,370)	0	LC
FRONTIER INS CO	NY	34266	(914)796-2100	216,818,831	332,087,227	(115,268,396)	150,693	REHABILITATION
FRONTIER REINSURANCE, INC.	AZ		(602)254-5866	Fin	ancial Informatio	n Not Available	†	UR
FUNERAL DIRECTORS LIFE INS CO	TX	99775	(915)695-3410	378,366,339	341,271,870	37,094,469	19,623	LI

Company Names:

CO = COMPANY CORP = CORPORATION INS = INSURANCE RRG = RISK RETENTION GROUP
CI = CASUALTY CP = CAPTIVE INSURER CW = CASUALTY WITH WORKERS' COMPENSATION DI = DISABILITY DS = DENTAL SERVICE
HC = HEALTH CARE SERVICES ORGANIZATION HS = HOSPITAL SERVICE LC = LIFE CARE PROVIDER LP = LIFE CARE PROVICER PROVISIONAL PERMIT
LI = LIFE LR = LIFE AND DISABILITY REINSURANCE MG = MORTGAGE GUARANTY MR = MECHANICAL REIMBURSEMENT REINSURANCE MS = MEDICAL SERVICE
RG = DOMESTIC RISK RETENTION GROUP
SU = SURETY TI = TITLE UR = UNAFFILIATED CREDIT LIFE AND DISABILITY REINSURANCE VA = VARIABLE ANNUITY
VE = VEHICLE VL = VARIABLE LIFE

Financial information is as of 12/31/2004 unless alternative fiscal year end is indicated.
† Fiscal year financial information due August 1 or November 1, 2005 pursuant to A.R.S. § 20-1083.
‡ Financial information was not required during this period or is not available due to regulatory action or notification of merger or withdrawal.

^{*} DBA (Doing Business As)
** Life Care Facility

NAME	DOMICILE	NAIC #	TELEPHONE	ASSETS	LIABILITIES	CAPITAL & SURPLUS	ARIZONA A	AUTHORIZED LINES
FUSB REINSURANCE, INC.	AZ		(602)254-5866	Fir	ancial Informatio	n Not Available	†	UR
FUTURAL LIFE INS CO	AZ	78549	(602)200-6900	11,017,625	5,463,936	5,553,688	0	DILI
G.U.I.C. INS CO	ОН	38652	(800)759-9008	29,314,061	10,965,545	18,348,516	0	CI PI VE
GARDEN STATE LIFE INS CO	TX	63657	(713)538-1037	100,436,683	67,178,166	33,258,517	564,325	DILI
GARRISON PROPERTY AND CASUALTY INS CO	TX	21253	(210)498-2211	10,387,100	56,286	10,330,814	0	CI MT PI VE
GATEWAY INS CO	MO	28339	(314)373-3333	39,032,572	30,588,656	8,443,916	1,132,513	CI PI VE
GE AUTO & HOME ASSURANCE CO	PA	22225	Name change	ed 4/1/04, now kno	own as AIG PREF	ERRED INS CO		
GE CASUALTY INS CO	PA	20796	Name change	ed 4/1/04, now kno	own as AIG PREM	IIER INS CO		
GE GROUP LIFE ASSURANCE CO	СТ	80926	(860)403-1000	843,518,682	630,545,278	212,973,404	4,272,838	DILI
GE INDEMNITY INS CO	PA	43974	Name change	ed 4/1/04, now kno	own as AIG INDEN	INITY INS CO		
GE LIFE AND ANNUITY ASSURANCE CO	VA	65536	(804)281-6000	17,256,635,797	16,439,432,628	817,203,169	25,857,722	DI LI VA VL
GE PROPERTY & CASUALTY INS CO	PA	34789	Name change	ed 4/1/04, now kno	own as AIG CENT	ENNIAL INS CO		
GE REINSURANCE CORP	IL	22969	(847)277-5300	2,763,483,451	2,074,366,512	689,116,939	0	CW DI MT PI SU VE
GE RESIDENTIAL MORTGAGE INS CORP OF N.C.	NC	29823	(919)846-4100	34,906,094	22,870,927	12,035,167	394	MG
GEICO CASUALTY CO	MD	41491	(301)986-2500	261,923,233	176,853,407	85,069,826	22,118,259	VE
GEICO GENERAL INS CO	MD	35882	(301)986-2500	125,939,489	69,844,550	56,094,939	85,855,455	CI DI MT PI SU VE
GEICO INDEMNITY CO	MD	22055	(301)986-2500	3,409,349,908	2,000,100,294	1,409,249,614	38,159,446	CI PI VE
GEM INS CO	UT	81698	(800)888-7164	2,997,521	218,420	2,779,101	0	DILI
GENERAL AMERICAN LIFE INS CO	MO	63665	(314)843-8700	14,452,851,535	13,155,593,612	1,297,257,923	19,993,088	DI LI VA VL
GENERAL CASUALTY CO OF WISCONSIN	WI	24414	(608)837-4440	1,527,956,567	997,561,999	530,394,569	137,050	CW MT PI SU VE
GENERAL ELECTRIC CAPITAL ASSURANCE CO	DE	70025	(804)662-2400	31,489,852,321	28,305,937,023	3,183,915,298	54,337,634	DILI
GENERAL ELECTRIC HOME EQUITY INS CORP. OF N.C.	NC	41432	(919)846-4100	5,817,111	70,962	5,746,149	0	CI
GENERAL ELECTRIC MORTGAGE INS CORP. OF N.C.	NC	16675	(919)846-4100	213,314,114	123,550,146	89,763,968	53	MG
GENERAL ELECTRIC MORTGAGE INS CORP	NC	38458	(919)846-4100	2,724,042,933	2,537,835,680	186,207,253	22,413,944	MG
GENERAL FIDELITY INS CO	CA	30007	(704)387-0823	166,785,419	12,390,856	154,394,563	63,703	CI DI
GENERAL FIDELITY LIFE INS CO	CA	93521	(704)387-0823	307,539,895	65,683,499	241,856,396	544,372	DILI
GENERAL FIRE & CASUALTY CO	ID	37931	(208)345-6658	47,696,875	38,140,057	9,556,818	1,950,064	CI DI PI SU VE
GENERAL INS CO OF AMERICA	WA	24732	(206)545-5000	2,455,673,693	1,734,644,417	721,029,276	3,519,570	CW DI MT PI SU VE
GENERAL RE LIFE CORP	СТ	86258	(203)352-3000	2,042,484,840	1,686,611,375	355,873,465	0	DI LI
GENERAL REINSURANCE CORP	DE	22039	(203)328-5000	19,614,060,601	12,455,074,155	7,158,986,446	1,466,495	CW DI MT PI SU VE
GENERAL SECURITY INDEMNITY CO OF ARIZONA	AZ	20559	(212)480-1900	70,882,198	41,661,435	29,220,763	278,072	CW DI MT PI SU VE
GENERAL SECURITY NATIONAL INS CO	NY	39322	(212)480-1900	367,254,512	282,153,372	85,101,140	0	CI DI MT PI SU VE
GENERAL STAR NATIONAL INS CO	ОН	11967	(203)328-5000	529,973,099	356,727,668	173,245,431	933,418	CI MT PI SU VE
GENERALI (UNITED STATES BRANCH)	NY	11231	(212)602-7600	88,522,203	42,558,676	45,963,529	(810)	CI MT PI SU VE
GENESIS INS CO	СТ	38962	(203)328-5000	267,346,019	177,053,352	90,292,667	4,259,496	CW DI MT PI SU VE
GEORGIA CASUALTY & SURETY CO	GA	11258	(404)266-5500	99,674,087	77,413,247	22,260,840	0	CI MT SU VE
GEORGIA COMMUNITY LIFE INS CO	AZ		(423)970-7500	Fir	nancial Informatio	n Not Available	t	UR
GEORGIA PEOPLES LIFE INS CO	AZ	87289	(602)254-5866	5,314,868	690,308	4,624,561	0	LR
GEOVERA INS CO	MD	10799	(651)310-8026	52,039,548	16,204,968	35,834,579	0	CI MT PI SU VE
GERBER LIFE INS CO	NY	70939	(914)272-4000	937,796,799	789,194,007	148,602,792	3,543,320	DILI

CO = COMPANY CORP = CORPORATION INS = INSURANCE RRG = RISK RETENTION GROUP
CI = CASUALTY CP = CAPTIVE INSURER CW = CASUALTY WITH WORKERS' COMPENSATION DI = DISABILITY DS = DENTAL SERVICE
HC = HEALTH CARE SERVICES ORGANIZATION HS = HOSPITAL SERVICE LC = LIFE CARE PROVIDER LP = LIFE CARE PROVICER PROVISIONAL PERMIT
LI = LIFE LR = LIFE AND DISABILITY REINSURANCE MG = MORTGAGE GUARANTY MR = MECHANICAL REIMBURSEMENT REINSURANCE MS = MEDICAL SERVICE
RG = DOMESTIC RISK RETENTION GROUP
SU = SURETY TI = TITLE UR = UNAFFILIATED CREDIT LIFE AND DISABILITY REINSURANCE VA = VARIABLE ANNUITY
VE = VEHICLE VL = VARIABLE LIFE

Financial information is as of 12/31/2004 unless alternative fiscal year end is indicated.
† Fiscal year financial information due August 1 or November 1, 2005 pursuant to A.R.S. § 20-1083.
‡ Financial information was not required during this period or is not available due to regulatory action or notification of merger or withdrawal.

^{*} DBA (Doing Business As)
** Life Care Facility

NAME	DOMICILE	NAIC #	TELEPHONE	ASSETS	LIABILITIES	CAPITAL & SURPLUS	ARIZONA A	AUTHORIZED LINES
GERLING AMERICA INS CO	NY	41343	(212)756-2600	141,493,064	61,059,073	80,433,991	199,192	CI DI MT PI SU VE
GERLING GLOBAL REINSURANCE CORP (U.S. BRANCH)	NY	11266	Name change	d 5/12/04, now kn	own as GLOBAL	REINSURANCE	CORP (U.S. BI	RANCH)
GERLING GLOBAL REINSURANCE CORP OF AMERICA	NY	21032	(212)754-7500	1,058,772,445	993,704,268	65,068,177	0	CI MT PI SU VE
GERLING NCM CREDIT INS, INC.	MD	25422	Name change	d 12/24/03, now k	nown as ATRADI	US TRADE CRE	DIT INS, INC.	
GERMANTOWN INS CO	PA	11282	(215)627-1752	51,268,033	28,872,452	22,395,581	0	DI
GLEANER LIFE INS SOCIETY	MI	56154	(517)263-2244	1,194,073,723	1,102,374,754	91,698,969	3,419,496	DI LI
GLENBROOK LIFE AND ANNUITY CO	AZ	70092	(847)402-5000	1,333,998,307	1,159,489,779	174,508,528	24,080,533	DI LI VA VL
GLENS FALLS INS CO, THE	DE	34622	(312)822-2980	146,663,492	1,357,537	145,305,955	1,114,126	CW DI MT PI SU VE
GLOBAL HAWK INS CO RRG	SC	11948	(843)579-2214	1,305,048	5,000	1,300,048	0	CIVE
GLOBAL INTERNATIONAL INS CO, INC., A RRG	Н	10991	(703)812-8425	4,656,816	(22,115)	4,678,931	73,028	CI
GLOBAL ONE CAPTIVE INS CO	AZ			Fi	nancial Informati	on Not Available	•	СР
GLOBAL REINSURANCE CORP (U.S. BRANCH)	GERMANY	11266	(212)754-7500	300,513,792	255,829,575	44,684,217	0	CI MT PI VE
GLOBAL SURETY & INS CO	NE	11304	(402)271-2846	68,921,482	14,757,060	54,164,422	81,254	CI DI MT PI SU VE
GLOBE AMERICAN CASUALTY CO	ОН	11312	(617)357-9500	19,400,754	2,747,164	16,653,590	0	SU VE
GLOBE LIFE AND ACCIDENT INS CO	DE	91472	(405)270-1400	2,103,377,337	1,776,845,520	326,531,817	6,687,650	DI LI
GMAC DIRECT INS CO	МО	11054	(314)493-8000	8,920,866	324,299	8,596,567	0	CI MT PI VE
GMAC INS CO ONLINE, INC.	МО	11044	(314)493-8000	17,003,367	6,573,879	10,429,487	614,792	CI MT PI VE
GOLDEN AMERICAN LIFE INS CO	IA	80942	Name change	d 1/1/04, now kno	IFE INS CO			
GOLDEN BEAR INS CO	CA	39861	(209)948-8191	58,487,432	44,351,768	14,135,664	206,441	CI
GOLDEN EAGLE INS CORP	CA	10836	(619)744-6000	787,543,389	482,079,742	305,463,647	891,515	CW DI MT PI SU VE
GOLDEN INS CO, A RRG	NV	11145	(303)388-5688	3,059,669	2,430,983	628,686	6,635	CI
GOLDEN RULE INS CO	IL	62286	(618)943-8000	2,369,025,795	2,094,390,086	274,635,709	29,146,421	DILI
GOLDEN STATE MUTUAL LIFE INS CO	CA	63924	(213)731-1131	Fin	ancial Informatio	n Not Available	‡	SUSPENDED
GOVERNMENT EMPLOYEES INS CO	MD	22063	(301)986-2500	11,160,614,074	6,363,774,803	4,796,839,271	41,552,863	CI DI MT PI SU VE
GOVERNMENT PERSONNEL MUTUAL LIFE INS CO	TX	63967	(210)357-2222	711,502,796	633,215,119	78,287,677	1,091,869	DI LI
GRAIN DEALERS MUTUAL INS CO	IN	22098	(317)923-2453	56,052,063	39,533,432	16,518,632	1,480,141	CI DI MT PI SU VE
GRANDVIEW TERRACE RETIREMENT CENTER **	AZ	60192	(623)975-8000	48,789,703	58,359,888	(9,570,185)	0	LC
GRANITE RE, INC.	OK	26310	(405)752-2600	9,809,492	4,691,490	5,118,002	45,341	SU
GRANITE STATE INS CO	PA	23809	(212)770-7000	33,473,970	3,659,297	29,814,673	6,541,797	CW DI MT PI SU VE
GRAY INS CO, THE	LA	36307	(504)888-7790	235,899,182	161,296,236	74,602,944	111,837	CW MT PI SU VE
GREAT AMERICAN ALLIANCE INS CO	ОН	26832	(513)369-5000	24,650,115	31,431	24,618,684	462,253	CW MT PI SU VE
GREAT AMERICAN ASSURANCE CO	ОН	26344	(513)369-5000	14,354,213	19,295	14,334,918	11,957,528	CW MT PI SU VE
GREAT AMERICAN CONTEMPORARY INS CO	ОН	10646	(513)369-5000	9,533,606	10,351	9,523,255	0	CW MT PI VE
GREAT AMERICAN INS CO	ОН	16691	(513)369-5013	5,084,577,208	3,639,284,357	1,445,292,851	11,051,719	CW DI MT PI SU VE
GREAT AMERICAN INS CO OF NEW YORK	NY	22136	(513)369-5000	52,791,265	529,567	52,261,698	1,706,222	CW MT PI SU VE
GREAT AMERICAN LIFE ASSURANCE CO	ОН	62200	(513)333-5300	22,181,224	14,583,090	7,598,134	0	SUSPENDED
GREAT AMERICAN LIFE INS CO	ОН	63312	(513)357-3300	7,788,684,010	7,210,744,559	577,939,451	7,568,504	DILI
GREAT AMERICAN SECURITY INS CO	ОН	31135	(513)369-5000	15,837,919	19,548	15,818,371	127,634	CW MT PI SU VE
GREAT AMERICAN SPIRIT INS CO	ОН	33723	(513)369-5000	17,281,924	21,596	17,260,328	486,320	CW DI MT PI SU VE
GREAT FIDELITY LIFE INS CO	IN	64076	(316)794-2200	3,695,919	1,174,599	2,521,317	0	DILI

CO = COMPANY CORP = CORPORATION INS = INSURANCE RRG = RISK RETENTION GROUP
CI = CASUALTY CP = CAPTIVE INSURER CW = CASUALTY WITH WORKERS' COMPENSATION DI = DISABILITY DS = DENTAL SERVICE
HC = HEALTH CARE SERVICES ORGANIZATION HS = HOSPITAL SERVICE LC = LIFE CARE PROVIDER LP = LIFE CARE PROVICER PROVISIONAL PERMIT
LI = LIFE LR = LIFE AND DISABILITY REINSURANCE MG = MORTGAGE GUARANTY MR = MECHANICAL REIMBURSEMENT REINSURANCE MS = MEDICAL SERVICE
RG = DOMESTIC RISK RETENTION GROUP
SU = SURETY TI = TITLE UR = UNAFFILIATED CREDIT LIFE AND DISABILITY REINSURANCE VA = VARIABLE ANNUITY
VE = VEHICLE VL = VARIABLE LIFE

Financial information is as of 12/31/2004 unless alternative fiscal year end is indicated.
† Fiscal year financial information due August 1 or November 1, 2005 pursuant to A.R.S. § 20-1083.
‡ Financial information was not required during this period or is not available due to regulatory action or notification of merger or withdrawal.

^{*} DBA (Doing Business As)
** Life Care Facility

NAME	DOMICILE	NAIC #	TELEPHONE	ASSETS	LIABILITIES	CAPITAL & SURPLUS	ARIZONA PREMIUMS	AUTHORIZED LINES
GREAT NORTHERN INS CO	MN	20303	(908)903-2000	1,297,347,428	1,042,388,595	254,958,833	6,390,405	CW DI MT PI SU VE
GREAT NORTHWEST INS CO	IN	26654	(317)931-7000	6,327,938	152,425	6,175,513	0	CI MT PI VE
GREAT PLAINS REINSURANCE CO	AZ	60025	(602)257-7422	164,782	0	164,782	0	LR
GREAT REPUBLIC LIFE INS CO	WA	67482	(206)285-1422	18,367,788	15,806,471	2,561,317	195,447	SUSPENDED
GREAT RIVER INS CO	MS	18468	(972)719-2400	12,626,555	(343,652)	12,970,207	0	CI MT PI SU VE
GREAT SOUTHEASTERN LIFE INS CO	AZ	84395	(602)957-4647	6,878,134	3,349,767	3,528,367	0	LR
GREAT SOUTHERN LIFE INS CO	TX	90212	(816)391-2000	75,532,029	48,643,714	26,888,315	1,139,667	DI LI
GREAT WEST CASUALTY CO	NE	11371	(402)494-2411	1,229,965,493	874,326,485	355,639,008	14,776,549	CW MT SU VE
GREAT WESTERN INS CO	UT	71480	(801)621-5688	337,084,285	313,061,106	24,023,179	9,189,509	LI
GREATER MISSOURI LIFE INS CO	AZ		(602)957-4647	Fin	ancial Informatio	n Not Available	†	UR
GREATER NEW YORK MUTUAL INS CO	NY	22187	(212)683-9700	652,683,870	403,328,961	249,354,909	253,652	CW DI MT PI SU VE
GREAT-WEST HEALTHCARE OF ARIZONA, INC.	AZ	95797	(303)305-1000	6,876,850	4,288,831	2,588,019	15,872,871	НС
GREAT-WEST LIFE & ANNUITY INS CO	CO	68322	(303)689-3000	32,157,724,120	30,680,299,404	1,477,424,716	47,136,019	DI LI VA VL
GREAT-WEST LIFE ASSURANCE CO	CANADA	80705	(303)689-3000	188,926,028	137,783,353	51,142,675	1,099,590	DILI
GREEK CATHOLIC UNION OF THE U.S.A	PA	56693	(412)495-3400	566,434,731	539,084,978	27,349,753	416,174	LI
GREEN HILLS INS CO, A RRG	VT	11941	(802)658-7849	5,423,521	2,331,885	3,091,636	20,923	CI
GREENPOINT INS CORP.	AZ	60155	(619)530-9351	889,373,930	3,614,538	885,759,392	0	LR
GREENWICH INS CO	DE	22322	(203)964-5200	674,629,622	381,966,121	292,663,501	8,859,207	CW DI MT PI SU VE
GROCERS INS CO	OR	40541	(704)522-2000	9,516,321	1,501,722	8,014,599	0	CW DI MT PI SU VE
GSFS RRG, INC.	SC	11448	(843)579-2214	12,400,528	2,400,252	10,000,276	0	CI
GUARANTEE CO OF NORTH AMERICA USA, THE	MI	36650	(248)281-0281	62,984,506	10,589,716	52,394,790	522,058	SU
GUARANTEE SECURITY LIFE INS CO OF ARIZONA	AZ	83232	(480)607-1602	773,270	108,509	664,761	0	LR
GUARANTEE TRUST LIFE INS CO	IL	64211	(847)699-0600	211,245,926	179,768,282	31,477,644	4,751,452	DILI
GUARANTY INCOME LIFE INS CO	LA	64238	(504)383-0355	370,705,294	354,724,251	15,981,043	462,580	DILI
GUARANTY NATIONAL INS CO	CO	11401	(704)522-2000	372,797,836	280,273,387	92,524,449	6,841,280	CI MT PI VE
GUARDIAN INS AND ANNUITY CO, INC., THE	DE	78778	(800)221-3253	9,904,832,349	9,673,999,518	230,832,831	16,894,382	DI LI VA VL
GUARDIAN LIFE INS CO OF AMERICA	NY	64246	(212)598-8000	23,336,264,101	20,430,977,679	2,905,286,423	40,526,595	DILI
GUIDEONE AMERICA INS CO	IA	42331	(515)267-5000	11,481,467	3,769,523	7,711,944	274,820	CI MT PI SU VE
GUIDEONE ELITE INS CO	IA	42803	(515)267-5000	26,941,368	11,295,963	15,645,405	684,953	CI
GUIDEONE MUTUAL INS CO	IA	15032	(515)267-5000	686,708,080	438,586,918	248,121,162	1,728,252	CW DI MT PI SU VE
GUIDEONE SPECIALTY MUTUAL INS CO	IA	14559	(515)267-5000	143,837,765	105,141,987	38,695,778	395,152	CI MT PI SU VE
GULF INS CO	СТ	22217	(972)650-2800	2,685,905,231	1,823,107,468	862,797,763	10,222,556	CW DI MT PI SU VE
HALLMARK LIFE INS CO	AZ	60078	(310)421-2512	741,844	232,297	509,547	0	LR
HANOVER INS CO, THE	NH	22292	(508)853-7200	3,448,559,485	2,349,747,952	1,098,811,533	1,190,363	CI DI MT PI SU VE
HARCO NATIONAL INS CO	IL	26433	(847)734-4100	375,845,432	231,524,684	144,320,748	2,444,976	CW MT PI SU VE
HARLEYSVILLE INS CO	MN	23582	(952)829-1400	91,013,680	68,278,288	22,735,392	37,584	CI MT PI SU VE
HARLEYSVILLE LIFE INS CO	PA	64327	(215)256-5000	351,260,800	326,871,734	24,389,066	31,303	DILI
HARRIS LIFE INS CO	AZ		(480)951-4900	Fin	ancial Informatio	n Not Available	†	UR
HART LIFE INS CO	СТ	60348	(860)843-4586	11,287,828	22,730	11,265,098	0	DI LI VA VL
HARTFORD ACCIDENT AND INDEMNITY CO	СТ	22357	(860)547-5000	9,280,269,530	6,441,323,651	2,838,945,879	3,372,793	CW DI MT PI SU VE

CO = COMPANY CORP = CORPORATION INS = INSURANCE RRG = RISK RETENTION GROUP
CI = CASUALTY CP = CAPTIVE INSURER CW = CASUALTY WITH WORKERS' COMPENSATION DI = DISABILITY DS = DENTAL SERVICE
HC = HEALTH CARE SERVICES ORGANIZATION HS = HOSPITAL SERVICE LC = LIFE CARE PROVIDER LP = LIFE CARE PROVICER PROVISIONAL PERMIT
LI = LIFE LR = LIFE AND DISABILITY REINSURANCE MG = MORTGAGE GUARANTY MR = MECHANICAL REIMBURSEMENT REINSURANCE MS = MEDICAL SERVICE
RG = DOMESTIC RISK RETENTION GROUP
SU = SURETY TI = TITLE UR = UNAFFILIATED CREDIT LIFE AND DISABILITY REINSURANCE VA = VARIABLE ANNUITY
VE = VEHICLE VL = VARIABLE LIFE

Financial information is as of 12/31/2004 unless alternative fiscal year end is indicated.
† Fiscal year financial information due August 1 or November 1, 2005 pursuant to A.R.S. § 20-1083.
‡ Financial information was not required during this period or is not available due to regulatory action or notification of merger or withdrawal.

^{*} DBA (Doing Business As)
** Life Care Facility

NAME	DOMICILE	NAIC #	TELEPHONE	ASSETS	LIABILITIES	CAPITAL & SURPLUS	ARIZONA PREMIUMS	AUTHORIZED LINES
HARTFORD CASUALTY INS CO	IN	29424	(860)547-5000	1,760,160,801	1,005,972,912	754,187,889	48,206,566	CW DI MT PI SU VE
HARTFORD FIRE INS CO	СТ	19682	(860)547-5000	20,101,633,150	10,347,273,628	9,754,359,522	51,795,774	CW DI MT PI SU VE
HARTFORD INS CO OF THE MIDWEST	IN	37478	(860)547-5000	241,931,966	94,729,206	147,202,760	68,444,410	CW PI VE
HARTFORD LIFE AND ACCIDENT INS CO	СТ	70815	(860)843-8216	10,838,224,006	5,720,296,210	5,117,927,795	59,276,838	DILI
HARTFORD LIFE AND ANNUITY INS CO	СТ	71153	(860)547-5000	69,726,526,882	68,418,534,921	1,307,991,961	211,390,526	DI LI VA VL
HARTFORD LIFE GROUP INS CO	IL	74268	(312)384-7719	2,698,416,709	2,181,773,219	516,643,490	5,099,675	DILI
HARTFORD LIFE INS CO	СТ	88072	(860)525-8555	112,861,251,582	109,669,355,143	3,191,896,439	178,402,985	DI LI VA VL
HARTFORD STEAM BOILER INSPECTION AND I C OF CT, THE	СТ	29890	(860)722-1866	65,918,525	33,745,103	32,173,422	0	CI MT PI
HARTFORD STEAM BOILER INSPECTION AND INS CO	СТ	11452	(860)722-1866	1,180,371,754	575,839,210	604,532,544	4,022,478	CI MT PI VE
HARTFORD UNDERWRITERS INS CO	СТ	30104	(860)547-5000	1,236,580,922	731,687,766	504,893,156	51,183,496	CW DI MT PI SU VE
HBI LIFE INS CO	AZ	82368	(602)254-5866	1,923,919	223,109	1,700,811	0	LR
HCC INS CO	IN	36781	(713)996-1146	16,759,313	385,391	16,373,922	0	CI DI PI SU
HCC LIFE INS CO	IN	92711	(713)996-1200	240,886,137	110,901,425	129,984,712	7,005,213	DILI
HCSC INS SERVICES CO	IL	78611	(312)653-6000	19,228,729	1,014,429	18,214,300	0	DILI
HEALTH CARE SERVICE CORP., A MUTUAL LEGAL RESERVE CO). IL	70670	(312)653-6000	5,886,800,105	2,994,010,625	2,892,789,480	0	DI
HEALTH NET LIFE INS CO	CA	66141	(818)676-6621	344,114,747	175,518,977	168,595,770	164,593,015	DILI
HEALTH NET OF ARIZONA, INC.	AZ	95206	(602)794-1400	133,712,862	82,730,913	50,981,949	413,554,041	HC
HEALTH PLAN OF NEVADA, INC.	NV	96342	(702)242-7703	237,838,490	152,593,845	85,244,645	0	HC
HEALTHCARE CAPTIVE INS CO	AZ			Fi	inancial Information	on Not Available		СР
HEALTHY ALLIANCE LIFE INS CO	MO	78972	(314)923-4616	444,521,397	245,702,887	198,818,510	0	DILI
HEARTLAND INS CO OF AMERICA	IL	42870	(505)243-5444	Fir	nancial Informatio	n Not Available	‡	SUSPENDED
HEARTLAND LLOYDS INS CO	TX	10590	(512)328-2166	8,496,882	2,386,146	6,110,736	0	CIPI
HERITAGE CASUALTY INS CO	IL	32077	(847)605-3000	162,625,543	125,076,247	37,549,296	8,553	CI DI MT PI SU VE
HERITAGE INDEMNITY CO	CA	39527	(818)889-2520	198,019,078	113,300,685	84,718,393	124,085	CI MT PI VE
HERITAGE LIFE INS CO	AZ	64394	(215)542-4590	60,996,039	9,393,295	51,602,743	0	DILI
HERITAGE WARRANTY INS RRG, INC.	SC	11097	(843)579-2123	24,678,222	21,622,667	3,055,555	473,983	CI
HIGH TECH SERVICES RRG, INC.	VT	11672	(802)862-4400	11,668,018	345,750	11,322,268	766	CI
HIGHLANDS INS CO	TX	22489	(609)896-1921	Fir	nancial Informatio	n Not Available	‡	REHABILITATION
HIGHMARK LIFE INS CO	PA	93440	(800)328-5433	366,005,021	249,187,237	116,817,784	6,599,868	DILI
HNC REINSURANCE CO	AZ		(602)254-5866	Fir	nancial Informatio	n Not Available	t	UR
HOME OWNERS LIFE INS CO	IL	64467	(312)726-0309	34,069,349	24,631,509	9,437,840	0	DILI
HOMELAND CENTRAL INS CO	IA	21741	(617)725-6000	66,776,373	253,896	66,522,477	0	CI MT PI SU VE
HOMESHIELD INS CO	OK	99724	(405)236-2640	36,693,624	15,923,231	20,770,393	15,893	DILI
HOMESITE INDEMNITY CO	KS	20419	(617)832-1300	16,053,306	10,733,544	5,319,762	3,266,427	CI MT PI SU VE
HOMESITE INS CO	СТ	17221	(617)832-1300	35,764,575	24,246,642	11,517,933	0	CW DI MT PI SU VE
HOMESTEADERS LIFE CO	IA	64505	(515)288-7481	1,070,228,883	1,009,774,344	60,454,539	1,731,252	DILI
HORACE MANN INS CO	IL	22578	(217)789-2500	459,697,007	310,035,237	149,661,770	2,121,824	CI MT PI VE
HORACE MANN LIFE INS CO	IL	64513	(217)789-2500	4,162,892,724	3,932,820,820	230,071,904	4,876,923	DI LI VA
HORACE MANN PROPERTY & CASUALTY INS CO	CA	22756	(217)789-2500	92,037,316	58,347,949	33,689,367	1,190,525	CI PI VE
HOUSEHOLD LIFE INS CO	MI	93777	(800)443-7187	1,064,060,860	611,217,826	452,843,034	2,605,122	DI LI

CO = COMPANY CORP = CORPORATION INS = INSURANCE RRG = RISK RETENTION GROUP
CI = CASUALTY CP = CAPTIVE INSURER CW = CASUALTY WITH WORKERS' COMPENSATION DI = DISABILITY DS = DENTAL SERVICE
HC = HEALTH CARE SERVICES ORGANIZATION HS = HOSPITAL SERVICE LC = LIFE CARE PROVIDER LP = LIFE CARE PROVICER PROVISIONAL PERMIT
LI = LIFE LR = LIFE AND DISABILITY REINSURANCE MG = MORTGAGE GUARANTY MR = MECHANICAL REIMBURSEMENT REINSURANCE MS = MEDICAL SERVICE
RG = DOMESTIC RISK RETENTION GROUP
SU = SURETY TI = TITLE UR = UNAFFILIATED CREDIT LIFE AND DISABILITY REINSURANCE VA = VARIABLE ANNUITY
VE = VEHICLE VL = VARIABLE LIFE

Financial information is as of 12/31/2004 unless alternative fiscal year end is indicated.
† Fiscal year financial information due August 1 or November 1, 2005 pursuant to A.R.S. § 20-1083.
‡ Financial information was not required during this period or is not available due to regulatory action or notification of merger or withdrawal.

^{*} DBA (Doing Business As)
** Life Care Facility

NAME	DOMICILE	NAIC #	TELEPHONE	ASSETS	LIABILITIES	CAPITAL & SURPLUS	ARIZONA A	AUTHORIZED LINES
HOUSEHOLD LIFE INS CO OF ARIZONA	AZ	64360	(908)203-2124	987,435,950	927,100,873	60,335,077	0	LR
HOUSING AUTHORITY RRG, INC.	VT	26797	(203)272-8220	197,145,443	143,099,417	54,046,026	140,060	CI
HOUSTON GENERAL INS CO	TX	38849	(617)725-6000	43,610,245	22,993,344	20,616,901	0	CW MT PI SU VE
HUDSON INS CO	DE	25054	(212)978-2800	219,950,975	140,874,691	79,076,284	1,681,709	CI MT PI VE
HUMANA HEALTH PLAN, INC.	KY	95885	(502)580-2052	437,399,781	241,529,885	195,869,896	180,693,572	HC
HUMANA INS CO	WI	73288	(502)580-1000	928,892,069	553,107,736	375,784,333	151,885,610	DILI
HUMANADENTAL INS CO	WI	70580	(502)580-1000	77,088,949	19,713,467	57,375,482	8,501,320	DILI
HUNTINGTON CREDIT REINSURANCE CO	AZ	92690	(602)254-5866	5,099,905	720,909	4,378,996	0	LR
HUNTINGTON NATIONAL LIFE INS CO, THE	AZ	92150	(602)200-6900	14,206,185	8,785,154	5,421,029	0	LR
IDEALIFE INS CO	СТ	97764	(203)352-3131	20,706,873	8,840,625	11,866,248	88,299	DILI
IDS LIFE INS CO	MN	65005	(612)671-3131	53,108,473,672	50,831,749,669	2,276,724,003	77,053,270	DI LI VA VL
IDS PROPERTY CASUALTY INS CO	WI	29068	(920)330-5250	728,372,025	382,324,272	346,047,753	776,167	CI MT PI VE
ILCO *	TX	63487	(512)404-5000	1,060,055,315	1,025,960,747	34,094,568	423,468	DILI
ILLINOIS DEALERS LIFE INS CO	AZ		(602)200-6900	Fir	ancial Informatio	n Not Available	†	UR
ILLINOIS MUTUAL LIFE INS CO	IL	64580	(309)674-8255	1,116,233,616	993,778,187	122,455,429	2,483,803	DILI
ILLINOIS NATIONAL INS CO.	IL	23817	(312)930-5300	50,608,973	90,913	50,518,060	7,875,933	CW MT PI VE
IMERICA LIFE AND HEALTH INS CO	AR	63533	(813)286-7533	4,429,399	207,701	4,221,698	4,522	DILI
IMPERIAL CASUALTY AND INDEMNITY CO	OK	11487	(972)488-2868	11,356,877	954,735	10,402,142	1,942	SUSPENDED
INDEMNITY CO OF CALIFORNIA	CA	25550	(714)263-3300	14,579,003	7,340,631	7,238,372	273,511	SU
INDEMNITY INS CO OF NORTH AMERICA	PA	43575	(215)761-1000	195,364,748	164,664,078	30,700,670	3,442,512	CW DI MT PI SU VE
INDEPENDENCE AMERICAN INS CO	DE	26581	(212)355-4141	55,737,020	20,329,503	35,407,517	0	CIPI
INDEPENDENCE LIFE AND ANNUITY CO	RI	64602	(781)237-6030	172,037,977	126,287,128	45,750,849	0	DI LI VA VL
INDEPENDENCE ONE LIFE INS CO	AZ	89621	(248)816-4816	3,313,127	1,122,278	2,190,849	0	LR
INDEPENDENT ORDER OF FORESTERS, THE (U.S. BRANCH)	CANADA	58068	(416)429-3000	2,811,781,888	2,357,022,527	454,759,361	2,510,304	DILI
INDIANA BENEFIT LIFE INS CO	AZ		(602)254-5866	Fir	ancial Informatio	n Not Available	†	UR
INDIANA LUMBERMENS MUTUAL INS CO	IN	14265	(317)875-3600	112,703,916	83,373,114	29,330,802	478,532	CW MT PI SU VE
INDIANAPOLIS LIFE INS CO	IN	64645	(515)362-3600	3,657,202,627	3,421,612,914	235,589,713	15,862,174	DI LI VA
INDIVIDUAL ASSURANCE CO, LIFE, HEALTH & ACCIDENT	MO	81779	(913)432-1451	47,669,351	35,678,681	11,990,670	1,252	DILI
INDUSTRIAL-ALLIANCE PACIFIC LIFE INS CO	CANADA	84514	(604)734-1667	298,342,189	273,852,160	24,490,029	458,651	DILI
INFINITY INS CO	IN	22268	(205)870-4000	901,858,111	579,404,378	322,453,733	5,600,990	CI MT PI VE
INFINITY NATIONAL INS CO	IN	10068	(205)870-4000	14,693,408	5,850,980	8,842,428	0	CI PI VE
INFINITY SELECT INS CO	IN	20260	(205)870-4000	23,919,378	6,669,754	17,249,624	1,621,839	VE
ING INS CO OF AMERICA	FL	76953	(770)980-5100	737,841,275	662,652,763	75,188,512	2,000	LI VA VL
ING LIFE INS AND ANNUITY CO	СТ	86509	(770)980-5100	53,114,988,995	51,767,990,512	1,346,998,483	41,058,346	DI LI VA VL
ING USA ANNUITY AND LIFE INS CO	IA	80942	(770)980-5100	48,007,142,135	46,338,832,362	1,668,309,773	211,279,698	DI LI VA VL
INLAND INS CO	NE	23264	(402)435-4302	138,728,350	38,189,768	100,538,582	0	SU
INSTIL HEALTH INS CO	SC	12168	(803)763-6600	5,034,270	11,896	5,022,374	0	DI
INSURA PROPERTY AND CASUALTY INS CO	IL	38806	(972)728-6300	39,399,588	15,883,388	23,516,200	0	CI MT PI SU VE
INSURANCE CO OF ILLINOIS	IL	26700	(206)545-5000	27,935,831	269,934	27,665,897	0	CI DI MT PI SU VE
INSURANCE CO OF NORTH AMERICA	PA	22713	(215)761-1000	508,398,418	440,113,183	68,285,235	588,504	CW DI MT PI SU VE

CO = COMPANY CORP = CORPORATION INS = INSURANCE RRG = RISK RETENTION GROUP
CI = CASUALTY CP = CAPTIVE INSURER CW = CASUALTY WITH WORKERS' COMPENSATION DI = DISABILITY DS = DENTAL SERVICE
HC = HEALTH CARE SERVICES ORGANIZATION HS = HOSPITAL SERVICE LC = LIFE CARE PROVIDER LP = LIFE CARE PROVICER PROVISIONAL PERMIT
LI = LIFE LR = LIFE AND DISABILITY REINSURANCE MG = MORTGAGE GUARANTY MR = MECHANICAL REIMBURSEMENT REINSURANCE MS = MEDICAL SERVICE
RG = DOMESTIC RISK RETENTION GROUP
SU = SURETY TI = TITLE UR = UNAFFILIATED CREDIT LIFE AND DISABILITY REINSURANCE VA = VARIABLE ANNUITY
VE = VEHICLE VL = VARIABLE LIFE

Financial information is as of 12/31/2004 unless alternative fiscal year end is indicated.
† Fiscal year financial information due August 1 or November 1, 2005 pursuant to A.R.S. § 20-1083.
‡ Financial information was not required during this period or is not available due to regulatory action or notification of merger or withdrawal.

^{*} DBA (Doing Business As)
** Life Care Facility

NAME	DOMICILE	NAIC #	TELEPHONE	ASSETS	LIABILITIES	CAPITAL & SURPLUS	ARIZONA /	AUTHORIZED LINES
INSURANCE CO OF THE STATE OF PENNSYLVANIA, THE	PA	19429	(212)770-7000	3,156,974,864	2,062,087,668	1,094,887,196	36,170,630	CW DI MT PI SU VE
INSURANCE CO OF THE WEST	CA	27847	(858)350-2400	630,029,800	336,576,336	293,453,464	1,678,081	CW MT PI SU VE
INSURANCE CORP OF HANNOVER	IL	37257	(212)805-9700	732,545,148	552,694,616	179,850,532	6,026,132	CW DI MT PI SU VE
INSURANCE CORP OF NEW YORK, THE	NY	18341	(203)705-2500	223,834,741	263,573,056	(39,738,315)	0	CW DI MT PI SU VE
INSURANCE INVESTORS LIFE INS CO	TX	81868	(214)638-9206	193,336,361	350,993	192,985,368	0	LI
INTEGON INDEMNITY CORP	NC	22772	(336)770-2000	80,662,243	37,784,907	42,877,336	1,691,318	CI PI SU VE
INTEGON NATIONAL INS CO	NC	29742	(910)770-2000	221,654,950	133,975,636	87,679,314	898,429	CI MT PI VE
INTEGRITY LIFE INS CO	ОН	74780	(502)582-7900	4,020,823,063	3,775,827,426	244,995,637	3,272,925	DI LI VA
INTERNATIONAL BUSINESS & MERCANTILE REASSURANCE CO	IL	24139	(312)346-8100	546,301,091	395,593,769	150,707,322	481,705	CW DI MT PI SU VE
INTERNATIONAL FIDELITY INS CO	NJ	11592	(201)624-7200	89,542,550	41,448,186	48,094,364	599,156	SU
INTERNATIONAL LIFE INS CO	AZ		(309)662-8797	Fir	nancial Informatio	n Not Available	t	UR
INTERSTATE INDEMNITY CO	IL	22837	(415)899-2000	148,334,315	92,837,626	55,496,689	(73,530)	CI MT PI VE
INTRAMERICA LIFE INS CO	NY	64831	(631)357-8923	50,574,971	39,570,197	11,004,774	12,232	DILI
INTREPID INS CO	MI	10749	(248)427-2557	24,214,499	7,501,817	16,712,682	493,927	CI MT PI SU VE
INVESTORS GROWTH LIFE INS CO	AZ	85944	(612)439-7098	13,825,025	10,792,550	3,032,475	0	LR
INVESTORS GUARANTY LIFE INS CO	CA	64890	(203)459-6000	7,607,068	254,431	7,352,637	2,020	DILI
INVESTORS HERITAGE LIFE INS CO	KY	64904	(502)223-2361	323,858,388	306,377,368	17,481,020	38,890	DILI
INVESTORS INS CORP	DE	64939	(904)260-6990	230,214,774	204,679,638	25,535,138	23,356,043	DILI
INVESTORS PARTNER LIFE INS CO	DE	93610	Name change	ed 8/10/04, now kr	nown as MANULIF	E INS CO		
INVESTORS TITLE INS CO	NC	50369	(919)968-2200	92,015,192	46,086,819	45,928,373	0	TI
IOWA FIDELITY LIFE INS CO	AZ	87475	(319)363-5400	3,593,628	393,622	3,200,006	0	LR
IOWA-MIDWEST INS CO	AZ		(515)286-4300	Fir	nancial Informatio	n Not Available	†	UR
IRWIN UNION CREDIT INS CORP.	AZ	83267	(602)200-6900	227,678	37,741	189,937	0	LR
J.M.I.C. LIFE INS CO	FL	89958	(954)429-2333	235,850,631	159,793,380	76,057,251	517,774	DILI
JACKSON NATIONAL LIFE INS CO	MI	65056	(517)381-5500	53,721,692,773	50,581,009,341	3,140,683,432	105,078,110	DI LI VA VL
JAMESTOWN INS CO, A RRG	SC	11589	(843)579-2214	3,518,511	2,018,516	1,499,995	70,985	CIVE
JEFFERSON INS CO	NY	11630	(415)899-2000	146,218,003	52,265,440	93,952,563	32,756	CI DI MT PI VE
JEFFERSON NATIONAL LIFE INS CO	TX	64017	(502)587-7626	1,699,317,858	1,647,495,989	51,821,869	1,376,367	DI LI VA VL
JEFFERSON PILOT FINANCIAL INS CO	NE	70254	(336)691-3000	12,610,163,973	11,572,758,676	1,037,405,297	30,172,417	DI LI VA VL
JEFFERSON PILOT LIFEAMERICA INS CO	NJ	62057	(603)226-5000	1,431,727,116	1,323,931,725	107,795,391	131,717	DI LI
JEFFERSON STANDARD LIFE INS CO	NC	94072	(910)691-3000	8,989,494	773,520	8,215,974	0	DILI
JEFFERSON-PILOT LIFE INS CO	NC	67865	(910)691-3000	15,565,508,215	14,672,874,679	892,633,536	23,256,995	DILI
JEWELERS MUTUAL INS CO	WI	14354	(920)725-4326	166,367,491	73,111,851	93,255,640	1,514,898	CI MT PI SU
JMP CAPTIVE INS, INC.	AZ			Fi	inancial Information	on Not Available		СР
JOHN ALDEN LIFE INS CO	WI	65080	(414)271-3011	667,419,495	517,451,950	149,967,545	25,866,361	DI LI
JOHN HANCOCK LIFE INS CO	MA	65099	(617)572-6000	73,282,666,721	69,198,150,537	4,084,516,184	47,171,169	DI LI VA VL
JOHN HANCOCK VARIABLE LIFE INS CO	MA	90204	(617)572-6000	13,399,903,770	12,589,109,995	810,793,775	20,355,054	DI LI VA VL
KANAWHA INS CO	SC	65110	(803)283-5300	539,002,080	455,294,331	83,707,749	1,590,463	DI LI
KANSAS BANKERS SURETY CO, THE	KS	15962	(785)228-0000	139,652,221	29,657,126	109,995,095	95,618	CI SU
KANSAS CITY FIRE AND MARINE INS CO	SC	20885	(312)822-5000	24,191,422	284,438	23,906,984	928,282	CW DI MT PI SU VE

CO = COMPANY CORP = CORPORATION INS = INSURANCE RRG = RISK RETENTION GROUP
CI = CASUALTY CP = CAPTIVE INSURER CW = CASUALTY WITH WORKERS' COMPENSATION DI = DISABILITY DS = DENTAL SERVICE
HC = HEALTH CARE SERVICES ORGANIZATION HS = HOSPITAL SERVICE LC = LIFE CARE PROVIDER LP = LIFE CARE PROVICER PROVISIONAL PERMIT
LI = LIFE LR = LIFE AND DISABILITY REINSURANCE MG = MORTGAGE GUARANTY MR = MECHANICAL REIMBURSEMENT REINSURANCE MS = MEDICAL SERVICE
RG = DOMESTIC RISK RETENTION GROUP
SU = SURETY TI = TITLE UR = UNAFFILIATED CREDIT LIFE AND DISABILITY REINSURANCE VA = VARIABLE ANNUITY
VE = VEHICLE VL = VARIABLE LIFE

Financial information is as of 12/31/2004 unless alternative fiscal year end is indicated.
† Fiscal year financial information due August 1 or November 1, 2005 pursuant to A.R.S. § 20-1083.
‡ Financial information was not required during this period or is not available due to regulatory action or notification of merger or withdrawal.

^{*} DBA (Doing Business As)
** Life Care Facility

NAME	DOMICILE	NAIC #	TELEPHONE	ASSETS	LIABILITIES	CAPITAL & SURPLUS	ARIZONA PREMIUMS	AUTHORIZED LINES
KANSAS CITY LIFE INS CO	MO	65129	(816)753-7000	3,310,950,331	3,020,661,823	290,288,508	4,824,063	DI LI VA VL
KELLEY LIFE INS CO	AZ		(480)607-1602	Fin	ancial Informatio	n Not Available	t	UR
KEMPER CASUALTY INS CO	IL	27138	(847)320-2000	27,302,670	5,176,806	22,125,864	45,821	CW DI MT PI SU VE
KEMPER INDEPENDENCE INS CO	IL	10914	(610)290-8565	35,142,458	24,868,907	10,273,551	469	CI MT PI VE
KEMPER INVESTORS LIFE INS CO	IL	90557	(847)874-4000	16,758,957,945	16,374,494,278	384,463,667	5,401,723	DI LI VA VL
KEY BANK LIFE INS, LTD.	AZ	85324	(602)254-5866	32,723,363	9,925,112	22,798,251	0	LR
KEY LIFE INS CO	IN	86843	(317)231-2700	41,763,341	39,611,379	2,151,962	0	LI
KEYSTONE STATE LIFE INS CO	PA	90344	(847)402-5000	52,940,019	38,416,359	14,523,660	76,887	LI
KLEIN LIFE INS CO	AZ		(480)607-1602	Fin	ancial Informatio	n Not Available	t	UR
KNIGHTS OF COLUMBUS	СТ	58033	(203)752-4000	11,735,413,492	10,206,377,427	1,529,036,065	8,100,976	DI LI
LA LOMA VILLAGE **	AZ		(623)975-8030	20,502,153	23,159,979	(2,657,826)	0	LC
LAFAYETTE LIFE INS CO, THE	IN	65242	(765)477-7411	1,672,672,230	1,562,463,458	110,208,772	3,083,313	DI LI
LANCER INS CO	IL	26077	(516)431-4441	481,044,558	408,578,404	72,466,154	3,186,004	CI MT PI SU VE
LAND TITLE INS CORP	CO	50002	(303)321-1880	16,307,163	5,493,950	10,813,213	0	TI
LANDCAR CASUALTY CO	UT	37109	(801)563-4100	5,505,158	2,671,142	2,834,016	334,761	CI
LANDCAR LIFE INS CO	UT	92274	(801)563-4100	28,759,576	11,322,342	17,437,234	470,084	DI LI
LANDMARK INS CO	CA	35637	(212)770-7000	258,940,201	166,007,602	92,932,599	0	CI MT PI SU VE
LAURIER INDEMNITY CO	WI	35246	(414)908-8606	22,648,138	10,293,059	12,355,079	0	CW SU
LAWYERS TITLE INS CORP	VA	50024	(804)267-8000	650,343,893	412,703,724	237,640,169	37,530,676	TI
LEADER INS CO	ОН	11738	(972)801-8300	271,429,331	219,039,502	52,389,829	74,298	CI DI MT PI SU VE
LEAFRE REINSURANCE CO	AZ	60032	(212)967-8600	1,631,943	65,140	1,566,803	0	LR
LEHMAN INS CO	AZ	40037	(646)497-4857	22,476,162	3,097,662	19,378,500	0	SU
LENDERS PROTECTION ASSURANCE CO RRG	NE	11500	(888)453-5125	2,239,269	45,119	2,194,151	727	CI
LEWER LIFE INS CO	МО	71595	(816)753-4390	26,901,620	19,621,296	7,280,324	3,431	DI LI
LEWIS & CLARK LTC RRG, INC.	NV	11947	(678)781-2400	1,288,499	672,379	616,120	0	CI
LEXINGTON NATIONAL INS CORP	MD	37940	(410)625-0800	23,946,894	16,664,922	7,281,972	1,690	SU
LEXON INS CO	TX	13307	(502)253-6500	44,239,411	19,349,981	24,889,430	319,196	SU
LIBERTY BANKERS LIFE INS CO	OK	68543	(972)484-6063	239,659,587	224,853,294	14,806,293	46,027	DI LI
LIBERTY INS CORP	IL	42404	(617)357-9500	1,641,011,393	1,382,831,422	258,179,971	7,428,560	CW MT PI VE
LIBERTY INS UNDERWRITERS INC.	NY	19917	(212)208-4200	115,988,754	54,095,683	61,893,071	3,140,242	CI MT PI SU VE
LIBERTY LIFE ASSURANCE CO OF BOSTON	MA	65315	(603)749-2600	8,228,430,361	7,925,810,934	302,619,427	6,039,025	DI LI VL
LIBERTY LIFE INS CO	SC	65323	(803)268-8111	1,572,075,098	1,274,049,319	298,025,779	1,930,181	DI LI
LIBERTY MUTUAL FIRE INS CO	MA	23035	(617)357-9500	2,776,956,791	2,123,551,493	653,405,298	93,371,977	CW DI MT PI SU VE
LIBERTY MUTUAL INS CO	MA	23043	(617)357-9500	24,355,248,475	16,928,697,913	7,426,550,562	12,389,924	CW DI MT PI SU VE
LIBERTY NATIONAL LIFE INS CO	AL	65331	(205)325-2722	4,340,420,773	3,897,005,264	443,415,509	3,100,155	DI LI
LIBERTY PERSONAL INS CO	MI	11746	(617)357-9500	47,882,264	682,873	47,199,391	0	CI DI MT PI SU VE
LIFE INS CO OF GEORGIA	GA	65471	(770)980-5100	1,914,821,700	1,804,715,548	110,106,152	101,384	DILI
LIFE INS CO OF NORTH AMERICA	PA	65498	(215)761-6853	5,321,939,592	4,661,638,456	660,301,137	9,968,741	DILI
LIFE INS CO OF THE SOUTHWEST	TX	65528	(214)638-7100	4,043,196,912	3,823,880,477	219,316,435	15,976,369	DI LI VA VL

CO = COMPANY CORP = CORPORATION INS = INSURANCE RRG = RISK RETENTION GROUP
CI = CASUALTY CP = CAPTIVE INSURER CW = CASUALTY WITH WORKERS' COMPENSATION DI = DISABILITY DS = DENTAL SERVICE
HC = HEALTH CARE SERVICES ORGANIZATION HS = HOSPITAL SERVICE LC = LIFE CARE PROVIDER LP = LIFE CARE PROVICER PROVISIONAL PERMIT
LI = LIFE LR = LIFE AND DISABILITY REINSURANCE MG = MORTGAGE GUARANTY MR = MECHANICAL REIMBURSEMENT REINSURANCE MS = MEDICAL SERVICE
RG = DOMESTIC RISK RETENTION GROUP
SU = SURETY TI = TITLE UR = UNAFFILIATED CREDIT LIFE AND DISABILITY REINSURANCE VA = VARIABLE ANNUITY
VE = VEHICLE VL = VARIABLE LIFE

Financial information is as of 12/31/2004 unless alternative fiscal year end is indicated.
† Fiscal year financial information due August 1 or November 1, 2005 pursuant to A.R.S. § 20-1083.
‡ Financial information was not required during this period or is not available due to regulatory action or notification of merger or withdrawal.

^{*} DBA (Doing Business As)
** Life Care Facility

NAME	DOMICILE	NAIC #	TELEPHONE	ASSETS	LIABILITIES	CAPITAL & SURPLUS	ARIZONA PREMIUMS	AUTHORIZED LINES
LIFECARE ASSURANCE CO	AZ	91898	(818)887-4436	239,056,633	208,954,341	30,102,292	0	DI LI
LIFERE INS CO	TX	66613	(210)357-1000	14,216,896	5,762,657	8,454,239	0	DI LI
LIFEWISE ASSURANCE CO	WA	94188	(425)918-4000	62,521,073	31,478,458	31,042,615	21,033	DI LI
LIFEWISE HEALTH PLAN OF ARIZONA, INC.	WA	65105	(480)425-2300	13,416,156	9,139,507	4,276,649	2,292,053	DILI
LINCOLN BENEFIT LIFE CO	NE	65595	(847)402-5000	2,683,302,879	2,427,831,652	255,471,227	86,103,952	DI LI VA VL
LINCOLN DIRECT LIFE INS CO.	NE	65668	(402)423-7191	157,005,878	133,784,542	23,221,336	425,583	DILI
LINCOLN GENERAL INS CO	PA	33855	(717)757-0000	513,450,626	353,070,044	160,380,582	12,851,085	CW MT PI SU VE
LINCOLN HERITAGE LIFE INS CO	IL	65927	(602)957-1650	485,846,206	413,216,980	72,629,226	2,092,341	DILI
LINCOLN MEMORIAL LIFE INS CO	TX	69833	(512)328-0075	91,937,517	81,024,860	10,912,656	838,241	DI LI
LINCOLN MUTUAL LIFE AND CASUALTY INS CO	ND	65641	(800)325-6915	32,413,050	23,101,947	9,311,103	4,842	DILI
LINCOLN NATIONAL LIFE INS CO, THE	IN	65676	(219)455-2000	87,081,133,226	84,119,941,507	2,961,191,719	186,894,243	DI LI VA VL
LINCOLNWAY LIFE INS CO	AZ		(847)572-6864	Fir	nancial Information	n Not Available	†	UR
LIVINGSTON LIFE INS CO	AZ		(602)254-5866	Fir	nancial Informatio	n Not Available	†	UR
LM GENERAL INS CO	DE	36447	(617)357-5900	28,325,261	13,950,458	14,374,803	8,592,083	CI DI MT PI VE
LM INS CORP	IA	33600	(617)357-9500	61,203,170	43,941,975	17,261,195	186,353	CW DI MT PI SU VE
LM PERSONAL INS CO	DE	36439	(617)357-9500	19,481,622	4,315,427	15,166,195	105,454	CW DI MT PI VE
LM PROPERTY AND CASUALTY INS CO	IN	32352	(617)357-5900	906,705,762	236,695,520	670,010,242	15,946,424	CW DI MT PI SU VE
LONDON LIFE REINSURANCE CO	PA	76694	(215)542-7200	849,796,747	781,780,582	68,016,164	0	DILI
LONG LIFE INS CO	AZ	74047	(602)957-4647	Fir	nancial Informatio	n Not Available	‡	SUSPENDED
LOYAL AMERICAN LIFE INS CO	ОН	65722	(800)633-6752	501,782,702	407,682,070	94,100,632	1,749,244	DILI
LOYAL CHRISTIAN BENEFIT ASSOCIATION	PA	56758	(814)453-4331	136,866,135	129,852,496	7,013,639	117,448	LI
LP CAPTIVE, INC.	AZ			Fi	inancial Informati	on Not Available)	СР
LUMBER MUTUAL INS CO	MA	14435	(508)872-8111	54,387,433	47,742,122	6,645,313	0	REHABILITATION
LUMBERMENS MUTUAL CASUALTY CO	IL	22977	(708)320-2000	3,776,440,507	3,605,005,627	171,434,880	(287,491)	CW DI MT PI SU VE
LUMBERMEN'S UNDERWRITING ALLIANCE	MO	23108	(561)994-1900	352,451,035	265,207,904	87,243,131	682,540	CW MT PI SU VE
LYNDON PROPERTY INS CO	MO	35769	(636)536-5600	393,909,119	234,581,276	159,327,843	5,022,596	CI DI MT PI SU VE
M & I INS CO OF ARIZONA, INC.	AZ	98981	(414)298-2933	5,201,078	1,581,376	3,619,702	0	LR
M&T LIFE INS CO	AZ	91111	(602)254-5866	33,224,422	11,295,280	21,929,140	0	LR
MADISON NATIONAL LIFE INS CO, INC.	WI	65781	(608)238-2691	601,350,537	465,668,592	135,681,948	852,872	DI LI
MAGELLAN LIFE INS CO	DE	97292	(314)387-5602	5,356,400	873,918	4,482,482	0	DILI
MAJESTIC INS CO	CA	42269	(415)777-5557	157,872,298	121,159,588	36,712,710	0	CW
MAMSI LIFE AND HEALTH INS CO	MD	60321	(301)309-2863	210,229,849	101,889,093	108,340,756	0	DI LI
MANHATTAN LIFE INS CO, THE	NY	65870	(713)529-0045	350,442,258	310,394,402	40,047,856	219,038	DILI
MANHATTAN NATIONAL LIFE INS CO	IL	67083	(317)817-4600	275,648,924	232,682,566	42,966,358	572,042	DILI
MANUFACTURERS ALLIANCE INS CO	PA	36897	(610)397-5000	186,247,311	131,427,002	54,820,309	59,525	CW DI MT PI SU VE
MANUFACTURERS LIFE INS CO (U.S.A.), THE	MI	65838	(416)926-0100	73,775,899,932	72,610,974,796	1,164,925,136	232,546,446	DI LI VA VL
MANUFACTURERS LIFE INS CO OF AMERICA, THE	MI	87793	(416)926-0100	8,464,489	232,690	8,231,799	0	DI LI VA VL
MANULIFE INS CO	DE	93610	(617)572-6000	561,586,898	445,620,085	115,966,813	55,056	DI LI VL
MARATHON FINANCIAL INS CO, INC. A RRG	SC	11117	(618)628-3090	9,535,771	7,613,232	1,922,539	0	CI
MARKEL AMERICAN INS CO	VA	28932	(804)527-2700	351,073,402	269,758,708	81,314,694	6,121,889	CI MT PI VE
Company Names: CO = COMPANY COPP = COPPOPATION I	NC INCUDANCE	DDC F	NCK DETENTION (SPOUR				

CO = COMPANY CORP = CORPORATION INS = INSURANCE RRG = RISK RETENTION GROUP
CI = CASUALTY CP = CAPTIVE INSURER CW = CASUALTY WITH WORKERS' COMPENSATION DI = DISABILITY DS = DENTAL SERVICE
HC = HEALTH CARE SERVICES ORGANIZATION HS = HOSPITAL SERVICE LC = LIFE CARE PROVIDER LP = LIFE CARE PROVICER PROVISIONAL PERMIT
LI = LIFE LR = LIFE AND DISABILITY REINSURANCE MG = MORTGAGE GUARANTY MR = MECHANICAL REIMBURSEMENT REINSURANCE MS = MEDICAL SERVICE
RG = DOMESTIC RISK RETENTION GROUP
SU = SURETY TI = TITLE UR = UNAFFILIATED CREDIT LIFE AND DISABILITY REINSURANCE VA = VARIABLE ANNUITY
VE = VEHICLE VL = VARIABLE LIFE

Financial information is as of 12/31/2004 unless alternative fiscal year end is indicated.
† Fiscal year financial information due August 1 or November 1, 2005 pursuant to A.R.S. § 20-1083.
‡ Financial information was not required during this period or is not available due to regulatory action or notification of merger or withdrawal.

^{*} DBA (Doing Business As)
** Life Care Facility

NAME	DOMICILE	NAIC #	TELEPHONE	ASSETS	LIABILITIES	CAPITAL & SURPLUS	ARIZONA PREMIUMS	AUTHORIZED LINES
MARKEL INS CO	IL	38970	(800)431-1270	485,034,573	364,790,079	120,244,494	2,032,504	CW DI MT PI SU VE
MARMID LIFE INS CO	AZ	92851	(602)200-6900	13,628,064	1,106,784	12,521,280	0	DI LI
MARQUETTE INDEMNITY & LIFE INS CO	AZ	87394	(602)254-5866	10,950,835	5,241,978	5,708,857	0	DILI
MARQUETTE NATIONAL LIFE INS CO	TX	71072	(407)628-1776	7,239,945	498,583	6,741,362	0	DI LI
MARYLAND CASUALTY CO	MD	19356	(847)605-6000	417,137,564	45,378,862	371,758,702	12,061,396	CW DI MT PI SU VE
MASSACHUSETTS BAY INS CO	NH	22306	(508)853-7200	22,778,562	40,048	22,738,514	83,801	CW MT PI VE
MASSACHUSETTS MUTUAL LIFE INS CO	MA	65935	(413)788-8411	95,586,708,231	89,296,534,206	6,290,174,025	70,569,662	DI LI VA VL
MAXICARE LIFE AND HEALTH INS CO	MO	11997	Name change	ed 5/18/04, now kr	nown as CATERP	ILLAR LIFE INS	со	
MAYFLOWER INS CO, LTD., THE	SC	22152	(312)822-5000	25,705,269	113,578	25,591,691	0	CW DI MT PI SU VE
MAYFLOWER NATIONAL LIFE INS CO	IN	87750	(504)561-7700	220,419,112	174,458,787	45,960,325	784,228	DILI
MBIA INS CORP. OF ILLINOIS	IL	23825	(914)273-4545	171,510,311	964,362	170,545,949	0	CI MT SU
MBIA INS CORP	NY	12041	(914)273-4545	10,355,998,661	6,910,772,505	3,445,226,156	3,992,376	SU
MCCARTHY LIFE INS CO	AZ		(847)572-6864	Fir	nancial Informatio	n Not Available	†	UR
MEDAMERICA INS CO	PA	69515	(412)919-8114	276,895,375	255,676,448	21,218,927	327,835	DILI
MEDAMERICA MUTUAL RRG, INC.	HI	26257	(510)286-7709	22,397,458	13,574,732	8,822,726	0	CI
MEDCO CONTAINMENT LIFE INS CO	PA	63762	(201)269-3400	40,563,870	1,575,748	38,988,122	0	DILI
MEDICAL ASSURANCE CO, INC., THE	AL	33391	(205)877-4400	1,391,536,612	1,114,628,009	276,908,603	0	CI
MEDICAL INS EXCHANGE OF CALIFORNIA	CA	32433	(510)428-9411	312,238,351	212,495,152	99,743,199	0	CI
MEDICAL MANAGEMENT CAPTIVE INS CO	AZ			Fi	nancial Informati	on Not Available)	СР
MEDICAL PROTECTIVE CO, THE	IN	11843	(219)485-9622	2,172,578,737	1,661,757,151	510,821,586	12,251,369	CI
MEDICAL SAVINGS INS CO	IN	74217	(317)329-8222	56,830,064	48,413,247	8,416,817	5,675,789	DILI
MEDICO LIFE INS CO	NE	71471	(402)391-6900	136,678,131	120,456,935	16,221,194	773,007	DILI
MEDMARC CASUALTY INS CO	VT	22241	(703)273-1995	93,290,414	57,185,097	36,105,317	896,409	CI MT SU VE
MEGA LIFE AND HEALTH INS CO, THE	OK	97055	(817)255-3100	1,269,139,851	961,612,461	307,527,390	27,990,304	DILI
MELLO LIFE INS CO, THE	AZ		(847)572-6864	Fir	nancial Informatio	n Not Available	t	UR
MEMBER SERVICE LIFE INS CO	OK	88420	(918)560-3200	39,598,429	12,275,363	27,323,066	0	DILI
MEMBERS LIFE INS CO	WI	86126	(608)238-5851	807,112,686	760,498,706	46,613,978	26,052	DILI
MEMBERSELECT INS CO	MI	21229	(313)336-1234	206,974,382	88,526,739	118,447,643	0	CI MT PI SU VE
MEMORIAL CAPTIVE INS CO	AZ			Fi	nancial Informati	on Not Available)	СР
MENAPACHE LIFE INS CO	AZ		(480)607-1602	Fir	nancial Informatio	n Not Available	†	UR
MENDAKOTA INS CO	MN	22454	(651)688-4100	21,324,446	12,405,192	8,919,254	0	CW MT PI SU VE
MENDOTA INS CO	MN	33650	(651)688-4100	96,623,392	60,653,152	35,970,240	3,888,302	CI MT PI VE
MENLO LIFE INS CO	AZ	71749	(714)429-2610	Fir	nancial Informatio	n Not Available	‡	SUSPENDED
MENNONITE MUTUAL AID ASSOCIATION	IN	57991	(219)533-9511	306,412,066	232,138,567	74,273,499	330,506	DILI
MENTAL HEALTH RRG, INC.	VT	44237	(802)860-1958	12,556,212	7,638,994	4,917,218	308,834	CI
MERASTAR INS CO	TN	31968	(423)296-7400	105,090,202	83,266,798	21,823,404	989,392	CI MT PI VE
MERCANTILE LIFE INS CO	AZ		(602)439-4322	Fir	nancial Informatio	n Not Available	t	UR
MERCHANTS BONDING CO (MUTUAL)	IA	14494	(515)243-8171	53,240,634	16,287,870	36,952,764	3,453,069	CISU
MERCURY CASUALTY CO	CA	11908	(323)937-1060	1,992,835,747	840,688,586	1,152,147,161	9,032,197	CI MT PI VE
MERIDIAN CITIZENS MUTUAL INS CO	IN	10502	(317)931-7000	23,615,453	13,047,983	10,567,470	0	CI MT PI VE

CO = COMPANY CORP = CORPORATION INS = INSURANCE RRG = RISK RETENTION GROUP
CI = CASUALTY CP = CAPTIVE INSURER CW = CASUALTY WITH WORKERS' COMPENSATION DI = DISABILITY DS = DENTAL SERVICE
HC = HEALTH CARE SERVICES ORGANIZATION HS = HOSPITAL SERVICE LC = LIFE CARE PROVIDER LP = LIFE CARE PROVICER PROVISIONAL PERMIT
LI = LIFE LR = LIFE AND DISABILITY REINSURANCE MG = MORTGAGE GUARANTY MR = MECHANICAL REIMBURSEMENT REINSURANCE MS = MEDICAL SERVICE
RG = DOMESTIC RISK RETENTION GROUP
SU = SURETY TI = TITLE UR = UNAFFILIATED CREDIT LIFE AND DISABILITY REINSURANCE VA = VARIABLE ANNUITY
VE = VEHICLE VL = VARIABLE LIFE

Financial information is as of 12/31/2004 unless alternative fiscal year end is indicated.
† Fiscal year financial information due August 1 or November 1, 2005 pursuant to A.R.S. § 20-1083.
‡ Financial information was not required during this period or is not available due to regulatory action or notification of merger or withdrawal.

^{*} DBA (Doing Business As)
** Life Care Facility

NAME	DOMICILE	NAIC #	TELEPHONE	ASSETS	LIABILITIES	CAPITAL & SURPLUS	ARIZONA PREMIUMS	AUTHORIZED LINES
MERIDIAN CITIZENS SECURITY INS CO	IN	26654	Name change	ed 8/12/04, now ki	nown as GREAT N	IORTHWEST IN	S CO	
MERIDIAN SECURITY INS CO	IN	23353	(317)931-7000	150,438,619	82,342,160	68,096,459	0	CI MT PI VE
MERIT LIFE INS CO	IN	65951	(812)424-8031	1,024,135,760	410,633,435	613,502,325	1,785,974	DI LI
MERRILL LYNCH LIFE INS CO	AR	79022	(609)274-6900	14,320,158,984	14,035,393,543	284,765,441	16,223,817	DI LI VA VL
METLIFE INVESTORS INS CO	MO	93513	(949)717-6536	8,480,255,618	8,297,813,499	182,442,119	28,821,943	DI LI VA VL
METLIFE INVESTORS USA INS CO	DE	61050	(813)801-2100	14,589,557,733	14,208,007,426	381,550,307	49,292,930	DI LI VA VL
METROPOLITAN CASUALTY INS CO	RI	40169	(401)827-2563	42,386,993	1,062,754	41,324,239	19,257,376	CI MT PI VE
METROPOLITAN DIRECT PROPERTY AND CASUALTY INS CO.	RI	25321	(401)827-2400	25,572,518	3,685,789	21,886,729	3,023,861	CI DI MT PI SU VE
METROPOLITAN GENERAL INS CO	RI	39950	(401)827-2400	27,211,421	754,844	26,456,576	2,666,998	CI PI VE
METROPOLITAN GROUP PROPERTY AND CASUALTY INS CO.	RI	34339	(401)827-2563	364,497,788	165,856,571	198,641,215	21,158,569	CI DI MT PI VE
METROPOLITAN LIFE INS CO	NY	65978	(813)801-2100	244,236,104,468	235,431,609,605	8,804,494,863	494,733,735	DI LI VA VL
METROPOLITAN PROPERTY AND CASUALTY INS CO	RI	26298	(401)827-2563	5,192,195,854	3,317,197,053	1,874,998,801	10,356,995	CI DI MT PI SU VE
METROPOLITAN TOWER LIFE INS CO	DE	97136	(212)578-2211	6,537,902,128	5,342,721,621	1,195,180,507	2,390,485	DILI
MGA INS CO, INC.	TX	40150	(817)336-2500	43,184,748	25,624,372	17,560,376	1,272,169	CI MT PI SU VE
MGIC ASSURANCE CORP	WI	22594	(414)347-6410	8,683,483	67,382	8,616,101	0	CI
MGIC CREDIT ASSURANCE CORP	WI	10682	(414)347-6480	47,744,749	12,207,482	35,537,267	0	MG
MGIC INDEMNITY CORP	WI	18740	(414)347-6410	21,317,083	429,733	20,887,350	2,807	MG
MHN REINSURANCE CO OF ARIZONA	AZ	89429	(415)491-7200	8,609,099	6,171,743	2,437,356	0	LR
MIAMI VALLEY INS CO, THE	AZ	93793	(414)454-6818	11,470,401	7,377,893	4,092,508	0	LR
MIC GENERAL INS CORP	MI	38660	(314)493-8000	69,081,551	54,691,891	14,389,660	1,825,842	CI DI MT PI SU VE
MIC LIFE INS CORP	DE	85561	(248)263-6900	17,589,788	2,780,218	14,809,570	8,899	DI LI
MIC PROPERTY AND CASUALTY INS CORP	MI	38601	(248)263-6909	372,621,054	320,301,044	52,320,011	181,925	CW MT PI SU VE
MICHIGAN MILLERS MUTUAL INS CO	MI	14508	(517)482-6211	282,670,590	170,676,748	111,993,842	0	CI MT PI SU VE
MID AMERICA INS CO	AZ	89869	(602)957-4647	8,564,760	3,214,165	5,350,595	0	LR
MIDAMERICA LIFE INS CO	NE	67679	(402)496-8000	8,770,095	240,273	8,529,822	0	DI LI
MID-CENTURY INS CO	CA	21687	(323)932-3200	2,900,573,177	2,342,212,461	558,360,716	80,917,884	CW DI MT PI SU VE
MID-CONTINENT CASUALTY CO	OK	23418	(918)587-7221	621,512,409	443,223,510	178,288,899	1,002,997	CI MT PI SU VE
MID-CONTINENT PREFERRED LIFE INS CO	OK	66001	(972)484-6063	5,380,754	2,261,444	3,119,310	0	REHABILITATION
MIDDLESEX INS CO	WI	23434	(715)346-6000	529,668,970	364,016,491	165,652,482	293,337	CW DI MT PI SU VE
MIDLAND NATIONAL LIFE INS CO	IA	66044	(605)335-5700	16,123,539,373	15,312,360,635	811,178,738	133,033,080	DI LI VA VL
MID-SOUTH INS CO	NE	79987	(402)496-8000	22,420,224	2,080,260	20,339,964	18,651	DLLI
MID-STATES LIFE INS CO	AZ		(847)572-6864	Fir	nancial Informatio	n Not Available	†	UR
MIDSTATES REINSURANCE CORP	IL	20451	(937)428-6218	152,462,283	95,342,195	57,120,087	0	SUSPENDED
MIDWEST EMPLOYERS CASUALTY CO	DE	23612	(636)449-7000	227,301,111	114,912,970	112,388,141	2,342,032	CW SU
MIDWEST INS GROUP, INC., A RRG	AZ	11999		2,725,708	1,700,794	1,024,914	0	RG
MID-WEST NATIONAL LIFE INS CO OF TENN.	TN	66087	(817)255-3100	433,581,096	292,640,004	140,941,092	11,359,952	DILI
MIDWEST PROVIDER INS CO, RRG, INC.	AZ	12147		720,679	220,341	500,338	0	RG
MIDWEST SECURITY LIFE INS CO	WI	79480	(608)783-7130	113,462,792	57,189,063	56,273,729	0	DILI
MIDWESTERN UNITED LIFE INS CO	IN	66109	(770)980-5100	259,117,117	175,541,840	83,575,277	86,475	DILI
MII LIFE, INCORPORATED	MN	61522	(651)662-8000	82,990,660	37,469,364	45,521,296	240,040	DI LI
Authorized Lines: CI = CASUALTY CP = CAPTIVE INSURER CW = HC = HEALTH CARE SERVICES ORGANIZATION LI = LIFE LIFE AND DISABILITY REINSURAN MT = MARINE AND TRANSPORTATION OS = OPTON TRANSPORTATION OS = O	HS = HOSPITAL CE MG = MC TOMETRIC SER	ITH WORKI SERVICE ORTGAGE (RVICE P	LC = LIFE CAF GUARANTY M D = PREPAID DEI	TION DI = DISAB RE PROVIDER LP R = MECHANICAL R	= LIFE CARE PRO\ EIMBURSEMENT RI PROPERTY PL =	/ICER PROVISION EINSURANCE N PREPAID LEGAL		

Financial information is as of 12/31/2004 unless alternative fiscal year end is indicated.
† Fiscal year financial information due August 1 or November 1, 2005 pursuant to A.R.S. § 20-1083.
‡ Financial information was not required during this period or is not available due to regulatory action or notification of merger or withdrawal.

^{*} DBA (Doing Business As)
** Life Care Facility

NAME	DOMICILE	NAIC #	TELEPHONE	ASSETS	LIABILITIES	CAPITAL & SURPLUS	ARIZONA PREMIUMS	AUTHORIZED LINES
MILBANK INS CO	SD	41653	(614)464-5000	376,892,694	258,791,076	118,101,618	0	CI DI MT PI SU VE
MILWAUKEE CASUALTY INS CO.	WI	26662	(262)207-8500	12,241,872	928,964	11,312,908	0	CI MT PI VE
MILWAUKEE INS CO	WI	14591	(262)207-8500	53,686,343	23,354,329	30,332,012	0	CI MT PI VE
MILWAUKEE SAFEGUARD INS CO	WI	40703	(262)207-8500	13,423,298	1,828,071	11,595,227	15,572	CI MT PI VE
MINNESOTA LAWYERS MUTUAL INS CO	MN	42234	(612)341-4530	77,640,967	33,706,436	43,934,530	336,303	CI
MINNESOTA LIFE INS CO	MN	66168	(651)665-3500	20,014,427,919	18,594,979,164	1,419,448,755	38,763,926	DI LI VA VL
MINNETONKA LIFE INS CO	AZ		(847)572-6864	Fir	nancial Informatio	n Not Available	†	UR
MISSISSIPPI VALLEY LIFE INS CO	AZ	75396	(602)254-5866	6,531,805	268,394	6,263,411	0	LR
MITSUI SUMITOMO INS CO OF AMERICA	NY	20362	(908)604-2900	621,451,129	489,585,915	131,865,214	1,375,462	CW DI MT PI SU VE
MITSUI SUMITOMO INS USA INC.	NY	22551	(908)604-2900	92,166,731	53,562,845	38,603,886	679,890	CW MT PI SU VE
MMA INS CO	IN	74209	(219)533-9511	17,242,975	6,561,514	10,681,460	0	DILI
MML BAY STATE LIFE INS CO	СТ	70416	(413)788-8411	4,307,213,112	4,084,691,223	222,521,889	1,971,308	DI LI VA VL
MOBILE USA INS CO	FL	32760	(727)546-8911	84,033,103	61,568,812	22,464,291	(358)	CI PI
MODERN LIFE INS CO OF ARIZONA, INC.	AZ	88226	(513)943-7200	1,665,414	418,548	1,246,866	0	LR
MODERN SERVICE INS CO	MN	23655	(651)631-7000	26,202,110	5,683,559	20,518,551	0	CI MT PI VE
MODERN WOODMEN OF AMERICA	IL	57541	(309)786-6481	6,928,588,203	6,026,241,393	902,346,811	3,809,381	VA DI LI VL
MONARCH LIFE INS CO	MA	66265	(413)784-2000	1,010,615,830	998,792,491	11,823,339	418,011	REHABILITATION
MONITOR LIFE INS CO OF NEW YORK	NY	81442	(315)797-5200	9,779,890	3,851,094	5,928,798	25,470	DI LI
MONTEREY INS CO	CA	23540	(831)649-1155	40,236,940	25,741,774	14,495,164	500,736	CI MT PI VE
MONTGOMERY WARD INS CO	IL	32077	Name change	ed 4/1/04, now kno	own as HERITAGE	E CASUALTY IN	'S CO	
MONUMENTAL GENERAL CASUALTY CO	MD	31232	(410)685-5500	7,946,981	151,849	7,795,132	25,000	CI
MONUMENTAL LIFE INS CO	MD	66281	(410)685-2900	19,261,229,829	18,324,527,227	936,702,602	26,862,859	DI LI
MONY LIFE INS CO	NY	66370	(212)314-5648	11,019,419,361	10,188,533,542	830,885,819	4,929,402	DI LI VA VL
MONY LIFE INS CO OF AMERICA	AZ	78077	(212)314-3813	6,362,551,518	6,131,061,365	231,490,153	10,810,541	DI LI VA VL
MORTGAGE GUARANTY INS CORP	WI	29858	(414)347-6480	7,022,545,443	5,245,740,238	1,776,805,205	38,660,496	MG
MOTOR CLUB OF IOWA INS CO	IA	11983	(319)332-7400	28,924,459	2,121,752	26,802,707	0	DI
MOTORS INS CORP	MI	22012	(248)263-6900	7,780,726,586	5,706,939,655	2,073,786,931	855,919	PI SU VE
MOTORSPORT LIFE INS CO	AZ		(847)572-6864	Fir	nancial Informatio	n Not Available	t	UR
MOUNTAIN LIFE INS CO	TN	80020	(423)970-2800	12,295,026	8,919,478	3,375,548	0	DI LI
MOUNTAIN NATIONAL LIFE INS CO	AZ		(602)254-5866	Fir	nancial Informatio	n Not Available	t	UR
MOUNTAIN WEST FARM BUREAU MUTUAL INS CO	WY	29440	(307)745-4835	266,315,181	131,511,853	134,803,329	1,908,684	CI PI VE
MSIIL CAPTIVE INS CO FY Ending 11/30	0/2004 AZ			Fi	inancial Informati	on Not Available	9	СР
MTL INS CO	IL	66427	(630)990-1000	1,177,404,466	1,080,762,212	96,642,254	1,283,774	DI LI VL
MUNICH AMERICAN REASSURANCE CO	GA	66346	(770)394-5665	3,344,700,563	2,848,921,399	495,779,164	0	DILI
MUTUAL INS CO OF ARIZONA	AZ	32832	(602)956-5276	670,621,385	435,399,592	235,221,794	150,289,250	CI
MUTUAL OF AMERICA LIFE INS CO	NY	88668	(212)224-1600	11,486,923,257	10,810,206,734	676,716,523	4,037,528	DI LI VA VL
MUTUAL OF ENUMCLAW INS CO	WA	14761	(800)366-5551	481,762,981	320,289,916	161,473,065	0	CI MT PI VE
MUTUAL OF OMAHA INS CO	NE	71412	(402)342-7600	4,012,021,304	2,274,172,588	1,737,848,716	32,239,081	DILI
MUTUAL PROTECTIVE INS CO	NE	31119	(402)391-6900	277,619,012	256,143,624	21,475,387	3,381,638	DI
MUTUAL SERVICE LIFE INS CO	MN	66419	(651)631-7000	371,460,457	327,820,648	43,639,809	90,632	DI LI VA

CO = COMPANY CORP = CORPORATION INS = INSURANCE RRG = RISK RETENTION GROUP
CI = CASUALTY CP = CAPTIVE INSURER CW = CASUALTY WITH WORKERS' COMPENSATION DI = DISABILITY DS = DENTAL SERVICE
HC = HEALTH CARE SERVICES ORGANIZATION HS = HOSPITAL SERVICE LC = LIFE CARE PROVIDER LP = LIFE CARE PROVICER PROVISIONAL PERMIT
LI = LIFE LR = LIFE AND DISABILITY REINSURANCE MG = MORTGAGE GUARANTY MR = MECHANICAL REIMBURSEMENT REINSURANCE MS = MEDICAL SERVICE
RG = DOMESTIC RISK RETENTION GROUP
SU = SURETY TI = TITLE UR = UNAFFILIATED CREDIT LIFE AND DISABILITY REINSURANCE VA = VARIABLE ANNUITY
VE = VEHICLE VL = VARIABLE LIFE

Financial information is as of 12/31/2004 unless alternative fiscal year end is indicated.
† Fiscal year financial information due August 1 or November 1, 2005 pursuant to A.R.S. § 20-1083.
‡ Financial information was not required during this period or is not available due to regulatory action or notification of merger or withdrawal.

^{*} DBA (Doing Business As)
** Life Care Facility

NAME	DOMICILE	NAIC #	TELEPHONE	ASSETS	LIABILITIES	CAPITAL & SURPLUS	ARIZONA A	AUTHORIZED LINES
NATIONAL ALLIANCE INS CO	MO	30945	(314)493-8000	27,331,624	6,351,724	20,979,900	(301)	CI MT PI VE
NATIONAL AMERICAN INS CO	OK	23663	(405)258-4262	127,510,366	86,052,177	41,458,189	617,398	CW MT PI SU VE
NATIONAL AMERICAN INS CO OF CALIFORNIA	CA	23671	(562)279-1300	58,629,575	41,690,503	16,939,079	(1,992)	CW MT PI SU VE
NATIONAL BENEFIT LIFE INS CO	NY	61409	(212)615-7500	781,393,729	485,991,355	295,402,374	453,957	DILI
NATIONAL CASUALTY CO	WI	11991	(480)365-4000	98,918,852	5,868,895	93,049,957	3,452,463	CI DI MT PI SU VE
NATIONAL CATHOLIC RRG, INC., THE	VT	10083	(802)651-3351	63,283,080	26,167,853	37,115,227	0	CI
NATIONAL CONTINENTAL INS CO	NY	10243	(440)461-5000	102,385,823	58,982,911	43,402,912	2,031,206	CI DI MT PI SU VE
NATIONAL FARMERS UNION LIFE INS CO	TX	66540	(816)391-2000	305,783,162	265,862,417	39,920,745	161,352	DILI
NATIONAL FARMERS UNION PROPERTY AND CASUALTY CO	CO	16217	(303)337-5500	288,439,690	197,534,651	90,905,039	205,605	CW DI MT PI SU VE
NATIONAL FINANCIAL INS CO	TX	90956	(817)878-3300	13,347,371	11,689,309	1,658,061	158,442	DILI
NATIONAL FIRE AND INDEMNITY EXCHANGE	MO	15679	(314)832-1118	14,622,869	7,515,672	7,107,196	148,754	CI MT PI
NATIONAL FIRE INS CO OF HARTFORD	СТ	20478	(312)822-5000	159,635,925	408,829	159,227,096	3,125,886	CW DI MT PI SU VE
NATIONAL FOUNDATION LIFE INS CO	TX	98205	(817)878-3300	48,645,649	39,638,789	9,006,860	301,872	DI LI
NATIONAL FRATERNAL SOCIETY OF THE DEAF	IL	57576	(217)789-7429	Fir	nancial Information	on Not Available	‡	SUSPENDED
NATIONAL GENERAL ASSURANCE CO	MO	42447	(314)493-8000	48,091,895	39,277,132	8,814,763	10,982,601	CI MT PI VE
NATIONAL GENERAL INS CO	MO	23728	(314)493-8000	130,278,168	93,025,666	37,252,501	7,219,079	CI PI VE
NATIONAL GRANGE MUTUAL INS CO	NH	14788	(603)352-4000	723,120,585	364,813,259	358,307,326	0	CI PI SU
NATIONAL GUARANTY INS CO	AZ	12068	(505)471-1133	2,024,818	759,177	1,265,641	20,894	CI DI MT PI SU VE
NATIONAL GUARDIAN LIFE INS CO	WI	66583	(608)257-5611	1,295,290,809	1,159,996,741	135,294,069	10,493,640	DI LI
NATIONAL HEALTH INS CO	TX	82538	(817)640-1900	33,815,753	22,447,589	11,368,164	1,179,798	SUSPENDED
NATIONAL HEALTHCARE REINSURANCE CO	AZ	60080	(562)901-1026	1,927,336	1,721,243	206,093	0	LR
NATIONAL HOME INS. CO., A RRG	CO	44016	(303)368-7180	48,210,122	33,275,257	14,934,865	1,803,477	CI
NATIONAL INDEMNITY CO	NE	20087	(402)536-3000	50,959,623,242	23,734,864,403	27,224,758,839	9,939,988	CW DI MT PI SU VE
NATIONAL INDEPENDENT TRUCKERS INS. CO., A RRG	SC	11197	(843)579-2214	7,586,887	5,545,988	2,040,899	0	CIVE
NATIONAL INS ASSOCIATION	IN	27944	(617)357-9500	22,049,900	12,718,941	9,330,959	167,755	VE
NATIONAL INS UNDERWRITERS	AR	23736	(713)744-9695	6,478,240	497,238	5,981,002	0	CIVE
NATIONAL INTERSTATE INS CO	ОН	32620	(330)659-8900	297,898,153	205,774,025	92,124,127	5,645,354	CW MT PI SU VE
NATIONAL LIABILITY & FIRE INS CO	СТ	20052	(402)536-3000	654,764,359	375,952,135	278,812,224	3,887,100	CW MT PI VE
NATIONAL LIFE INS CO	VT	66680	(802)229-3333	7,584,802,277	7,042,365,660	542,436,617	14,025,409	DI LI VA VL
NATIONAL LLOYDS INS CO	TX	15474	(817)756-5531	135,325,973	63,611,339	71,714,634	303	CI PI VE
NATIONAL MUTUAL BENEFIT	WI	56073	(608)833-1936	229,413,719	205,801,174	23,612,545	87,764	DILI
NATIONAL PENN LIFE INS CO	AZ	70556	(602)254-5866	769,410	384,478	384,932	0	LR
NATIONAL PROTECTIVE LIFE INS CO	AZ	63347	(602)200-6900	1,844,615	365,373	1,479,242	0	LR
NATIONAL REINSURANCE CORP	DE	34835	(203)328-5000	1,065,840,451	343,747,967	722,092,484	0	CI DI MT PI SU
NATIONAL SECURITY LIFE AND ANNUITY CO	NY	85472	(877)446-6060	51,431,273	30,272,586	21,158,687	0	LI
NATIONAL SERVICE CONTRACT INS CO RRG, INC.	Н	10234	(703)812-8425	16,501,585	5,830,418	10,671,167	88,032	CI
NATIONAL SPECIALTY INS CO	TX	22608	(817)265-2000	17,037,119	7,856,885	9,180,234	3,305,294	CI MT PI VE
NATIONAL STATES INS CO	MO	60593	(314)878-0101	118,484,132	104,490,603	13,993,529	893,085	DI LI
NATIONAL SURETY CORP	IL	21881	(415)899-2817	465,097,020	321,975,260	143,121,760	5,986,748	CW DI MT PI SU VE
NATIONAL TEACHERS ASSOCIATES LIFE INS CO	TX	87963	(972)532-2100	105,994,136	89,023,217	16,970,919	19,184	DI LI

CO = COMPANY CORP = CORPORATION INS = INSURANCE RRG = RISK RETENTION GROUP
CI = CASUALTY CP = CAPTIVE INSURER CW = CASUALTY WITH WORKERS' COMPENSATION DI = DISABILITY DS = DENTAL SERVICE
HC = HEALTH CARE SERVICES ORGANIZATION HS = HOSPITAL SERVICE LC = LIFE CARE PROVIDER LP = LIFE CARE PROVICER PROVISIONAL PERMIT
LI = LIFE LR = LIFE AND DISABILITY REINSURANCE MG = MORTGAGE GUARANTY MR = MECHANICAL REIMBURSEMENT REINSURANCE MS = MEDICAL SERVICE
RG = DOMESTIC RISK RETENTION GROUP
SU = SURETY TI = TITLE UR = UNAFFILIATED CREDIT LIFE AND DISABILITY REINSURANCE VA = VARIABLE ANNUITY
VE = VEHICLE VL = VARIABLE LIFE

Financial information is as of 12/31/2004 unless alternative fiscal year end is indicated.
† Fiscal year financial information due August 1 or November 1, 2005 pursuant to A.R.S. § 20-1083.
‡ Financial information was not required during this period or is not available due to regulatory action or notification of merger or withdrawal.

^{*} DBA (Doing Business As)
** Life Care Facility

NAME	DOMICILE	NAIC #	TELEPHONE	ASSETS	LIABILITIES	CAPITAL & SURPLUS	ARIZONA /	AUTHORIZED LINES
NATIONAL TITLE INS OF NEW YORK INC.	NY	51020	(949)224-4700	15,547,849	10,222,857	5,324,992	0	TI
NATIONAL TRUST INS CO	TN	20141	(941)907-3224	29,442,044	21,400,085	8,041,959	0	CW MT PI SU VE
NATIONAL UNION FIRE INS CO OF PITTSBURGH, PA	PA	19445	(212)770-7000	26,389,125,641	17,835,161,461	8,553,964,180	83,879,248	CW DI MT PI SU VE
NATIONAL WESTERN LIFE INS CO	СО	66850	(512)836-1010	5,293,472,472	4,767,388,508	526,083,964	36,968,208	DILI
NATIONWIDE AFFINITY INS CO OF AMERICA	KS	26093	(614)249-7111	13,741,648	657,247	13,084,401	0	CW DI MT PI SU VE
NATIONWIDE AGRIBUSINESS INS CO	IA	28223	(515)508-3300	92,247,964	44,581,068	47,666,896	5,055,012	CW MT PI SU VE
NATIONWIDE ASSURANCE CO	WI	10723	(614)249-1545	70,630,528	3,977,672	66,652,856	1,611,615	VE
NATIONWIDE INS CO OF AMERICA	WI	25453	(515)508-4211	78,242,646	6,478,302	71,764,343	0	CI MT PI VE
NATIONWIDE LIFE AND ANNUITY CO OF AMERICA	DE	70750	(610)407-1717	1,052,411,277	997,878,585	54,532,692	3,290,383	DI LI VA VL
NATIONWIDE LIFE AND ANNUITY INS CO	ОН	92657	(614)249-8153	8,319,171,061	8,088,984,865	230,186,196	40,292,341	DI LI VA VL
NATIONWIDE LIFE INS CO	ОН	66869	(614)249-7111	90,735,077,068	88,344,058,505	2,391,018,563	185,065,902	DI LI VA VL
NATIONWIDE LIFE INS CO OF AMERICA	PA	68225	(610)407-1717	6,657,766,745	6,081,240,328	576,526,417	2,567,782	DI LI VL
NATIONWIDE MUTUAL FIRE INS CO	ОН	23779	(614)249-7111	4,279,315,119	2,788,575,879	1,490,739,240	5,941,962	CW DI MT PI SU VE
NATIONWIDE MUTUAL INS CO	ОН	23787	(614)249-7111	24,183,383,266	16,602,179,958	7,581,203,308	59,779,353	CW DI MT PI SU VE
NATIONWIDE PROPERTY AND CASUALTY INS CO	ОН	37877	(614)249-7111	25,961,535	397,826	25,563,709	3,460,164	CW DI MT PI SU VE
NAUTILUS INS CO	AZ	17370	(480)951-0905	664,627,840	463,346,538	201,281,302	23,694	CI MT PI SU VE
NAVIGATORS INS CO	NY	42307	(914)934-8999	804,920,727	569,359,417	235,561,311	1,635,510	CI DI MT PI SU VE
NCMIC INS CO	IA	15865	(515)313-4500	445,665,659	314,541,942	131,123,717	1,590,863	CI
NEFCO LIFE INS CO	AZ		(602)200-6900	Fir	nancial Informatio	n Not Available	t	UR
NETHERLANDS INS CO, THE	NH	24171	(617)357-9500	192,604,169	136,869,491	55,734,678	1,048,448	CI MT PI SU VE
NEVADA GENERAL INS CO	NV	10007	(702)367-9616	21,843,054	9,013,052	12,830,002	0	CI MT PI SU VE
NEW BREMEN LIFE INS CO	AZ		(602)254-5866	Fir	nancial Informatio	n Not Available	†	UR
NEW ENGLAND INS CO	СТ	21830	(617)526-8500	281,577,238	28,233,621	253,343,617	0	CI MT PI SU VE
NEW ENGLAND LIFE INS CO	MA	91626	(617)578-2000	10,034,091,644	9,661,714,853	372,376,791	41,532,487	DI LI VA VL
NEW ENGLAND REINSURANCE CORP	СТ	41629	(617)526-8500	124,408,743	16,570,913	107,837,829	0	CI MT PI SU VE
NEW ERA LIFE INS CO	TX	78743	(281)368-7200	202,245,023	168,630,447	33,614,576	36,490	DILI
NEW HAMPSHIRE INS CO	PA	23841	(212)770-7000	3,095,053,479	2,101,824,100	993,229,379	2,854,724	CW DI MT PI SU VE
NEW YORK LIFE AGENTS REINSURANCE CO	AZ	68723	(602)266-1166	13,384,227	5,674,317	7,709,910	0	LR
NEW YORK LIFE AND HEALTH INS CO	SC	97705	Name chang	ed 4/23/04, now kr	nown as DIRECT (GENERAL LIFE	INS CO	
NEW YORK LIFE INS AND ANNUITY CORP	DE	91596	(914)846-3883	56,282,521,849	54,273,676,448	2,008,845,401	86,708,233	DI LI VA VL
NEW YORK LIFE INS CO	NY	66915	(914)846-3883	101,303,785,470	91,596,003,209	9,707,782,261	67,850,149	DILI
NEW YORK MARINE AND GENERAL INS CO	NY	16608	(212)551-0600	530,150,656	363,140,486	167,010,170	193,807	CI MT PI
NEWPORT INS CO	AZ	24848	(714)553-0700	40,236,471	18,817,978	21,418,493	2,825,264	CI PI VE
NEWPORT MUTUAL INS RRG, INC.	HI	10967	(949)859-3722	4,089,123	2,773,833	1,315,290	620	CI
NGL AMERICAN LIFE INS CO	WI	97241	(608)257-5611	124,793,604	102,356,022	22,437,581	153,438	DILI
NIAGARA FIRE INS CO	DE	35106	(312)822-5000	56,291,905	397,279	55,894,626	0	CW DI MT PI SU VE
NICHIDO FIRE & MARINE INS. CO., LTD. (U.S. BRANCH), THE	NY	32301	Name change	ed 7/1/04, now kno	own as TNUS INS	СО		
NIPPON LIFE INS CO OF AMERICA	IA	81264	(212)682-3000	158,593,639	52,685,245	105,908,394	0	DI LI VA
NIPPONKOA INS CO, LIMITED (U.S. BRANCH)	JAPAN	27073	(212)405-1650	178,927,891	127,646,127	51,281,764	0	CW MT PI SU VE
NONPROFITS INS CO	MN	36684	Name chana	ed 7/1/04, now kno	own as RIVERPOI	RT INS CO		

CO = COMPANY CORP = CORPORATION INS = INSURANCE RRG = RISK RETENTION GROUP
CI = CASUALTY CP = CAPTIVE INSURER CW = CASUALTY WITH WORKERS' COMPENSATION DI = DISABILITY DS = DENTAL SERVICE
HC = HEALTH CARE SERVICES ORGANIZATION HS = HOSPITAL SERVICE LC = LIFE CARE PROVIDER LP = LIFE CARE PROVICER PROVISIONAL PERMIT
LI = LIFE LR = LIFE AND DISABILITY REINSURANCE MG = MORTGAGE GUARANTY MR = MECHANICAL REIMBURSEMENT REINSURANCE MS = MEDICAL SERVICE
RG = DOMESTIC RISK RETENTION GROUP
SU = SURETY TI = TITLE UR = UNAFFILIATED CREDIT LIFE AND DISABILITY REINSURANCE VA = VARIABLE ANNUITY
VE = VEHICLE VL = VARIABLE LIFE

Financial information is as of 12/31/2004 unless alternative fiscal year end is indicated.
† Fiscal year financial information due August 1 or November 1, 2005 pursuant to A.R.S. § 20-1083.
‡ Financial information was not required during this period or is not available due to regulatory action or notification of merger or withdrawal.

^{*} DBA (Doing Business As)
** Life Care Facility

NAME	DOMICILE	NAIC #	TELEPHONE	ASSETS	LIABILITIES	CAPITAL & SURPLUS	ARIZONA A	AUTHORIZED LINES
NORCAL MUTUAL INS CO	CA	33200	(415)397-9700	886,637,735	575,011,707	311,626,028	18,209	CI
NORGUARD INS CO	PA	31470	(800)673-2465	236,813,283	180,310,145	56,503,138	0	CW DI MT PI SU VE
NORLEN LIFE INS CO	AZ	75833	(602)254-5866	11,918,098	5,349,323	6,568,775	0	LR
NORTH AMERICAN CO FOR LIFE AND HEALTH INS	IL	66974	(312)648-7600	4,568,701,054	4,167,419,635	401,281,419	17,721,004	DI LI
NORTH AMERICAN ELITE INS CO	NH	29700	(603)644-6600	38,085,567	2,497,782	35,587,785	0	CW DI MT PI SU VE
NORTH AMERICAN NATIONAL LIFE INS CO	AZ	73750	(317)817-6100	6,126,838	53,308	6,073,531	0	LR
NORTH AMERICAN NATIONAL RE INS CO	AZ	60118	(303)709-2090	27,275,838	21,162,619	6,113,217	0	LR
NORTH AMERICAN SPECIALTY INS CO	NH	29874	(603)644-6600	285,042,566	99,750,293	185,292,273	5,779,774	CW DI MT PI SU VE
NORTH AMERICAN TITLE INS CO	CA	50130	(510)935-5599	38,278,044	22,352,202	15,925,842	6,664,787	Т
NORTH COAST LIFE INS CO	WA	67059	(509)838-4235	119,774,058	113,602,609	6,171,449	878,894	DIL
NORTH POINTE INS CO	MI	27740	(248)358-1171	124,722,354	92,041,756	32,680,598	0	CI MT P
NORTH RIVER INS CO	NJ	21105	(973)490-6600	844,850,943	540,477,032	304,373,911	521,905	CW DI MT PI SU VE
NORTH STAR REINSURANCE CORP	DE	22047	(203)328-5000	17,473,718	42,901	17,430,817	0	CW MT PI SU VE
NORTHBROOK INDEMNITY CO	IL	36455	(847)402-5000	97,583,070	302,665	97,280,405	4,213,001	CW DI MT PI SU VE
NORTHERN ASSURANCE CO OF AMERICA, THE	MA	38369	(617)725-6000	345,033,192	181,106,657	163,926,535	184,460	CW DI MT PI SU VE
NORTHERN INS CO OF NEW YORK	NY	19372	(215)864-4000	63,726,233	35,398,014	28,328,219	11,093,183	CW DI MT PI SU VE
NORTHLAND CASUALTY CO	MN	24031	(651)310-4100	98,781,611	72,738,843	26,042,768	95,422	CI MT PI VE
NORTHLAND INS CO	MN	24015	(651)310-4100	1,100,314,135	665,611,054	434,703,081	3,296,891	CI MT PI SU VE
NORTHWEST G.F. MUTUAL INS CO	SD	14885	(605)284-2683	9,424,925	4,482,872	4,942,053	0	CI PI VE
NORTHWESTERN LONG TERM CARE INS CO	WI	69000	(414)665-2510	114,430,891	59,087,162	55,343,729	706,119	DIL
NORTHWESTERN MUTUAL LIFE INS CO, THE	WI	67091	(414)271-1444	123,906,728,557	114,972,777,444	8,933,951,113	89,472,852	DI LI VA VL
NORTHWESTERN NATIONAL INS CO. OF MILWAUKEE, WI	WI	23914	(513)425-5899	74,388,972	121,149,130	(46,760,159)	0	SUSPENDED
NOVA CASUALTY CO	NY	42552	(716)856-3722	70,893,629	52,135,517	18,758,112	3,741,750	CI MT PI SU VE
NUTMEG LIFE INS CO	IA	63444	(860)843-4586	9,427,514	11,621	9,415,893	0	DI LI
NYLIFE INS CO OF ARIZONA	AZ	81353	(914)846-3883	124,988,925	88,809,154	36,179,771	1,826,569	DI LI VA VL
OAKFIRST LIFE INS CORP	AZ		(602)200-6900	Fir	nancial Informatio	n Not Available	†	UR
OAKWOOD LIFE INS CO	AZ		(847)572-6864	Fir	nancial Informatio	n Not Available	t	UR
O'BRIEN NATIONAL LIFE INS CO	AZ		(800)477-8858	Fir	nancial Informatio	n Not Available	†	UR
OCCIDENTAL FIRE & CASUALTY CO OF NORTH CAROLINA	NC	23248	(919)833-1600	257,884,876	139,229,609	118,655,267	4,484,204	CW DI MT PI SU VE
OCCIDENTAL LIFE INS CO OF NORTH CAROLINA	TX	67148	(254)297-2775	259,667,272	236,099,910	23,567,362	144,257	DI LI
OCEANUS INS CO, A RRG	SC	12189	(843)579-2214	Fir	nancial Informatio	n Not Available	‡	CI
ODYSSEY AMERICA REINSURANCE CORP	СТ	23680	(203)977-8000	4,855,108,622	3,179,250,308	1,675,858,314	0	CI DI MT PI SU VE
OHIC INS CO	ОН	35602	(614)221-7777	322,045,210	259,040,707	63,004,502	23,513	CI DI PI VE
OHIO CASUALTY INS CO, THE	ОН	24074	(513)603-2250	2,595,541,693	1,623,501,674	972,040,019	7,911,331	CW DI MT PI SU VE
OHIO FARMERS INS CO	ОН	24104	(330)887-0101	1,202,049,684	282,335,036	919,714,648	7,270	CW DI MT PI SU VE
OHIO INDEMNITY CO	ОН	26565	(614)228-2800	100,391,846	70,288,119	30,103,727	483,609	CI MT SU VE
OHIO NATIONAL LIFE ASSURANCE CORP	ОН	89206	(513)794-6100	1,982,843,717	1,844,516,448	138,327,269	2,079,183	DI LI VI
OHIO NATIONAL LIFE INS CO, THE	ОН	67172	(513)794-6100	9,659,737,037	8,973,372,524	686,364,513	14,083,454	DI LI VA VL
OHIO SECURITY INS CO	ОН	24082	(513)603-2250	65,736,796	31,823,369	33,913,427	19,267	CW MT PI SU VE
OHIO STATE LIFE INS CO, THE	TX	67180	(816)391-2000	14,218,279	8,002,565	6,215,714	854,690	DI LI

CO = COMPANY CORP = CORPORATION INS = INSURANCE RRG = RISK RETENTION GROUP
CI = CASUALTY CP = CAPTIVE INSURER CW = CASUALTY WITH WORKERS' COMPENSATION DI = DISABILITY DS = DENTAL SERVICE
HC = HEALTH CARE SERVICES ORGANIZATION HS = HOSPITAL SERVICE LC = LIFE CARE PROVIDER LP = LIFE CARE PROVICER PROVISIONAL PERMIT
LI = LIFE LR = LIFE AND DISABILITY REINSURANCE MG = MORTGAGE GUARANTY MR = MECHANICAL REIMBURSEMENT REINSURANCE MS = MEDICAL SERVICE
RG = DOMESTIC RISK RETENTION GROUP
SU = SURETY TI = TITLE UR = UNAFFILIATED CREDIT LIFE AND DISABILITY REINSURANCE VA = VARIABLE ANNUITY
VE = VEHICLE VL = VARIABLE LIFE

Financial information is as of 12/31/2004 unless alternative fiscal year end is indicated.
† Fiscal year financial information due August 1 or November 1, 2005 pursuant to A.R.S. § 20-1083.
‡ Financial information was not required during this period or is not available due to regulatory action or notification of merger or withdrawal.

^{*} DBA (Doing Business As)
** Life Care Facility

NAME	DOMICILE	NAIC #	TELEPHONE	ASSETS	LIABILITIES	CAPITAL & SURPLUS	ARIZONA A	AUTHORIZED LINES
OLD AMERICAN INS CO	MO	67199	(816)753-7000	264,354,566	240,531,082	23,823,481	1,221,093	DILI
OLD KENT FINANCIAL LIFE INS CO	AZ	93300	(602)254-5866	14,177,985	6,480,726	7,697,259	0	LR
OLD RELIANCE INS CO	AZ	67253	(719)457-7560	3,438,033	1,584,213	1,853,820	596,282	DILI
OLD REPUBLIC INS CO	PA	24147	(724)834-5000	1,847,752,460	1,171,005,178	676,747,282	10,233,176	CW DI MT PI SU VE
OLD REPUBLIC LIFE INS CO	IL	67261	(312)726-0309	109,178,465	85,352,472	23,825,993	970,570	DILI
OLD REPUBLIC LIFE INS CO OF ARIZONA	AZ	11556	(312)346-8100	1,309,735	967,918	341,817	0	LR
OLD REPUBLIC MERCANTILE INS CO	WI	33715	(414)797-3400	3,901,800	44,993	3,856,807	0	CW MT PI VE
OLD REPUBLIC NATIONAL TITLE INS CO	MN	50520	(612)371-1111	448,781,315	334,794,501	113,986,814	13,639,402	TI
OLD REPUBLIC SECURITY ASSURANCE CO	AZ	35424	(918)307-1000	89,493,716	72,327,788	17,165,928	(175,606)	CI DI MT PI SU VE
OLD REPUBLIC SURETY CO	WI	40444	(262)797-2640	88,208,738	49,974,404	38,234,334	656,083	SU
OLD UNITED CASUALTY CO	KS	37060	(913)432-6400	252,979,678	183,211,044	69,768,635	4,509,709	CI DI MT PI SU VE
OLD UNITED LIFE INS CO	AZ	76007	(602)230-1051	64,698,753	34,684,399	30,014,354	3,226,254	DILI
OLD UNITED REINSURANCE CO	AZ	85600	(602)230-1051	2,320,646	274,643	2,046,003	0	LR
OLD WEST ANNUITY & LIFE INS CO	AZ	76791	(208)292-3900	203,250,010	178,021,166	25,228,844	617,185	REHABILITATION
OLIVIA LIFE INS CO	AZ		(314)275-5200	Fin	ancial Informatio	n Not Available	t	UR
OMAHA INDEMNITY CO, THE	WI	12254	(402)342-3326	28,267,565	7,355,831	20,911,734	0	CI DI MT PI SU VE
OMAHA PROPERTY AND CASUALTY INS CO	NE	37540	(402)342-3326	26,017,940	14,354,258	11,663,682	(14,005)	CI DI MT PI SU VE
OMEGA REINSURANCE CORP	AZ	85774	(813)801-2100	17,293,373	10,294,599	6,998,774	0	LR
OMNI INS CO	IL	39098	(770)952-4500	344,385,170	228,772,867	115,612,303	0	CI MT PI VE
OMS NATIONAL INS CO, RRG	IL	44121	(847)384-0041	186,671,247	131,289,074	55,382,173	910,860	CI
ONEBEACON AMERICA INS CO	MA	20621	(617)725-6000	1,299,574,612	703,007,795	596,566,817	754,029	CW DI MT PI SU VE
ONEBEACON INS CO	PA	21970	(617)725-6000	3,849,875,366	2,488,424,458	1,361,450,908	1,449,933	CW MT PI SU VE
ONENATION INS CO	IN	85286	(317)488-6000	97,084,745	23,452,996	73,631,749	1,569	DILI
OOIDA RRG, INC.	VT	10353	(802)229-5042	33,448,035	28,985,616	4,462,419	343,111	CIVE
OPHTHALMIC MUTUAL INS. CO., RRG	VT	44105	(802)864-5599	128,817,016	96,523,034	32,293,982	2,025,008	CI
OPTIMUM RE INS CO	TX	88099	(214)528-2020	46,306,396	24,480,861	21,825,535	0	DILI
ORANGE COUNTY MEDICAL RECIPROCAL INS CO, A RRG	AZ	12183		1,099,109	211,218	887,891	0	RG
ORANGE SECURITY LIFE INS CO	AZ		(402)397-1111	Fin	ancial Informatio	n Not Available	†	UR
ORANGEWOOD ** FY Ending 09/30/20	04 AZ	95230	(602)944-4455	77,699,000	87,921,000	(10,222,000)	0	LC
ORDER OF UNITED COMMERCIAL TRAVELERS OF AMERICA	ОН	56383	(614)228-3276	16,965,815	14,287,130	2,678,685	146,195	DILI
ORDINARY MUTUAL, A RRG CORP	VT	10171	(802)264-4592	53,219,246	45,765,985	7,453,262	819,160	CI
ORION LIFE INS CO	DE	97292	Name change	ed 11/12/04, now k	nown as MAGELL	LAN LIFE INS CO)	
OWNERS INS CO	ОН	32700	(517)323-1200	1,642,375,010	1,104,178,322	538,196,688	64,828,085	CW MT PI SU VE
OXFORD LIFE INS CO	AZ	76112	(888)757-3732	689,351,599	603,710,589	85,641,010	1,603,125	DI LI
OZARK NATIONAL LIFE INS CO	MO	67393	(816)842-6300	493,835,684	428,117,409	65,718,275	400,391	DI LI
PACIFIC CAPTIVE INS CO, INC. FY Ending 09/30/20	04 AZ			Fi	nancial Information	on Not Available		СР
PACIFIC CENTURY LIFE INS CORP	AZ	93815	(602)200-6900	320,471,817	3,901,735	316,570,082	0	DI LI
PACIFIC EMPLOYERS INS CO	PA	22748	(215)761-1000	1,561,607,108	1,246,315,138	315,291,970	648,578	CW DI MT PI SU VE
PACIFIC GUARDIAN LIFE INS CO, LTD.	HI	64343	(808)955-2236	444,989,596	367,250,228	77,739,368	178,245	DI LI
PACIFIC INDEMNITY CO	WI	20346	(908)903-2000	4,612,460,408	3,460,598,221	1,151,862,187	24,890,413	CW DI MT PI SU VE

Company Names: Authorized Lines:

79

CO = COMPANY CORP = CORPORATION INS = INSURANCE RRG = RISK RETENTION GROUP
CI = CASUALTY CP = CAPTIVE INSURER CW = CASUALTY WITH WORKERS' COMPENSATION DI = DISABILITY DS = DENTAL SERVICE
HC = HEALTH CARE SERVICES ORGANIZATION HS = HOSPITAL SERVICE LC = LIFE CARE PROVIDER LP = LIFE CARE PROVICER PROVISIONAL PERMIT
LI = LIFE LR = LIFE AND DISABILITY REINSURANCE MG = MORTGAGE GUARANTY MR = MECHANICAL REIMBURSEMENT REINSURANCE MS = MEDICAL SERVICE
RG = DOMESTIC RISK RETENTION GROUP
SU = SURETY TI = TITLE UR = UNAFFILIATED CREDIT LIFE AND DISABILITY REINSURANCE VA = VARIABLE ANNUITY
VE = VEHICLE VL = VARIABLE LIFE

Financial information is as of 12/31/2004 unless alternative fiscal year end is indicated.
† Fiscal year financial information due August 1 or November 1, 2005 pursuant to A.R.S. § 20-1083.
‡ Financial information was not required during this period or is not available due to regulatory action or notification of merger or withdrawal.

^{*} DBA (Doing Business As)
** Life Care Facility

NAME	DOMICILE	NAIC #	TELEPHONE	ASSETS	LIABILITIES	CAPITAL & SURPLUS	ARIZONA PREMIUMS	AUTHORIZED LINES
PACIFIC LIFE & ANNUITY CO	AZ	97268	(949)640-0311	1,348,980,986	1,040,855,092	308,125,894	24,786,724	DI LI VA VL
PACIFIC LIFE INS CO	CA	67466	(714)640-3011	68,467,250,951	65,653,094,351	2,814,156,600	268,223,022	DI LI VA VL
PACIFIC SPECIALTY INS CO	CA	37850	(650)780-4800	231,026,311	156,190,898	74,835,413	1,615,408	CI MT PI VE
PACIFICARE LIFE AND HEALTH INS CO	IN	70785	(714)226-3849	211,698,884	114,815,159	96,883,725	202,739	DILI
PACIFICARE LIFE ASSURANCE CO	CO	84506	(714)226-3578	209,929,236	143,959,845	65,969,391	102,325,911	DILI
PACIFICARE OF ARIZONA, INC.	AZ	95617	(714)226-3881	228,259,254	112,869,137	115,390,117	1,023,053,109	HC
PACO ASSURANCE CO, INC.	IL	10222	(615)371-8776	16,000,793	5,980,998	10,019,795	23,400	CI
PACWEST CAPTIVE INS CO, INC. FY End	ding 09/30/2004 AZ			Fi	inancial Informati	on Not Available	Э	СР
PAN-AMERICAN ASSURANCE CO	LA	93459	(504)566-1300	22,542,666	10,247,960	12,294,706	770,498	DI LI
PAN-AMERICAN LIFE INS CO	LA	67539	(504)566-3390	1,607,494,374	1,384,632,977	222,861,397	829,525	DI LI VA
PARAGON LIFE INS CO	MO	93564	(314)862-2211	528,163,916	503,306,290	24,857,628	1,383,565	DI LI VL
PARATRANSIT INS CO, A MUTUAL RRG	TN	44130	(802)229-5042	17,867,229	11,880,708	5,986,521	0	CI
PARK AVENUE LIFE INS CO	DE	60003	(610)807-7020	494,395,239	332,067,154	162,328,085	7,254	DI LI
PARK TWO LIFE INS CO	AZ		(847)572-6864	Fir	nancial Information	n Not Available	t	UR
PARKER CENTENNIAL ASSURANCE CO	WI	71099	(715)346-6000	37,246,926	72,759	37,174,166	0	DI LI
PARTNER REINSURANCE CO OF THE U.S.	NY	38636	(203)485-4200	2,717,642,330	2,131,099,493	586,542,837	0	CW DI MT PI SU VE
PARTNERRE INS CO OF NEW YORK	NY	10006	(203)485-4200	114,708,640	15,568,658	99,139,982	0	CW MT PI SU VE
PATHFINDER INS CO	CO	22250	(802)652-1556	11,474,905	4,396,901	7,078,004	306,280	CIVE
PATRIOT GENERAL INS CO	WI	23442	(715)346-6000	20,579,260	1,749,242	18,830,017	0	CI MT PI VE
PAUL REVERE LIFE INS CO	MA	67598	(423)755-1011	5,281,316,160	4,163,545,284	1,117,770,876	6,449,397	DILI
PAUL REVERE VARIABLE ANNUITY INS CO	MA	67601	(423)755-1011	147,639,557	26,464,750	121,174,807	171,257	DI LI
PEACH STATE LIFE INS CO	AZ		(480)607-1602	Fir	nancial Informatio	n Not Available	t	UR
PEACHTREE CASUALTY INS CO	FL	25755	(770)436-7575	12,585,177	6,971,640	5,613,537	0	VE
PEAK PROPERTY AND CASUALTY INS CORP	CO	18139	(704)522-2000	13,479,925	3,444,618	10,035,307	0	CI MT PI VE
PEERLESS INDEMNITY INS CO	IL	18333	(617)357-9500	1,667,244,370	1,040,212,517	627,031,853	0	CW MT PI SU VE
PEERLESS INS CO	NH	24198	(617)357-9500	2,702,246,639	1,634,833,442	1,067,413,197	1,627,263	CI DI MT PI SU VE
PEKIN FINANCIAL LIFE INS CO	AZ	72362	(309)346-1161	662,241	239,988	422,253	0	LR
PENINSULAR LIFE INS CO	FL	67636	(407)628-1776	5,945,004	86,591	5,858,413	0	DILI
PENN INS AND ANNUITY CO, THE	DE	93262	(215)956-9177	1,222,624,103	1,110,778,337	111,845,766	332,227	DI LI VA VL
PENN MUTUAL LIFE INS CO, THE	PA	67644	(215)956-8000	8,709,472,657	7,551,883,817	1,157,588,840	25,461,265	DI LI VA VL
PENN TREATY NETWORK AMERICA INS CO	PA	63282	(610)965-2222	108,413,901	84,601,771	23,812,130	13,654,881	DI LI
PENN-AMERICA INS CO	PA	32859	(215)443-3600	337,024,623	196,688,721	140,335,902	432,078	CI MT PI VE
PENN-OHIO LIFE INS CO	AZ	94935	(480)607-1602	10,980,504	9,516,444	1,464,060	0	LR
PENNSYLVANIA GENERAL INS CO	PA	21962	(617)725-6000	627,884,251	407,268,542	220,615,709	66,701	CW MT PI SU VE
PENNSYLVANIA LIFE INS CO	PA	67660	(407)628-1776	544,847,431	483,637,044	61,210,386	3,462,998	DI LI
PENNSYLVANIA MANUFACTURERS' ASSOCIATION INS	S CO. PA	12262	(610)397-5000	598,171,292	414,376,320	183,794,972	373,387	CW MT PI VE
PENNSYLVANIA MANUFACTURERS INDEMNITY CO	PA	41424	(610)397-5000	187,083,693	125,664,940	61,418,753	257	CW DI MT PI SU VE
PENNSYLVANIA NATIONAL MUTUAL CASUALTY INS C	O PA	14990	(717)234-4941	833,905,757	529,312,316	304,593,441	2,621	CW DI MT PI SU VE
PEOPLES BENEFIT LIFE INS CO	IA	66605	(319)398-8511	14,323,126,040	13,708,073,745	615,052,295	14,208,588	DI LI VA

CO = COMPANY CORP = CORPORATION INS = INSURANCE RRG = RISK RETENTION GROUP
CI = CASUALTY CP = CAPTIVE INSURER CW = CASUALTY WITH WORKERS' COMPENSATION DI = DISABILITY DS = DENTAL SERVICE
HC = HEALTH CARE SERVICES ORGANIZATION HS = HOSPITAL SERVICE LC = LIFE CARE PROVIDER LP = LIFE CARE PROVICER PROVISIONAL PERMIT
LI = LIFE LR = LIFE AND DISABILITY REINSURANCE MG = MORTGAGE GUARANTY MR = MECHANICAL REIMBURSEMENT REINSURANCE MS = MEDICAL SERVICE
RG = DOMESTIC RISK RETENTION GROUP
SU = SURETY TI = TITLE UR = UNAFFILIATED CREDIT LIFE AND DISABILITY REINSURANCE VA = VARIABLE ANNUITY
VE = VEHICLE VL = VARIABLE LIFE

Financial information is as of 12/31/2004 unless alternative fiscal year end is indicated.
† Fiscal year financial information due August 1 or November 1, 2005 pursuant to A.R.S. § 20-1083.
‡ Financial information was not required during this period or is not available due to regulatory action or notification of merger or withdrawal.

^{*} DBA (Doing Business As)
** Life Care Facility

NAME	DOMICILE	NAIC #	TELEPHONE	ASSETS	LIABILITIES	CAPITAL & SURPLUS	ARIZONA PREMIUMS	AUTHORIZED LINES
PETROLEUM CASUALTY CO	TX	12297	(713)680-7066	15,206,951	4,395,535	10,811,416	195,911	CW DI MT PI SU VE
PHARMACISTS LIFE INS CO, THE	IA	90247	(515)295-2461	29,273,943	22,408,986	6,864,957	513,165	LI
PHARMACISTS MUTUAL INS CO	IA	13714	(515)295-2461	145,288,276	94,402,985	50,885,291	4,078,980	CW MT PI SU VE
PHILADELPHIA AMERICAN LIFE INS CO	TX	67784	(281)368-7200	90,945,713	77,667,544	13,278,169	583,124	DI LI
PHILADELPHIA INDEMNITY INS CO	PA	18058	(610)617-7900	1,706,938,737	1,289,158,923	417,779,814	18,276,636	CI MT VE
PHILADELPHIA REINSURANCE CORP	PA	12319	(215)832-3900	228,334,186	89,570,009	138,764,177	0	SUSPENDED
PHL VARIABLE INS CO	СТ	93548	(860)403-5000	5,567,295,725	5,321,465,126	245,830,598	14,405,400	DI LI VA VL
PHOENIX INDEMNITY INS CO	AZ	34037	(972)934-2400	27,683,590	13,645,625	14,037,966	11,075,072	CI DI MT PI SU VE
PHOENIX INS CO	СТ	25623	(860)277-0111	3,371,332,931	2,375,583,641	995,749,290	2,051,222	CW MT PI SU VE
PHOENIX LIFE AND ANNUITY CO	СТ	93734	(860)403-5000	49,821,236	37,446,515	12,374,721	387,887	DI LI VL
PHOENIX LIFE INS CO	NY	67814	(860)403-5000	16,704,928,306	15,895,712,511	809,215,796	11,770,955	DI LI VA VL
PHOENIX NATIONAL INS CO	ОН	69647	(860)403-5000	14,054,336	572,948	13,481,388	11,703	DILI
PHYSICIANS LIFE INS CO	NE	72125	(402)633-1000	1,301,485,947	1,222,559,826	78,926,121	7,972,078	DILI
PHYSICIANS MUTUAL INS CO	NE	80578	(402)633-1000	1,202,193,014	533,651,164	668,541,850	8,497,085	DI
PIONEER AMERICAN INS CO	TX	67873	(254)753-0123	39,747,772	29,547,292	10,200,480	73,708	DI LI
PIONEER GENERAL INS CO	CO	12670	(303)758-8122	8,783,158	3,794,676	4,988,482	1,149	SU
PIONEER INS CO	MN	40312	(952)842-9800	14,725,997	2,125,861	12,600,136	0	CI MT PI
PIONEER MILITARY INS CO	AZ	91570	(816)753-4222	2,923,688	1,389,256	1,534,432	0	LR
PIONEER MUTUAL LIFE INS CO, A STOCK SUBSIDIATRY OF AMERICAN UNITED MUTUAL INS HOLDING CO	ND	67911	(701)297-5700	464,061,806	432,358,392	31,703,414	1,033,706	DILI
PLATEAU INS CO	TN	97152	(931)484-8411	20,579,494	10,625,810	9,953,684	0	DI LI
PLATTE RIVER INS CO	NE	18619	(608)231-4450	63,839,269	34,170,360	29,668,909	1,228,764	CW MT PI SU VE
PMA CAPITAL INS CO	PA	39675	(215)665-5000	928,263,456	703,752,559	224,510,897	0	CI MT PI SU VE
PMI MORTGAGE GUARANTY CO.	AZ	10670	(925)658-7878	11,562,093	5,742,307	5,819,787	0	MG
PMI MORTGAGE INS CO.	AZ	27251	(925)658-7878	3,421,678,942	2,776,197,514	645,481,428	23,258,947	MG
PODIATRY INS CO OF AMERICA (RRG), A MUTUAL CO	IL	14460	Name change	ed 1/1/04, now kno	own as PODIATRY	/ INS CO OF AN	MERICA, A MU	TUAL CO
PODIATRY INS CO OF AMERICA, A MUTUAL CO	IL	14460	(615)371-8776	176,983,633	121,179,300	55,804,333	982,245	CI
POLISH NATIONAL ALLIANCE OF THE U.S. OF N.A.	IL	57622	(773)286-0500	392,768,772	361,465,978	31,302,794	34,114	DI LI
POMOCO LIFE INS CO, INC.	AZ	72150	(602)254-5866	1,282,519	502,922	779,597	0	LR
POTOMAC INS CO OF ILLINOIS	IL	40134	Name change	ed 11/23/04, now k	known as SUA INS	5 CO		
PRAMCO LIFE INS CO	AZ		(602)254-5866	Fir	nancial Informatio	n Not Available	†	UR
PREFERRED CARE LIFE INS CO	AZ	60072	(602)254-5866	206,100	2,413	203,687	0	LR
PREFERRED PHYSICIANS MEDICAL RRG, INC.	MO	44083	(913)262-2332	118,190,475	90,033,411	28,157,064	5,331,761	CI
PREFERRED PROFESSIONAL INS CO	NE	36234	(402)392-1566	186,783,125	136,898,948	49,884,177	17,100	CW
PREMIER ACCESS INS CO	CA	60237	(916)563-6027	18,881,475	6,890,493	11,990,982	1,466,982	DI
PREMIER CHOICE DENTAL, INC.	AZ	95224	(714)480-3000	613,767	295,561	318,206	489,407	PD
PREMIER GROUP INS CO	TN	10800	(615)278-1225	34,022,381	21,257,343	12,765,038	0	CW
PREMIER INS EXCHANGE, RRG	VT	10101	(802)863-4400	34,266,096	10,367,884	23,898,211	0	CI
PRENEED REINSURANCE CO OF AMERICA	AZ	11155	(608)257-5611	2,124,760	727,601	1,397,159	0	LR
PRE-PAID LEGAL CASUALTY, INC.	OK	37869	(580)436-1234	21,854,148	1,943,293	19,910,855	8,556,455	PL

CO = COMPANY CORP = CORPORATION INS = INSURANCE RRG = RISK RETENTION GROUP
CI = CASUALTY CP = CAPTIVE INSURER CW = CASUALTY WITH WORKERS' COMPENSATION DI = DISABILITY DS = DENTAL SERVICE
HC = HEALTH CARE SERVICES ORGANIZATION HS = HOSPITAL SERVICE LC = LIFE CARE PROVIDER LP = LIFE CARE PROVICER PROVISIONAL PERMIT
LI = LIFE LIFE AND DISABILITY REINSURANCE MG = MORTGAGE GUARANTY MR = MECHANICAL REIMBURSEMENT REINSURANCE MS = MEDICAL SERVICE
RG = DOMESTIC RISK RETENTION GROUP
SU = SURETY TI = TITLE UR = UNAFFILIATED CREDIT LIFE AND DISABILITY REINSURANCE VA = VARIABLE ANNUITY
VE = VEHICLE VL = VARIABLE LIFE

Financial information is as of 12/31/2004 unless alternative fiscal year end is indicated.
† Fiscal year financial information due August 1 or November 1, 2005 pursuant to A.R.S. § 20-1083.
‡ Financial information was not required during this period or is not available due to regulatory action or notification of merger or withdrawal.

^{*} DBA (Doing Business As)
** Life Care Facility

NAME	DOMICILE	NAIC #	TELEPHONE	ASSETS	LIABILITIES	CAPITAL & SURPLUS	ARIZONA PREMIUMS	AUTHORIZED LINES
PRESIDENTIAL LIFE INS CO	NY	68039	(914)358-2300	4,329,443,889	4,114,053,065	215,390,824	5,280,985	DILI
PRIMEGUARD INS CO, INC., A RRG	HI	10893	(888)741-1940	2,734,638	2,179,881	554,757	2,202	CI
PRIMERICA LIFE INS CO	MA	65919	(770)381-1000	5,553,177,659	3,735,298,610	1,817,879,049	25,780,903	DILI
PRINCETON INS CO	NJ	42226	(609)452-9404	976,378,364	809,743,748	166,634,616	5,407	CW DI MT PI
PRINCIPAL HEALTH INS CO	IA	71161	(515)247-5111	13,785,298	2,962,279	10,823,018	0	DILI
PRINCIPAL LIFE INS CO	IA	61271	(515)247-5111	101,495,612,634	98,448,844,796	3,046,767,837	196,782,457	DI LI VA VL
PRIVATE MEDICAL-CARE OF ARIZONA, INC.	AZ	95366	(602)938-3131	270,205	64,575	205,630	334,573	PD
PRIVATE RESIDENTIAL MORTGAGE INS CORP	NC	37095	(919)846-4100	19,955,592	9,063,838	10,891,754	0	MG
PROBUILDERS SPECIALTY INS CO, RRG	DC	11671	(770)257-1795	90,663,997	78,363,137	12,300,860	1,761,115	CI
PROFESSIONAL INS CO	TX	68047	(804)662-2400	67,288,388	51,576,181	15,712,208	624,735	DILI
PROFESSIONAL LIABILITY INS CO OF AMERICA	NY	12513	(314)719-2207	16,767,214	9,703,751	7,063,463	0	MT PI
PROFESSIONAL LIFE & ANNUITY INS CO	AZ	92240	(319)369-2048	254,050	2,172	251,878	0	LR
PROFESSIONAL SECURITY INS CO	AZ	11811	(800)282-4882	18,485,760	1,310,807	17,174,953	0	CI
PROFESSIONAL SOLUTIONS INS CO	IA	11127	(515)313-4527	11,397,622	2,873,820	8,523,802	237,017	CIPI
PROFESSIONALS ADVOCATE INS CO	MD	29017	(410)785-0050	85,128,771	68,313,803	16,814,968	0	CI PI SU
PROFESSIONALS DIRECT INS CO	MI	25585	(616)456-8899	40,430,322	23,607,156	16,823,166	2,218,401	CI
PROGRAMMED LIFE INS CO	AZ	64866	(303)790-8090	162,353	6,522	155,831	0	LR
PROGRESSIVE CASUALTY INS CO	ОН	24260	(440)461-5000	6,508,115,130	4,734,256,844	1,773,858,286	77,535,351	CI MT PI SU VE
PROGRESSIVE CLASSIC INS CO	WI	42994	(440)461-5000	393,541,845	283,983,693	109,558,152	123,870,298	CI MT PI SU VE
PROGRESSIVE HOME INS CO	ОН	11851	(440)461-5000	147,959,415	91,006,209	56,953,206	2,804,946	CI MT PI SU VE
PROGRESSIVE NORTHERN INS CO	WI	38628	(440)461-5000	1,426,094,929	990,222,645	435,872,284	0	CI MT PI SU VE
PROGRESSIVE NORTHWESTERN INS CO	ОН	42919	(440)461-5000	1,393,365,724	954,894,959	438,470,765	0	CI MT PI VE
PROGRESSIVE PALOVERDE INS CO	AZ	44695	(440)461-5000	48,623,474	32,616,301	16,007,173	26,563,406	CI DI MT VE
PROGRESSIVE PREFERRED INS CO	ОН	37834	(440)461-5000	692,937,261	494,829,492	198,107,769	73,256,341	CI MT PI SU VE
PROGRESSIVE SPECIALTY INS CO	ОН	32786	(440)461-5000	987,007,278	559,606,146	427,401,132	0	CI MT PI SU VE
PROGRESSIVE WEST INS CO	ОН	27804	(440)461-5000	113,044,857	76,044,808	37,000,049	0	CI MT PI SU VE
PROPERTY AND CASUALTY INS CO OF HARTFORD	IN	34690	(860)547-5000	160,059,788	93,222,273	66,837,515	15,942,457	CW DI MT PI SU VE
PROSELECT NATIONAL INS CO, INC.	AZ	20400	(617)523-0384	10,850,403	115,291	10,735,112	0	CI MT PI VE
PROTECTION LIFE INS CO	AZ		(602)957-4647	Fir	nancial Informatio	n Not Available	†	UR
PROTECTIVE INS CO	IN	12416	(317)636-9800	525,494,726	207,312,950	318,181,776	3,184,314	CW DI MT PI SU VE
PROTECTIVE LIFE AND ANNUITY INS CO	AL	88536	(205)879-9230	671,991,176	566,608,405	105,382,771	28,888	DILI
PROTECTIVE LIFE INS CO	TN	68136	(205)879-9230	17,517,151,706	16,201,432,524	1,315,719,182	19,504,537	DI LI VA VL
PROVANTIS INS CO	DE	73474	Name change	ed 4/1/04, now kno	own as DENTEGR	PA INS CO		
PROVIDENCE WASHINGTON INS CO	RI	24295	(401)453-7000	260,382,480	238,221,681	22,160,799	1,006	CW MT PI SU VE
PROVIDENT AMERICAN INS CO	TX	68179	(214)696-9091	15,312,405	12,515,594	2,796,811	51,667	DILI
PROVIDENT AMERICAN LIFE & HEALTH INS CO	ОН	67903	(440)572-2400	6,244,479	2,387,273	3,857,206	70,221	DILI
PROVIDENT LIFE AND ACCIDENT INS CO	TN	68195	(423)755-1011	7,850,589,659	6,431,032,660	1,419,556,999	17,377,547	DI LI
PRUCO LIFE INS CO	AZ	79227	(973)802-6000	22,252,441,940	21,680,935,189	571,506,751	23,502,513	DI LI VA VL
PRUDENTIAL ARIZONA REINSURANCE CAPTIVE CO	AZ			Fi	nancial Informati	on Not Available	1	СР
PRUDENTIAL COMMERCIAL INS CO	DE	36439	Name change	ed 3/29/04, now kr	nown as LM PERS	SONAL INS CO		

Company Names:

CO = COMPANY CORP = CORPORATION INS = INSURANCE RRG = RISK RETENTION GROUP
CI = CASUALTY CP = CAPTIVE INSURER CW = CASUALTY WITH WORKERS' COMPENSATION DI = DISABILITY DS = DENTAL SERVICE
HC = HEALTH CARE SERVICES ORGANIZATION HS = HOSPITAL SERVICE LC = LIFE CARE PROVIDER LP = LIFE CARE PROVICER PROVISIONAL PERMIT
LI = LIFE LR = LIFE AND DISABILITY REINSURANCE MG = MORTGAGE GUARANTY MR = MECHANICAL REIMBURSEMENT REINSURANCE MS = MEDICAL SERVICE
RG = DOMESTIC RISK RETENTION GROUP
SU = SURETY TI = TITLE UR = UNAFFILIATED CREDIT LIFE AND DISABILITY REINSURANCE VA = VARIABLE ANNUITY
VE = VEHICLE VL = VARIABLE LIFE

Financial information is as of 12/31/2004 unless alternative fiscal year end is indicated.
† Fiscal year financial information due August 1 or November 1, 2005 pursuant to A.R.S. § 20-1083.
‡ Financial information was not required during this period or is not available due to regulatory action or notification of merger or withdrawal.

^{*} DBA (Doing Business As)
** Life Care Facility

NAME	DOMICILE	NAIC #	TELEPHONE	ASSETS	LIABILITIES	CAPITAL & SURPLUS	ARIZONA /	AUTHORIZED LINES
PRUDENTIAL GENERAL INS CO	DE	36447	Name change	ed 3/29/04, now ki	nown as LM GENE	FRAL INS CO		
PRUDENTIAL INS CO OF AMERICA, THE	NJ	68241	(877)301-1212	207,012,442,219	198,591,944,326	8,420,497,893	184,421,056	DI LI VA VL
PRUDENTIAL PROPERTY AND CASUALTY INS CO	IN	32352	Name change	ed 4/13/04, now ki	nown as LM PROP	PERTY AND CAS	SUALTY INS CO)
PRUDENTIAL RETIREMENT INS AND ANNUITY CO	СТ	93629	(860)534-2000	22,876,731,990	21,849,343,313	1,027,388,677	267,487	DI LI VA VL
PRUDENTIAL SELECT LIFE INS CO OF AMERICA	MN	66133	(201)802-5354	9,351,050	0	9,351,050	0	DILI
PUBLIC SERVICE MUTUAL INS CO	NY	15059	(212)591-9500	629,519,474	456,776,521	172,742,953	5,747,066	CW MT PI SU VE
PUTNAM REINSURANCE CO	NY	35157	(212)770-2000	404,656,007	279,018,270	125,637,737	0	CI DI MT PI SU VE
PXRE REINSURANCE CO	СТ	29807	(908)906-8100	504,763,561	279,837,522	224,926,041	0	CI DI MT PI SU VE
PYRAMID LIFE INS CO, THE	KS	68284	(407)996-4519	127,966,865	100,497,559	27,469,306	311,283	DILI
QBE INS CORP	PA	39217	(212)422-1212	357,534,197	226,730,693	130,803,504	11,810,077	CW DI MT PI SU VE
QBE REINSURANCE CORP	PA	10219	(212)422-1212	1,010,836,153	575,248,060	435,588,093	0	CI DI MT PI SU VE
QUANTA INDEMNITY CO	СО	23752	(212)373-1800	229,097,854	194,435,570	34,662,283	3,208,358	CW MT PI SU VE
RADIAN ASSET ASSURANCE INC.	NY	36250	(212)983-5859	2,070,002,371	1,066,254,464	1,003,747,907	200,888	CI SU
RADIAN GUARANTY INC.	PA	33790	(800)523-1988	3,249,765,091	2,823,142,077	426,623,014	35,492,790	MG
RADIAN MORTGAGE INS INC.	AZ	33944	(215)564-6600	43,671,326	20,397,506	23,273,820	0	MG
RAINIER INS CO	AZ	43915	(206)763-1135	24,970,823	8,373,219	16,597,604	30,063	CW MT PI SU VE
RAMPART INS CO	NY	38512	(212)480-0570	119,762,924	71,660,208	48,102,716	0	CW PI SU VE
RANGER INS CO	DE	24384	Name change	ed 5/5/04, now kno	own as FAIRMON	T SPECIALTY II	VS CO	
REALM NATIONAL INS CO	NY	15466	(212)269-6700	24,157,948	29,678,298	(5,520,350)	0	SUSPENDED
REASSURE AMERICA LIFE INS CO	IL	65765	(877)794-7773	11,413,596,912	10,834,347,002	579,249,910	9,148,557	DILI
RED SHIELD INS CO	WA	41580	(503)226-4146	39,435,703	17,439,689	21,996,014	0	CI MT PI
RED SHIELD SURPLUS INS CO.	AZ	11667	(206)763-8620	1,718,485	605	1,717,880	0	CI MT PI SU VE
REDLAND INS CO	NJ	37303	(212)790-9700	118,627,274	92,769,293	25,857,977	334,429	CW MT PI SU VE
REDWOOD FIRE AND CASUALTY INS CO	NE	11673	(402)393-7255	329,725,190	113,547,361	216,177,829	0	CW DI MT PI SU VE
REGAL INS CO	IN	38873	(770)951-5599	41,206,620	27,245,780	13,960,840	1,094,068	CI PI VE
REGENT INS CO	WI	24449	(608)837-4440	223,994,748	149,854,137	74,140,611	187,110	CW DI MT PI SU VE
REGIONAL HEALTH INS CO, A RRG	DC	12010	(630)694-5193	1,868,605	913,540	955,065	0	CI
REGIONS LIFE INS CO	AZ	85413	(602)254-5866	27,188,590	2,365,935	24,822,655	0	LR
RELIABLE LIFE INS CO, THE	MO	68357	(314)819-4300	688,989,536	609,656,387	79,333,149	21,172	DI LI
RELIANCE LIFE INS CO	DE	72613	(215)864-4000	9,336,035	155,457	9,180,578	0	DILI
RELIANCE STANDARD LIFE INS CO	IL		(800)351-7500	2,420,889,843	2,095,490,445	325,399,398	9,647,159	DILI
RELIASTAR LIFE INS CO	MN	67105	(612)372-5432	21,563,437,671	20,024,945,394	1,538,492,277	59,661,776	DI LI VA VL
RELIASTAR LIFE INS CO OF NEW YORK	NY	61360	(770)980-5100	2,679,545,380	2,418,682,001	260,863,379	996,849	DI LI
REMINGTON LIFE INS CO	AZ		(800)477-8858	Fir	nancial Information	n Not Available	†	UR
RENAISSANCE LIFE & HEALTH INS CO	IN	94587	(800)745-7509	5,915,360	704,177	5,211,183	0	DILI
REPUBLIC AMERICAN LIFE INS CO	TX	81132	(214)631-6310	3,634,907	855,122	2,779,785	59,491	DILI
REPUBLIC INDEMNITY CO OF AMERICA	CA	22179	(818)990-9860	797,778,706	555,223,104	242,555,602	7,810,309	CW MT PI SU VE
REPUBLIC INDEMNITY CO OF CALIFORNIA	CA	43753	(818)990-9860	36,926,208	22,228,793	14,697,415	570,962	CW
REPUBLIC INS CO	TX		(214)559-1222	73,293,014	58,656,615	14,636,399	0	CI DI MT PI SU VE
REPUBLIC MORTGAGE INS CO	NC	28452	(336)661-0015	1,660,956,496	1,522,375,833	138,580,663	15,457,336	MG
Company Names: Authorized Lines: CI = CASUALTY	ON HS = HOSPITAL SURANCE MG = MC	ITH WORK SERVICE ORTGAGE (VICE P	LC = LIFE CAF GUARANTY M D = PREPAID DE	TION DI = DISAB RE PROVIDER LP I R = MECHANICAL R NTAL PLAN PI =	P = LIFE CARE PRO\ REIMBURSEMENT R PROPERTY PL :	/ICER PROVISION EINSURANCE IN PREPAID LEGAL	IS = MEDICAL SE	

Financial information is as of 12/31/2004 unless alternative fiscal year end is indicated.
† Fiscal year financial information due August 1 or November 1, 2005 pursuant to A.R.S. § 20-1083.
‡ Financial information was not required during this period or is not available due to regulatory action or notification of merger or withdrawal.

^{*} DBA (Doing Business As)
** Life Care Facility

NAME	DOMICILE	NAIC #	TELEPHONE	ASSETS	LIABILITIES	CAPITAL & SURPLUS	ARIZONA PREMIUMS	AUTHORIZED LINES
REPUBLIC MORTGAGE INS CO OF FLORIDA	FL	32174	(336)661-0015	35,845,378	25,381,003	10,464,375	0	MG
REPUBLIC MORTGAGE INS CO OF NORTH CAROLINA	NC	31275	(800)999-7642	400,811,055	325,312,807	75,498,248	0	MG
REPUBLIC UNDERWRITERS INS CO	TX	24538	(214)559-1285	417,545,726	265,303,660	152,242,066	0	CI DI MT PI SU VE
REPUBLIC WESTERN INS CO	AZ	31089	(602)263-6755	285,292,447	220,503,221	64,789,226	1,775,659	SUPERVISION
REPUBLIC-VANGUARD INS CO	AZ	40479	(214)559-1222	19,774,584	608,594	19,165,990	0	CI DI MT PI SU VE
RESERVE CAPITAL LIFE INS CO	AZ	97446	(501)225-7295	3,488,626	2,529,044	959,580	0	LR
RESERVE NATIONAL INS CO	OK	68462	(405)848-7931	96,783,635	60,506,077	36,277,558	383,234	DILI
RESIDENTIAL GUARANTY CO.	AZ	10287	(925)658-7878	358,296,329	263,445,659	94,850,670	0	MG
RESIDENTIAL INS CO.	AZ	10741	(925)658-7878	6,477,901	1,746,226	4,731,675	0	MG
RESIDENTIAL INS CO, INC., A RRG	Н	10691	(720)747-6000	4,675,854	2,120,201	2,555,653	75,048	CI
RESNICK, WULBERT & RESNICK LIFE INS CO	AZ		(847)572-6864	Fin	ancial Informatio	n Not Available	t	UR
RESOURCE LIFE INS CO	IL	61506	(847)953-1000	145,946,493	112,813,062	33,133,431	202,769	DILI
RESPONSE INS CO	DE	43044	(203)634-7200	87,953,216	19,202,142	68,751,074	0	CI MT PI VE
RESPONSE WORLDWIDE INS CO	ОН	26050	(203)634-7200	62,040,133	37,622,548	24,417,585	994,864	CI DI MT PI SU VE
RESTORATION RRG, INC.	AZ	12209		2,500,000	0	2,500,000	0	RG
REVIOS REINSURANCE U.S. INC.	CA	87017	(416)598-4677	317,594,649	280,155,294	37,439,355	0	DI LI
RGA REINSURANCE CO	MO	93572	(636)736-7000	8,973,224,452	8,103,781,648	869,442,804	0	DI LI
RIHT LIFE INS CO	AZ	94943	(602)254-5866	2,939,463	330,254	2,609,209	0	LR
RISK ASSOCIATES LIFE INS CO	AZ		(423)970-7500	Fin	ancial Informatio	n Not Available	†	UR
RIVERPORT INS CO	MN	36684	(612)766-3000	65,710,263	36,592,785	29,117,478	2,031,144	CI MT PI SU VE
RIVERSIDE CAPTIVE INS CO FY Ending 08/31/	/2004 AZ			Fi	nancial Information	on Not Available)	СР
RLI INDEMNITY CO	IL	28860	(309)692-1000	33,773,198	891,724	32,881,474	72,628	CI MT PI SU VE
RLI INS CO	IL	13056	(309)692-1000	1,216,033,560	610,066,757	605,966,803	5,624,011	CI DI MT PI SU VE
ROCHDALE INS CO	NY	12491	(212)220-7120	54,802,853	42,765,188	12,037,665	0	SUSPENDED
ROCKFORD LIFE INS CO	AZ	60008	(602)994-5813	692,918	136,814	556,104	0	LR
ROYAL INDEMNITY CO	DE	24678	(704)522-2000	4,774,041,704	3,880,503,246	893,538,458	(1,751,078)) CW DI MT PI SU VE
ROYAL NEIGHBORS OF AMERICA	IL	57657	(309)788-4561	619,470,100	440,120,846	179,349,254	105,990	DI LI
ROYAL OAKS ** FY Ending 02/28/	/2004 AZ	95249	(623)933-2807	69,080,225	51,909,368	17,170,857	0	LC
RSUI INDEMNITY CO	NH	22314	(404)504-6100	1,471,896,849	824,617,038	647,279,811	8,590,678	CI MT PI
RUDANDA LIFE INS CO	AZ		(847)572-6864	Fin	ancial Informatio	n Not Available	†	UR
RURAL COMMUNITY INS CO	MN	39039	(763)323-2299	2,166,989,030	2,044,658,094	122,330,937	2,681,032	Р
S.USA LIFE INS CO, INC.	AZ	60183	(877)725-4372	12,313,846	762,997	11,550,849	26,995	DI LI
SAFE AUTO INS CO	ОН	25405	(614)231-0200	294,272,358	201,275,644	92,996,714	16,942	VE
SAFECO INS CO OF AMERICA	WA	24740	(206)545-5000	3,785,601,534	2,742,204,306	1,043,397,228	59,390,114	CW DI MT PI SU VE
SAFECO INS CO OF ILLINOIS	IL	39012	(708)490-2900	542,479,691	376,101,819	166,377,872	73,644	CI MT PI SU VE
SAFECO INS CO OF INDIANA	IN	11215	(206)545-5000	11,457,634	110,950	11,346,684	0	CI MT PI VE
SAFECO LIFE INS CO	WA	68608	Name change	d 9/1/04, now kno	wn as SYMETRA	LIFE INS CO		
SAFECO NATIONAL INS CO	MO	24759	(206)545-5000	223,266,068	150,967,370	72,298,698	0	CI MT VE
SAFECO NATIONAL LIFE INS CO	WA	90581	Name change	d 9/1/04, now kno	wn as SYMETRA	NATIONAL LIF	E INS CO	
SAFEHEALTH LIFE INS CO	CA	79014	(949)425-4300	24,925,740	12,734,138	12,191,602	295,553	DILI

CO = COMPANY CORP = CORPORATION INS = INSURANCE RRG = RISK RETENTION GROUP
CI = CASUALTY CP = CAPTIVE INSURER CW = CASUALTY WITH WORKERS' COMPENSATION DI = DISABILITY DS = DENTAL SERVICE
HC = HEALTH CARE SERVICES ORGANIZATION HS = HOSPITAL SERVICE LC = LIFE CARE PROVIDER LP = LIFE CARE PROVICER PROVISIONAL PERMIT
LI = LIFE LR = LIFE AND DISABILITY REINSURANCE MG = MORTGAGE GUARANTY MR = MECHANICAL REIMBURSEMENT REINSURANCE MS = MEDICAL SERVICE
RG = DOMESTIC RISK RETENTION GROUP
SU = SURETY TI = TITLE UR = UNAFFILIATED CREDIT LIFE AND DISABILITY REINSURANCE VA = VARIABLE ANNUITY
VE = VEHICLE VL = VARIABLE LIFE

Financial information is as of 12/31/2004 unless alternative fiscal year end is indicated.
† Fiscal year financial information due August 1 or November 1, 2005 pursuant to A.R.S. § 20-1083.
‡ Financial information was not required during this period or is not available due to regulatory action or notification of merger or withdrawal.

^{*} DBA (Doing Business As)
** Life Care Facility

NAME	DOMICILE	NAIC #	TELEPHONE	ASSETS	LIABILITIES	CAPITAL & SURPLUS	ARIZONA PREMIUMS	AUTHORIZED LINES
SAFETY FIRST INS CO	IL	11123	(888)372-7512	15,345,755	4,454,693	10,891,062	3,460	CW
SAFETY NATIONAL CASUALTY CORP	MO	15105	(314)995-5300	1,095,482,630	809,308,924	286,173,706	861,103	CW MT PI SU VE
SAFEWAY INS CO	IL	12521	(630)887-8300	360,459,333	140,272,111	220,187,222	37,751,165	CI
SAFEWAY PROPERTY INS CO	NE	17248	(352)333-0160	22,684,963	15,745,524	6,939,439	0	CI PI VE
SAGAMORE INS CO	IN	40460	(317)636-9800	157,154,523	68,187,383	88,967,140	54,862	CW MT PI SU VE
SAGE LIFE ASSURANCE OF AMERICA, INC.	DE	93246	(914)828-8869	127,236,312	115,063,455	12,172,858	5,905	DI LI VA VL
SAGUARO NATIONAL CAPTIVE INS CO	AZ			Fi	nancial Informati	on Not Available	е	СР
SAN FRANCISCO REINSURANCE CO	CA	21911	(415)899-2000	279,505,164	30,588,366	248,916,798	0	CW DI MT PI SU VE
SANDHILL LIFE INS CO	AZ		(480)994-5812	Fir	nancial Informatio	n Not Available	†	UR
SCOR LIFE INS CO	TX	68446	(972)560-9500	422,938,514	403,976,895	18,961,619	29,508	DI LI
SCOR LIFE U.S. RE INS CO	TX	64688	(972)560-9500	2,218,386,174	2,158,308,905	60,077,269	0	DI LI
SCOR REINSURANCE CO	NY	30058	(212)480-1900	1,970,167,532	1,464,406,137	505,761,395	0	CI MT PI SU VE
SCOTT LIFE INS CO	AZ	76961	(515)243-2131	91,854,474	7,872,631	83,981,841	0	DI LI
SCOTTISH RE (U.S.), INC.	DE	87572	(704)542-9192	2,244,814,903	1,991,129,414	253,685,489	0	DI LI
SCOTTISH RE LIFE CORP	MO	90670	(704)943-2082	630,787,413	555,276,003	75,511,410	0	DI LI
SCOTTSDALE INS CO	ОН	41297	(480)365-4000	1,605,776,356	1,227,294,531	378,481,825	17,205,098	CI MT PI VE
SCOTTSDALE SURPLUS LINES INS CO	AZ	10672	(480)948-0505	8,247,623	102,776	8,144,847	0	CI MT PI VE
SEA INS CO OF AMERICA, THE	NY	20354	(704)522-2000	634,152,260	563,536,778	70,615,482	0	CI MT PI SU VE
SEABOARD SURETY CO	NY	22535	(651)310-7911	265,697,215	144,661,585	121,035,631	1,500,016	CW MT PI SU
SEABRIGHT INS CO	IL	15563	(206)269-8500	183,523,406	129,023,885	54,499,521	244,125	CW DI MT PI SU VE
SEARS LIFE INS CO	TX	69914	(817)348-5301	72,213,891	13,226,715	58,987,176	1,724,216	DI LI
SEATON INS CO	RI	25763	(617)234-3871	66,697,827	10,956,016	55,741,811	0	CW DI MT PI SU VE
SEB TRYGG LIFE (USA) ASSURANCE CO LIMITED	AZ	89071	(602)200-6900	623,179	138,033	485,146	0	LI VA VL
SECURIAN LIFE INS CO	MN	93742	(651)665-3500	15,884,840	2,765,922	13,118,918	5,175	DI LI
SECURITY AMERICA RRG, INC.	VT	11267	(802)864-5599	1,498,269	461,165	1,037,104	5,441	CI
SECURITY BENEFIT LIFE INS CO	KS	68675	(785)438-3000	10,242,646,155	9,651,527,927	591,118,228	21,228,618	DI LI VA VL
SECURITY CONTINENTAL INS CO	IL	92525	Name change	ed 2/18/04, now kr	nown as TRUASS	URE INS CO		
SECURITY FINANCIAL LIFE INS CO.	NE	68764	(402)434-9500	765,124,230	686,951,750	78,172,480	882,395	DILI
SECURITY GENERAL LIFE INS CO	OK	68691	(405)677-0781	6,817,671	5,311,792	1,505,911	768	DILI
SECURITY INS CO OF HARTFORD	СТ	24902	(704)522-2000	1,235,216,750	1,068,307,341	166,909,409	1,093,276	CW DI MT PI SU VE
SECURITY LIFE INS CO OF AMERICA	MN	68721	(612)544-2121	74,006,821	62,204,462	11,802,359	1,014,269	DI LI
SECURITY LIFE OF DENVER INS CO	CO	68713	(303)860-1290	21,150,022,452	20,080,276,583	1,069,745,869	44,491,072	DI LI VA VL
SECURITY MUTUAL LIFE INS CO OF NEW YORK	NY	68772	(607)723-3551	1,864,709,073	1,770,412,188	94,296,885	704,848	DILI
SECURITY NATIONAL LIFE INS CO	UT	69485	(801)264-1060	198,939,456	183,755,744	15,183,712	868,845	DILI
SECURITY UNION TITLE INS CO	CA	50857	(312)223-2597	120,269,207	46,971,283	73,297,924	18,631,976	TI
SELECT INS CO	TX	22233	(972)650-2800	66,499,972	9,408,480	57,091,492	194,403	CW MT PI SU VE
SELECTIVE INS CO OF NEW YORK	NY	13730	(973)948-3000	235,534,039	182,568,735	52,965,304	102,397	CI MT PI SU VE
SENATE INS CO	AZ	73628	(281)344-9455	1,396,909	11,869	1,385,040	0	SUPERVISION
SENECA INS CO, INC.	NY	10936	(212)344-3000	255,473,772	173,001,984	82,471,788	74,291	CW MT PI SU VE
SENECA SPECIALTY INS CO	AZ		(212)344-3000	22,516,643	140,412	22,376,231	6,311	CI MT PI SU VE
Company Names: CO = COMPANY COPP = COPPOPATION								

CO = COMPANY CORP = CORPORATION INS = INSURANCE RRG = RISK RETENTION GROUP
CI = CASUALTY CP = CAPTIVE INSURER CW = CASUALTY WITH WORKERS' COMPENSATION DI = DISABILITY DS = DENTAL SERVICE
HC = HEALTH CARE SERVICES ORGANIZATION HS = HOSPITAL SERVICE LC = LIFE CARE PROVIDER LP = LIFE CARE PROVICER PROVISIONAL PERMIT
LI = LIFE LR = LIFE AND DISABILITY REINSURANCE MG = MORTGAGE GUARANTY MR = MECHANICAL REIMBURSEMENT REINSURANCE MS = MEDICAL SERVICE
RG = DOMESTIC RISK RETENTION GROUP
SU = SURETY TI = TITLE UR = UNAFFILIATED CREDIT LIFE AND DISABILITY REINSURANCE VA = VARIABLE ANNUITY
VE = VEHICLE VL = VARIABLE LIFE

Financial information is as of 12/31/2004 unless alternative fiscal year end is indicated.
† Fiscal year financial information due August 1 or November 1, 2005 pursuant to A.R.S. § 20-1083.
‡ Financial information was not required during this period or is not available due to regulatory action or notification of merger or withdrawal.

^{*} DBA (Doing Business As)
** Life Care Facility

NAME DO	OMICILE	NAIC #	TELEPHONE	ASSETS	LIABILITIES	CAPITAL & SURPLUS	ARIZONA PREMIUMS	AUTHORIZED LINES
SENIOR AMERICAN LIFE INS CO	PA	76759	(215)918-0515	11,263,293	7,881,051	3,382,242	1,324,893	DI LI
SENIOR CITIZENS MUTUAL INS CO	FL	44172	(305)266-1719	19,542,015	14,156,759	5,385,256	0	CIPI
SENTINEL AMERICAN LIFE INS CO	TX	77119	(972)540-6540	48,250,396	34,751,069	13,499,327	1	DI LI
SENTINEL INS CO, LTD.	СТ	11000	(860)547-5000	343,261,181	57,223,001	286,038,180	15,094,919	CW MT PI SU VE
SENTINEL SECURITY LIFE INS CO	UT	68802	(801)484-8514	49,792,970	28,952,091	20,840,880	421,707	DI LI
SENTRY CASUALTY CO	WI	28460	(715)346-6000	30,907,021	61,231	30,845,793	0	CI MT PI SU VE
SENTRY INS A MUTUAL CO	WI	24988	(715)346-6000	4,667,634,521	2,300,919,621	2,366,714,920	10,092,355	CW DI MT PI SU VE
SENTRY LIFE INS CO	WI	68810	(715)346-6000	2,623,417,574	2,408,905,389	214,512,191	4,848,172	DI LI VA VL
SENTRY SELECT INS CO	WI	21180	(715)346-6000	556,728,291	404,227,620	152,500,671	9,267,051	CW DI MT PI SU VE
SEQUOIA CAPTIVE INS, INC.	AZ			Fi	nancial Informati	on Not Available		СР
SEQUOIA INS CO	CA	22985	(831)657-4525	148,641,074	95,352,863	53,288,211	0	CW MT PI SU VE
SERVICE INS CO	FL	36560	(941)746-4107	40,240,374	28,240,374	12,000,000	0	CW MT PI SU VE
SERVICE LIFE AND CASUALTY INS CO	TX	77151	(512)343-0600	142,079,212	107,404,966	34,674,246	(3,273)	DI LI
SERVUS LIFE INS CO	СТ	80586	(860)843-4586	11,579,840	596,599	10,983,241	0	DI LI VA VL
SHELBY CASUALTY INS CO	IL	30503	(205)970-7000	29,390,836	7,705,732	21,685,104	4,835,497	CI DI MT PI SU VE
SHELBY INS CO, THE	IL	15156	(205)970-7000	28,298,604	1,460,026	26,838,578	0	CI MT PI SU VE
SHENANDOAH LIFE INS CO	VA	68845	(540)985-4400	1,406,524,689	1,289,168,340	117,356,349	922,676	DI LI
SIERRA HEALTH AND LIFE INS CO, INC.	CA	71420	(702)242-7779	74,749,232	36,360,219	38,389,015	0	DI LI
SIERRA WINDS ** FY Ending 10/31/2004	AZ	96032	(623)972-0212	29,749,520	48,843,603	(19,094,083)	0	LC
SIGHTCARE, INC.	AZ	47012	(480)961-1865	614,685	327,212	287,474	1,565,565	OS
SIRIUS AMERICA INS CO	DE	35408	(212)702-3700	287,899,980	205,702,671	82,197,309	4,033,357	CI DI MT PI SU VE
SLOVENE NATIONAL BENEFIT SOCIETY	PA	57673	(412)695-1100	139,301,139	130,481,422	8,819,717	0	DI LI
SOMERSET LIFE INS CO	AZ	63169	(201)666-5156	15,951,989	10,500,499	5,451,490	0	LR
SOMPO JAPAN INS CO OF AMERICA	NY	11126	(212)416-1200	518,103,814	319,815,438	198,288,376	976,143	CW MT PI SU VE
SONS OF NORWAY	MN	57142	(612)827-3611	225,363,406	216,259,313	9,104,093	167,791	DI LI
SOUTH CAROLINA INS CO	SC	24953	(803)748-2000	18,082,171	20,406,867	(2,324,696)	(706)	SUPERVISION
SOUTHEAST FAMILY LIFE INS CO	AZ	89281	(954)429-2333	22,777,691	14,654,673	8,123,018	0	LR
SOUTHERN FOUNDATION LIFE INS CO	AZ		(615)970-7500	Fin	ancial Informatio	n Not Available	t	UR
SOUTHERN GENERAL UNDERWRITERS INS CO	AZ	37311	(770)952-0080	13,471,035	7,946,490	5,524,545	0	CI DI MT PI SU VE
SOUTHERN INS CO	TX	19216	(214)559-1222	9,171,262	449,103	8,722,159	132,410	CI DI MT PI VE
SOUTHLAND NATIONAL INS CORP	AL	79057	(205)345-7410	124,692,823	115,253,819	9,439,004	579,172	DI LI
SOUTHWEST EQUITY LIFE INS CO	AZ	98426	(319)363-5400	8,763,211	4,136,545	4,626,666	0	LR
SOUTHWEST GENERAL INS CO	NM	27499	(505)722-6621	5,259,998	3,679,158	1,580,840	284,455	VE
SOUTHWESTERN LIFE INS CO	TX	91391	(914)828-8914	1,745,509,439	1,582,954,980	162,554,459	932,801	DI LI
SPECTRUM LIFE INS CO	AZ		(602)254-5866	Fin	ancial Informatio	n Not Available	t	UR
SPLENDIDO AT RANCHO VISTOSO **	AZ		(847)492-7500	16,225,515	8,173,293	8,052,222	0	LC
SPRINGFIELD INS CO	CA	36790	(626)915-1951	76,359,381	61,905,085	14,454,296	65,871	CW
SRP CAPTIVE RISK SOLUTIONS, LIMITED FY Ending 04/30/2004	AZ			Fi	nancial Informati	on Not Available		СР
ST. CHARLES INS CO RRG	SC	11114	(843)579-2214	6,092,601	3,590,760	2,501,841	19,560	CI
ST. CHARLES INS GO KING								

CO = COMPANY CORP = CORPORATION INS = INSURANCE RRG = RISK RETENTION GROUP
CI = CASUALTY CP = CAPTIVE INSURER CW = CASUALTY WITH WORKERS' COMPENSATION DI = DISABILITY DS = DENTAL SERVICE
HC = HEALTH CARE SERVICES ORGANIZATION HS = HOSPITAL SERVICE LC = LIFE CARE PROVIDER LP = LIFE CARE PROVICER PROVISIONAL PERMIT
LI = LIFE LR = LIFE AND DISABILITY REINSURANCE MG = MORTGAGE GUARANTY MR = MECHANICAL REIMBURSEMENT REINSURANCE MS = MEDICAL SERVICE
RG = DOMESTIC RISK RETENTION GROUP
SU = SURETY TI = TITLE UR = UNAFFILIATED CREDIT LIFE AND DISABILITY REINSURANCE VA = VARIABLE ANNUITY
VE = VEHICLE VL = VARIABLE LIFE

Financial information is as of 12/31/2004 unless alternative fiscal year end is indicated.
† Fiscal year financial information due August 1 or November 1, 2005 pursuant to A.R.S. § 20-1083.
‡ Financial information was not required during this period or is not available due to regulatory action or notification of merger or withdrawal.

^{*} DBA (Doing Business As)
** Life Care Facility

ST_PAUL RELOCAL LIABELLY INSO	NAME	DOMICILE	NAIC #	TELEPHONE	ASSETS	LIABILITIES	CAPITAL & SURPLUS	ARIZONA A	AUTHORIZED LINES
ST_PAUL MERCURY INS CO	ST. PAUL GUARDIAN INS CO	MN	24775	(612)310-7066	14,494,219	135,504		1,098,764	CW DI MT PI SU VE
STEPAUL PROCESSIVE NIS CO	ST. PAUL MEDICAL LIABILITY INS CO	MN	41750	(612)310-7911	189,670,554	145,051,858	44,618,696	0	CW MT PI SU VE
STANDARD CASUALTY CO	ST. PAUL MERCURY INS CO	MN	24791	(612)310-7066	25,711,916	276,784	25,435,132	11,235,336	CW DI MT PI SU VE
STANDARD FIRE INS CO	ST. PAUL PROTECTIVE INS CO	IL	19224	(651)310-7911	369,393,744	143,629,100	225,764,645	3,280	CW DI MT PI SU VE
STANDARD GUARANTY INS CO	STANDARD CASUALTY CO	TX	12645	(830)629-6111	21,075,005	5,375,164	15,699,841	0	CI PI SU
STANDARD NS CO	STANDARD FIRE INS CO	СТ	19070	(860)277-0111	3,243,996,606	2,319,294,906	924,701,700	14,600,852	CW DI MT PI SU VE
STANDARD LIFE INS CO OF INDIANA	STANDARD GUARANTY INS CO	DE	42986	(770)763-1000	109,337,587	62,644,395	46,693,192	(289,671)	CI DI MT PI VE
STANDARD LIFE INS CO OF INDIANA	STANDARD INS CO	OR	69019	(503)321-7000	9,688,685,604	8,762,489,054	926,196,550	55,810,000	DI LI VA
STAIN CORD LIFE INS CO OF NY	STANDARD LIFE AND ACCIDENT INS CO	OK	86355	(409)763-4661	486,577,493	298,851,096	187,726,397	2,418,136	DI LI
STAR	STANDARD LIFE INS CO OF INDIANA	IN	69051	(317)574-6200	1,699,028,111	1,629,120,612	69,907,499	2,223,317	DILI
STAR INS CO	STANDARD SECURITY LIFE INS CO OF NY	NY	69078	(212)355-4141	273,640,261	168,150,568	105,489,693	3,095,089	DI LI
STARBOARD CAPTIVE INS CO	STANFORD LIFE INS CO	AZ	77372	(904)262-0098	9,859,262	6,562,088	3,297,174	2,224	DILI
STARMOUNT LIFE INS CO DE 40045 2039/42/3800 39 660/923 16.864.517 22.796.400 399.7952 DELI	STAR INS CO	MI	18023	(248)358-1100	410,095,198	289,368,655	120,726,543	1,626,820	CW DI MT PI SU VE
STARNET INS CO DE 40045 6203542-3800 39,660,923 16,864,517 22,764,406 3947,749 CW DIMT PISUVE	STARBOARD CAPTIVE INS CO	AZ			Fi	nancial Informati	on Not Available	Э	СР
STARVED ROCK LIFE INS CO	STARMOUNT LIFE INS CO	LA	68985	(504)926-2888	13,416,689	6,915,169	6,501,520	209,752	DILI
STATE AUTO NATIONAL INS CO	STARNET INS CO	DE	40045	(203)542-3800	39,660,923	16,864,517	22,796,406	3,949,749	CW DI MT PI SU VE
STATE AUTO PROPERTY AND CASUALTY INS CO SC 25127 (614)464-5000 1.343,492,669 923,749-546 419,743,123 0 CIMT PISUVE STATE AUTOMOBILE MUTUAL INS CO IL 94498 (309)766-2311 7,781,458 21,640 7,759,818 0 DILI STATE FARM ANNUITY AND LIFE INS CO IL 25143 (309)766-2311 20,636,268,908 14,116,701,502 6,519,567,406 329,794,883 CW DIMT PISUVE STATE FARM GENERAL INS CO IL 25151 (309)766-2311 37,501,082,364 33,401,290,011 4,099,792,353 51,409,653 LI VANU STATE FARM MUTUAL AUTOMOBILE INS CO IL 25178 (309)766-2311 37,501,082,364 33,401,290,011 4,099,792,353 51,409,653 LI VANU STATE FARM MUTUAL AUTOMOBILE INS CO IL 25178 (309)766-2311 34,405,164,872 38,260,953,912 46,144,210,960 499,707,36 CI DIMT PISUVE STATE FARM MUTUAL AUTOMOBILE INS CO IL 25178 (309)766-2311 34,405,164,872 38,260,953,912 46,144,210,960 499,707,36 CI DIMT PISUVE STATE FARM MUTUAL INS CO, THE IN 69116 (377)681-5300 424,432,284 377,613,073 46,819,211 2,144,601 DILI STATE MUTUAL INS CO, THE IN 69116 (377)681-5300 424,432,284 377,613,073 46,819,211 2,144,601 DILI STATE MUTUAL INS CO, INC. IX 12831 (817)265-2000 148,583,283 71,477,211 77,106,072 4,170,917 CIMT PISUVE STATE SELF-INSURERS RIG, INC. VT 44075 (612)766-3000 18,159,565 11,888,756 6,300,809 913,216 CI STEEL TANK INS CO, A RRG VT 10476 (802)862-4400 16,958,563 7,117,373 9,841,190 0 CI STEEL TANK INS CO, A RRG VT 10476 (802)862-4400 16,958,563 7,117,373 9,841,190 0 CI STEEL TANK INS CO, A RRG VT 10476 (802)862-4400 16,958,563 7,117,373 9,841,190 0 CI STEEL TANK INS CO, A RRG VT 10476 (802)862-4400 11,593,614,32 64,351,223 51,010,009 5,792,363 DILI STEWARD RRG DC 11961 (860)662-8210 11920,611 525,426 13,95,185 0 CI DIMT PISUVE STEWARD RRG DC 11961 (860)662-8210 11920,611 525,426 13,95,185 0 CI DIMT PISUVE STONEBRING LIFE INS CO RI 22276 (617)234-3871 96,540,478 34,886,667 61,653,811 0 CIMT PISUVE STONEBRING LIFE INS CO RI 22276 (617)234-3871 9,664,478 34,886,667 61,653,811 0 CIMT PISUVE STONEBRING LIFE INS CO RI 22276 (617)234-3871 96,64,478 34,886,667 61,653,811 0 CIM	STARVED ROCK LIFE INS CO	AZ		(847)572-6864	Fir	ancial Information	n Not Available	t	UR
STATE AUTOMOBILE MUTUAL INS CO OH 25135 (614)464-5000 1.654.197.514 564.915.546 1.089.281.988 O CIMTPISUVE STATE FARM ANNUITY AND LIFE INS CO IL 94498 (309)766-2311 7.781.458 21.640 7.799.818 O DILI STATE FARM FIRE AND CASUALTY CO IL 25143 (309)766-2311 20.636.268,908 14.116.701.502 6.519.567.405 329.794.883 CW DIMTPISUVE STATE FARM GENERAL INS CO IL 69108 (309)766-2311 3.790.1082.364 33.401.290.011 4.099.792.353 51.409.653 IL VANU STATE FARM MUTUAL AUTOMOBILE INS CO IL 25178 (309)766-2311 84.405.164.872 38.260.953.912 46.144.210.960 499.070.736 CIDIMT PISUVE STATE LIFE INS CO, THE IN 69116 (317)861-5300 424.432.284 377.613.073 46.819.211 2.144.601 DILI STATE HATIONAL INS CO, THE IN 69116 (317)861-5300 424.432.284 377.617.492 22.919.273 2.266.774 DILI STATE HATIONAL INS CO, THE IN	STATE AUTO NATIONAL INS CO	ОН	19530	(614)464-5000	124,870,199	65,552,172	59,318,027	0	CI MT PI SU VE
STATE FARM ANNUITY AND LIFE INS CO IL 94498 (309)766-2311 7,781,458 21,640 7,759,818 0 DILL STATE FARM FIRE AND CASUALTY CO IL 25143 (309)766-2311 20,636,268,908 14,116,701,502 6,519,567,405 329,794,883 CW DIMT PI SU VE STATE FARM GENERAL INS CO IL 25151 (309)766-2311 3,492,482,742 2,412,377,669 1,080,105,073 3,743 CW DIMT PI SU VE STATE FARM LIFE INS CO IL 69108 (309)766-2311 84,405,164,872 32,609,53,912 46,144,210,960 499,070,736 CI DIMT PI SU VE STATE LIFE INS CO, THE IN 69116 (317)681-5310 424,432,284 377,613,073 46,819,211 2,144,601 DILL STATE MUTUAL INS CO GA 69132 (706)291-1054 335,066,765 312,147,492 22,919,273 2,66,774 DILL STATE NATIONAL INS CO, INC. TX 12831 (817)265-2000 148,583,283 377,173,103,073 46,819,211 2,144,601 DILL STATES SELF-INSURES SELF-INSURES SELF, INSURE SERGALITY INS CO	STATE AUTO PROPERTY AND CASUALTY INS CO	SC	25127	(614)464-5000	1,343,492,669	923,749,546	419,743,123	0	CI MT PI SU VE
STATE FARM FIRE AND CASUALTY CO II. 25143 (309)766-2311 (20,68 268,908 14,116,701,502 6,519,567,405 329,794,883 CW DIMT PISU VE CW DIMT PISU VE STATE FARM GENERAL INS CO III. 25151 (309)766-2311 (34,92482,742 24,12,377,669 10,80,105,073 3,743 CW DIMT PISU VE 3.743 CW DIMT PISU VE STATE FARM LIFE INS CO III. 69108 (309)766-2311 (37,501,882,364 33,401,290,011 40,997,92,353 51,409,653 ILI VA VI. 51,409,653 ILI VA VI. STATE FARM MUTUAL AUTOMOBILE INS CO III. 25178 (309)766-2311 84,405,164,872 38,260,963,912 46,144,210,960 499,070,736 CI DIMT PISU VE STATE LIFE INS CO, THE IN 69116 (317)681-5300 424,432,2284 377,613,073 46,819,211 2,144,601 DILU STATE MUTUAL INS CO GA 69132 (706)291-1054 335,066,765 312,147,422 22,919,273 2,266,774 DILU STATE NATIONAL INS CO, INC. TX 12831 (817)265-2000 148,583,283 71,477,211 77,106,072 4,170,917 CI MT PISU VE STATE NATIONAL SPECIALTY INS CO TX 22608 Name changed 37/6/04, now known as NATIONAL SPECIALTY INS CO STATES SELF-INSURERS RRG, INC. TX 69175 (817)338-4395 Financial Information Not Available \$\frac{1}{2}\$ DILU STATES SELF-INSURERS RRG, INC. TV 44075 (812)76-3000 118,159,565 11,858,756 6.300,899 913,216 CI CI STERLING INVESTORS LIFE INS CO GA 89184 (706)235-8154 21,792,897 16,292,046 5,500,851 25,722 DILU STERLING INVESTORS LIFE INS CO GA 89184 (706)235-8154 21,792,897 16,292,046 5,500,851 25,722 DILU STERLING LIFE GUARANTY CO TX 50121 (713)625-8100 899,998,188 482,092,455 417,905,733 22,865,802	STATE AUTOMOBILE MUTUAL INS CO	ОН	25135	(614)464-5000	1,654,197,514	564,915,546	1,089,281,968	0	CI MT PI SU VE
STATE FARM GENERAL INS CO IL 25151 (309)766-2311 3.492.482.742 2.412.377.669 1.080,105.073 3.743 CW DIMT PI SU STATE FARM LIFE INS CO IL 69108 (309)766-2311 37.501.082.364 33.401.290.011 4.099,792.353 51.409.653 LI VA VL STATE FARM MUTUAL AUTOMOBILE INS CO IL 25178 (309)766-2311 84.405.164.872 38.260,953.912 46.144.210.960 499.070,736 CI DIMT PI SU VE STATE LIFE INS CO, THE IN 69116 (317)681-5300 424.432.284 377.613.073 46.819.211 2.144.601 DILI STATE MUTUAL INS CO GA 69132 (706)291-1054 335,066.765 312,147.492 22,919.273 2.266.774 DILI STATE NATIONAL INS CO, INC. TX 12831 (817)265-2000 148.583.283 71.477.211 77.106.072 4.170.917 CIMT PI SU VE STATES GENERAL LIFE INS CO TX 69175 (817)338-4395 Financial Information Not Available ‡ DILI STATES SELF-INSURERS RRG, INC. VT 44075 (612)766-3000 18	STATE FARM ANNUITY AND LIFE INS CO	IL	94498	(309)766-2311	7,781,458	21,640	7,759,818	0	DI LI
STATE FARM LIFE INS CO IL 69108 (309)766-2311 (37,501,082,364 (33,401,290,011 (4,099,792,353) (51,409,653) (LIVA VL.) STATE FARM MUTUAL AUTOMOBILE INS CO IL 25178 (309)766-2311 (319,681-5300) (424,432,284) (377,613,073 (46,819,211 (2,144,601) (2)144,601) (2)144,601 DILLI STATE LIFE INS CO, THE IN 69116 (317)681-5300 (317)681-5300 (424,432,284) (377,613,073 (46,819,211 (2,144,601) (2)144,601) (2)144,601 DILLI STATE MUTUAL INS CO GA 69132 (706)291-1054 (33,506,6765 (312,147,492) (22,919,273 (2,266,774) (2)4,170,917 (2)4,17	STATE FARM FIRE AND CASUALTY CO	IL	25143	(309)766-2311	20,636,268,908	14,116,701,502	6,519,567,405	329,794,883	CW DI MT PI SU VE
STATE FARM MUTUAL AUTOMOBILE INS CO IL 25178 (309)766-2311 84.405.164,872 38.260,953,912 46.144,210,960 499,070,736 CI DI MT PI SU VE STATE LIFE INS CO, THE IN 69116 (317)681-5300 424,432,284 377,613,073 46.819,211 2.144,601 DILI STATE MUTUAL INS CO GA 69132 (706)291-1054 335,066,765 312,147.492 22,919,273 2,266,774 DILI STATE NATIONAL INS CO, INC. TX 12831 (817)265-2000 148,583,283 71,477,211 77,106,072 4,170,917 CI MT PI SU VE STATE NATIONAL SPECIALTY INS CO TX 22608 Name changed 3/16/04, now known as NATIONAL SPECIALTY INS CO STATES GENERAL LIFE INS CO TX 69175 (817)338-4395 Financial Information Not Available ‡ DI LI STATES SELF-INSURERS RRG, INC. VT 44075 (612)766-3000 18,159,565 11,858,756 6,300,809 913,216 CI STERLING INVESTORS LIFE INS CO GA 89184 (706)2325-8154 21,792,897 16,292,046 5,500,851 25,722 <t< td=""><td>STATE FARM GENERAL INS CO</td><td>IL</td><td>25151</td><td>(309)766-2311</td><td>3,492,482,742</td><td>2,412,377,669</td><td>1,080,105,073</td><td>3,743</td><td>CW DI MT PI SU</td></t<>	STATE FARM GENERAL INS CO	IL	25151	(309)766-2311	3,492,482,742	2,412,377,669	1,080,105,073	3,743	CW DI MT PI SU
STATE LIFE INS CO, THE IN 69116 (317)681-5300 (317)681-5300 (424,432,284 377,613,073) (46,819,211 2,144,601 DI LI 5TATE MUTUAL INS CO) GA 69132 (706)291-1054 (335,066,765 312,147,492 22,919,273 2,266,774 DI LI 5TATE NATIONAL INS CO, INC. TX 12831 (817)265-2000 148,583,283 71,477,211 77,106,072 4,170,917 CI MT PI SU VE STATE NATIONAL SPECIALTY INS CO TX 22608 Name changed 3/16/04, now known as NATIONAL SPECIALTY INS CO STATES GENERAL LIFE INS CO TX 69175 (817)338-4395 Financial Information Not Available ‡ DI LI 5TATES SELF-INSURERS RRG, INC. VT 44075 (612)766-3000 18,159,565 11,858,756 6,300,809 913,216 CI CI STATES SELF-INSURERS RRG, INC. VT 10476 (802)862-4400 16,958,563 7,117,373 9,841,190 0 0 CI STERLING INVESTORS LIFE INS CO GA 89184 (706)235-8154 21,792,897 16,292,046 5,500,851 25,722 DI LI 5TERLING LIFE INS CO L 77399 (847)953-1000 115,361,432 64,351,223 51,010,209 5,792,363 DI LI 5TEWARD RRG DC 11961 (866)662-8210 1,920,611 525,426 1,395,185 0 CI VE STEWART TITLE GUARANTY CO TX 50121 (713)625-8100 899,998,188 482,092,455 417,905,733 22,865,802 TI STONEBRIDGE CASUALTY INS CO TI 65021 (972)881-6406 1,860,350,570 1,748,503,880 111,846,690 11,719,839 DI LI STONEBRIDGE LIFE INS CO VT 65021 (972)881-6406 1,860,350,570 1,748,503,880 111,846,690 11,719,839 DI LI STONEBRIDGE LIFE INS CO VI 65021 (972)881-6406 1,860,350,570 1,748,503,880 111,846,690 11,719,839 DI LI STONEWALL INS CO CI DI MT PI SU VE STONEBRIDGE LIFE INS CO VI 65021 (972)881-6406 1,860,350,570 1,748,503,880 111,846,690 11,719,839 DI LI STONEWALL INS CO CI DI MT PI SU VE STONEBRIDGE LIFE INS CO VI 65021 (972)881-6406 1,860,350,570 1,748,503,880 111,846,690 11,719,839 DI LI STONEWALL INS CO </td <td>STATE FARM LIFE INS CO</td> <td>IL</td> <td>69108</td> <td>(309)766-2311</td> <td>37,501,082,364</td> <td>33,401,290,011</td> <td>4,099,792,353</td> <td>51,409,653</td> <td>LI VA VL</td>	STATE FARM LIFE INS CO	IL	69108	(309)766-2311	37,501,082,364	33,401,290,011	4,099,792,353	51,409,653	LI VA VL
STATE MUTUAL INS CO GA 69132 (706)291-1054 335,066,765 312,147,492 22,919,273 2,266,774 DI LI STATE NATIONAL INS CO, INC. TX 12831 (817)265-2000 148,583,283 71,477,211 77,106,072 4,170,917 CIMT PI SU VE STATE NATIONAL SPECIALTY INS CO TX 22608 Name changed 3/16/04, now known as NATIONAL SPECIALTY INS CO STATES GENERAL LIFE INS CO TX 69175 (817)338-4395 Financial Information Not Available ‡ DI LI STATES SELF-INSURERS RRG, INC. VT 44075 (612)766-3000 18,159,565 11,858,756 6,300,809 913,216 CI STEEL TANK INS CO, A RRG VT 10476 (802)862-4400 16,958,563 7,117,373 9,841,190 0 CI STERLING INVESTORS LIFE INS CO GA 89184 (706)235-8154 21,792,897 16,292,046 5,500,851 25,722 DI LI STEWARD RRG DC 11961 (866)662-8210 1,920,611 525,426 1,395,185 0 CI VE STONEBRIDGE CASUALTY INS CO	STATE FARM MUTUAL AUTOMOBILE INS CO	IL	25178	(309)766-2311	84,405,164,872	38,260,953,912	46,144,210,960	499,070,736	CI DI MT PI SU VE
STATE NATIONAL INS CO, INC. TX 12831 (817)265-2000 148,583,283 71,477,211 77,106,072 4,170,917 CIMT PI SU VE STATE NATIONAL SPECIALTY INS CO TX 22608 Name changed 3/16/04, now known as NATIONAL SPECIALTY INS CO STATES GENERAL LIFE INS CO TX 69175 (817)338-4395 Financial Information Not Available ‡ DI LI STATES SELF-INSURERS RRG, INC. VT 44075 (612)766-3000 18,159,565 11,858,756 6,300,809 913,216 CI STEEL TANK INS CO, A RRG VT 10476 (802)862-4400 16,958,563 7,117,373 9,841,190 0 CI STERLING INVESTORS LIFE INS CO GA 89184 (706)235-8154 21,792,897 16,292,046 5,500,851 25,722 DI LI STEWARD RRG DC 11961 (866)662-8210 1,920,611 525,426 1,395,185 0 CI VE STEWART TITLE GUARANTY CO TX 50121 (713)625-8100 899,998,188 482,092,455 417,905,733 22,865,802 TI STONEBRIDGE LIFE INS CO	STATE LIFE INS CO, THE	IN	69116	(317)681-5300	424,432,284	377,613,073	46,819,211	2,144,601	DILI
STATE NATIONAL SPECIALTY INS CO TX 22608 Name changed 3/16/04, now known as NATIONAL SPECIALTY INS CO STATES GENERAL LIFE INS CO TX 69175 (817)338-4395 Financial Information Not Available ‡ DI LI STATES SELF-INSURERS RRG, INC. VT 44075 (612)766-3000 18,159,565 11,858,756 6,300,809 913,216 CI STEEL TANK INS CO, A RRG VT 10476 (802)862-4400 16,958,563 7,117,373 9,841,190 0 CI STERLING INVESTORS LIFE INS CO GA 89184 (706)235-8154 21,792,897 16,292,046 5,500,851 25,722 DI LI STEWARD RRG DC 11961 (866)662-8210 1,920,611 525,426 1,395,185 0 CI VE STEWART TITLE GUARANTY CO TX 50121 (713)625-8100 899,998,188 482,092,455 417,905,733 22,865,802 TI STONEBRIDGE CASUALTY INS CO OH 10952 (800)233-4624 176,731,615 105,190,415 71,541,200 2,760,365 CI DI MT PI VE STONEBRIDGE LIFE INS CO <td>STATE MUTUAL INS CO</td> <td>GA</td> <td>69132</td> <td>(706)291-1054</td> <td>335,066,765</td> <td>312,147,492</td> <td>22,919,273</td> <td>2,266,774</td> <td>DILI</td>	STATE MUTUAL INS CO	GA	69132	(706)291-1054	335,066,765	312,147,492	22,919,273	2,266,774	DILI
STATES GENERAL LIFE INS CO TX 69175 (817)338-4395 Financial Information Not Available ‡ DI LI STATES SELF-INSURERS RRG, INC. VT 44075 (612)766-3000 18,159,565 11,858,756 6,300,809 913,216 CI STEEL TANK INS CO, A RRG VT 10476 (802)862-4400 16,958,563 7,117,373 9,841,190 0 CI STERLING INVESTORS LIFE INS CO GA 89184 (706)235-8154 21,792,897 16,292,046 5,500,851 25,722 DI LI STERLING LIFE INS CO IL 77399 (847)953-1000 115,361,432 64,351,223 51,010,209 5,792,363 DI LI STEWARD RRG DC 11961 (866)662-8210 1,920,611 525,426 1,395,185 0 CI VE STEWART TITLE GUARANTY CO TX 50121 (713)625-8100 899,998,188 482,092,455 417,905,733 22,865,802 TI STONEBRIDGE CASUALTY INS CO OH 10952 (800)233-4624 176,731,615 105,190,415 71,541,200 2,760,365	STATE NATIONAL INS CO, INC.	TX	12831	(817)265-2000	148,583,283	71,477,211	77,106,072	4,170,917	CI MT PI SU VE
STATES SELF-INSURERS RRG, INC. VT 44075 (612)766-3000 18,159,565 11,858,756 6,300,809 913,216 CI STEEL TANK INS CO, A RRG VT 10476 (802)862-4400 16,958,563 7,117,373 9,841,190 0 CI STERLING INVESTORS LIFE INS CO GA 89184 (706)235-8154 21,792,897 16,292,046 5,500,851 25,722 DI LI STERLING LIFE INS CO IL 77399 (847)953-1000 115,361,432 64,351,223 51,010,209 5,792,363 DI LI STEWARD RRG DC 11961 (866)662-8210 1,920,611 525,426 1,395,185 0 CI VE STEWART TITLE GUARANTY CO TX 50121 (713)625-8100 899,998,188 482,092,455 417,905,733 22,865,802 TI STONEBRIDGE CASUALTY INS CO OH 10952 (800)233-4624 176,731,615 105,190,415 71,541,200 2,760,365 CI DI MT PI SU VE STONEWALL INS CO RI 22276 (617)234-3871 96,540,478 34,886,667 61,653,811 0 CI MT PI VE	STATE NATIONAL SPECIALTY INS CO	TX	22608	Name change	ed 3/16/04, now kr	nown as NATIONA	AL SPECIALTY I	NS CO	
STEEL TANK INS CO, A RRG VT 10476 (802)862-4400 16,958,563 7,117,373 9,841,190 0 CI STERLING INVESTORS LIFE INS CO GA 89184 (706)235-8154 21,792,897 16,292,046 5,500,851 25,722 DI LI STERLING LIFE INS CO IL 77399 (847)953-1000 115,361,432 64,351,223 51,010,209 5,792,363 DI LI STEWARD RRG DC 11961 (866)662-8210 1,920,611 525,426 1,395,185 0 CI VE STEWART TITLE GUARANTY CO TX 50121 (713)625-8100 899,998,188 482,092,455 417,905,733 22,865,802 TI STONEBRIDGE CASUALTY INS CO OH 10952 (800)233-4624 176,731,615 105,190,415 71,541,200 2,760,365 CI DI MT PI SU VE STONEBRIDGE LIFE INS CO VT 65021 (972)881-6406 1,860,350,570 1,748,503,880 111,846,690 11,719,839 DI LI STONEWALL INS CO RI 22276 (617)234-3871 96,540,478 34,886,667	STATES GENERAL LIFE INS CO	TX	69175	(817)338-4395	Fir	ancial Informatio	n Not Available	‡	DILI
STERLING INVESTORS LIFE INS CO GA 89184 (706)235-8154 21,792,897 16,292,046 5,500,851 25,722 DI LI STERLING LIFE INS CO IL 77399 (847)953-1000 115,361,432 64,351,223 51,010,209 5,792,363 DI LI STEWARD RRG DC 11961 (866)662-8210 1,920,611 525,426 1,395,185 0 CI VE STEWART TITLE GUARANTY CO TX 50121 (713)625-8100 899,998,188 482,092,455 417,905,733 22,865,802 TI STONEBRIDGE CASUALTY INS CO OH 10952 (800)233-4624 176,731,615 105,190,415 71,541,200 2,760,365 CI DI MT PI SU VE STONEBRIDGE LIFE INS CO VT 65021 (972)881-6406 1,860,350,570 1,748,503,880 111,846,690 11,719,839 DI LI STONEWALL INS CO RI 22276 (617)234-3871 96,540,478 34,886,667 61,653,811 0 CI MT PI VE	STATES SELF-INSURERS RRG, INC.	VT	44075	(612)766-3000	18,159,565	11,858,756	6,300,809	913,216	CI
STERLING LIFE INS CO IL 77399 (847)953-1000 115,361,432 64,351,223 51,010,209 5,792,363 DI LI STEWARD RRG DC 11961 (866)662-8210 1,920,611 525,426 1,395,185 0 CI VE STEWART TITLE GUARANTY CO TX 50121 (713)625-8100 899,998,188 482,092,455 417,905,733 22,865,802 TI STONEBRIDGE CASUALTY INS CO OH 10952 (800)233-4624 176,731,615 105,190,415 71,541,200 2,760,365 CI DI MT PI SU VE STONEBRIDGE LIFE INS CO VT 65021 (972)881-6406 1,860,350,570 1,748,503,880 111,846,690 11,719,839 DI LI STONEWALL INS CO RI 22276 (617)234-3871 96,540,478 34,886,667 61,653,811 0 CI MT PI VE	STEEL TANK INS CO, A RRG	VT	10476	(802)862-4400	16,958,563	7,117,373	9,841,190	0	CI
STEWARD RRG DC 11961 (866)662-8210 1,920,611 525,426 1,395,185 0 CI VE STEWART TITLE GUARANTY CO TX 50121 (713)625-8100 899,998,188 482,092,455 417,905,733 22,865,802 TI STONEBRIDGE CASUALTY INS CO OH 10952 (800)233-4624 176,731,615 105,190,415 71,541,200 2,760,365 CI DI MT PI SU VE STONEBRIDGE LIFE INS CO VT 65021 (972)881-6406 1,860,350,570 1,748,503,880 111,846,690 11,719,839 DI LI STONEWALL INS CO RI 22276 (617)234-3871 96,540,478 34,886,667 61,653,811 0 CI MT PI VE	STERLING INVESTORS LIFE INS CO	GA	89184	(706)235-8154	21,792,897	16,292,046	5,500,851	25,722	DI LI
STEWART TITLE GUARANTY CO TX 50121 (713)625-8100 899,998,188 482,092,455 417,905,733 22,865,802 TI STONEBRIDGE CASUALTY INS CO OH 10952 (800)233-4624 176,731,615 105,190,415 71,541,200 2,760,365 CI DI MT PI SU VE STONEBRIDGE LIFE INS CO VT 65021 (972)881-6406 1,860,350,570 1,748,503,880 111,846,690 11,719,839 DI LI STONEWALL INS CO RI 22276 (617)234-3871 96,540,478 34,886,667 61,653,811 0 CI MT PI VE	STERLING LIFE INS CO	IL	77399	(847)953-1000	115,361,432	64,351,223	51,010,209	5,792,363	DI LI
STONEBRIDGE CASUALTY INS CO OH 10952 (800)233-4624 176,731,615 105,190,415 71,541,200 2,760,365 CI DI MT PI SU VE STONEBRIDGE LIFE INS CO VT 65021 (972)881-6406 1,860,350,570 1,748,503,880 111,846,690 11,719,839 DI LI STONEWALL INS CO RI 22276 (617)234-3871 96,540,478 34,886,667 61,653,811 0 CI MT PI VE	STEWARD RRG	DC	11961	(866)662-8210	1,920,611	525,426	1,395,185	0	CIVE
STONEBRIDGE LIFE INS CO VT 65021 (972)881-6406 1,860,350,570 1,748,503,880 111,846,690 11,719,839 DI LI STONEWALL INS CO RI 22276 (617)234-3871 96,540,478 34,886,667 61,653,811 0 CI MT PI VE	STEWART TITLE GUARANTY CO	TX	50121	(713)625-8100	899,998,188	482,092,455	417,905,733	22,865,802	TI
STONEWALL INS CO RI 22276 (617)234-3871 96,540,478 34,886,667 61,653,811 0 CI MT PI VE	STONEBRIDGE CASUALTY INS CO	ОН	10952	(800)233-4624	176,731,615	105,190,415	71,541,200	2,760,365	CI DI MT PI SU VE
	STONEBRIDGE LIFE INS CO	VT	65021	(972)881-6406	1,860,350,570	1,748,503,880	111,846,690	11,719,839	DILI
STONINGTON INS CO TX 10340 (972)664-7000 233,066,890 177,750,001 55,316,888 3,595,990 CW MT PI SU VE	STONEWALL INS CO	RI	22276	(617)234-3871	96,540,478	34,886,667	61,653,811	0	CI MT PI VE
	STONINGTON INS CO	TX	10340	(972)664-7000	233,066,890	177,750,001	55,316,888	3,595,990	CW MT PI SU VE

CO = COMPANY CORP = CORPORATION INS = INSURANCE RRG = RISK RETENTION GROUP
CI = CASUALTY CP = CAPTIVE INSURER CW = CASUALTY WITH WORKERS' COMPENSATION DI = DISABILITY DS = DENTAL SERVICE
HC = HEALTH CARE SERVICES ORGANIZATION HS = HOSPITAL SERVICE LC = LIFE CARE PROVIDER LP = LIFE CARE PROVICER PROVISIONAL PERMIT
LI = LIFE LR = LIFE AND DISABILITY REINSURANCE MG = MORTGAGE GUARANTY MR = MECHANICAL REIMBURSEMENT REINSURANCE MS = MEDICAL SERVICE
RG = DOMESTIC RISK RETENTION GROUP
SU = SURETY TI = TITLE UR = UNAFFILIATED CREDIT LIFE AND DISABILITY REINSURANCE VA = VARIABLE ANNUITY
VE = VEHICLE VL = VARIABLE LIFE

Financial information is as of 12/31/2004 unless alternative fiscal year end is indicated.
† Fiscal year financial information due August 1 or November 1, 2005 pursuant to A.R.S. § 20-1083.
‡ Financial information was not required during this period or is not available due to regulatory action or notification of merger or withdrawal.

^{*} DBA (Doing Business As)
** Life Care Facility

NAME	DOMICILE	NAIC #	TELEPHONE	ASSETS	LIABILITIES	CAPITAL & SURPLUS	ARIZONA PREMIUMS	AUTHORIZED LINES
STRATFORD INS CO	NH	40436	(201)847-8600	157,344,444	111,407,076	45,937,368	0	CI PI VE
SUA INS CO	IL	40134	(312)924-2813	102,807,638	2,082,711	100,724,927	0	CW MT PI SU VE
SUMMIT CREDIT LIFE INS CO	AZ	85596	(602)254-5866	5,823,903	851,097	4,972,806	0	LR
SUN HEALTH MEDISUN, INC.	AZ	95982	(623)974-7434	23,080,813	16,869,761	6,211,052	117,715,759	HC
SUN LIFE ASSURANCE CO OF CANADA	CANADA	80802	(781)237-6030	12,237,470,616	11,567,475,938	669,994,678	26,006,973	DI LI
SUN LIFE ASSURANCE CO OF CANADA (U.S.)	DE	79065	(781)237-6030	39,173,875,856	37,588,945,002	1,584,930,854	94,278,551	DI LI VA VL
SUN SURETY INS CO	SD	10909	(605)348-1000	6,601,197	3,338,166	3,263,031	133,939	SU
SUNAMERICA LIFE INS CO	AZ	69256	(888)502-0600	68,080,447,356	63,065,827,456	5,014,619,900	10,477,815,433	DILI
SUNSET LIFE INS CO OF AMERICA	MO	69272	(816)753-0034	485,129,358	449,286,500	35,842,857	525,763	DI LI
SUNTRUST INS CO	AZ	85995	(602)254-5866	19,388,790	7,657,008	11,731,782	0	DI LI
SUPERIOR INS CO	FL	12220	(813)887-4878	9,805,960	18,051,399	(5,245,439)	(6,761)	REHABILITATION
SUPERIOR VISION INS, INC.	AZ	60188	(949)461-3300	12,658,698	4,726,724	7,931,974	0	LR
SURETY BONDING CO OF AMERICA	SD	24047	(605)336-0850	8,640,953	1,954,119	6,686,834	132,570	CI SU
SURETY LIFE INS CO	NE	69310	(847)402-5000	37,100,175	26,195,133	10,905,042	612,307	DI LI
SUSQUE-BANCSHARES LIFE INS CO	AZ		(602)254-5866	Fir	nancial Information	on Not Available	†	UR
SUTLIFF LIFE INS CO	AZ	79090	(602)439-4322	906,971	487,457	419,514	0	LR
SUTLIFF WARRANTY CO	AZ	11249	(602)439-4322	3,227,148	2,915,264	311,883	0	MR
SWISS RE LIFE & HEALTH AMERICA INC.	СТ	82627	(914)828-8486	11,823,431,178	9,816,870,586	2,006,560,592	0	DI LI
SWISS REINSURANCE AMERICA CORP	NY	25364	(914)828-8665	11,467,287,733	8,819,554,651	2,647,733,082	0	CW DI MT PI SU VE
SYMETRA LIFE INS CO	WA	68608	(425)376-8000	18,887,872,681	17,749,435,362	1,138,437,319	19,349,103	DI LI VA VL
SYMETRA NATIONAL LIFE INS CO	WA	90581	(425)376-8000	17,190,355	6,388,046	10,802,309	3,133	DI LI
T.H.E. INS CO	LA	12866	(727)367-6900	139,050,281	100,895,502	38,154,779	777,426	CW MT PI SU VE
TEACHERS INS AND ANNUITY ASSOCIATION OF AMERICA	NY	69345	(212)490-9000	163,564,354,330	152,386,954,339	11,177,399,991	96,507,264	DI LI VA
TEACHERS INS CO	IL	22683	(217)789-2500	306,233,324	244,306,282	61,927,042	3,315,349	CI DI MT PI VE
TEB LIFE INS CO	AZ	81604	(703)896-8941	3,310,032	182,349	3,127,683	0	LR
TECHNOLOGY INS CO, INC.	NH	42376	(212)220-7120	98,427,677	66,735,474	31,692,203	1,738,767	CW MT PI SU VE
TEMPLETON FUNDS ANNUITY CO	FL	69604	(813)299-7220	22,217,714	10,637,870	11,579,844	0	LI
TENNESSEE LIFE INS CO	AZ	85502	(615)484-8411	1,126,147	454,753	671,394	0	LR
TERRA INS CO (A RRG)	VT	10113	(802)229-5042	30,995,660	10,289,333	20,706,327	0	CI
TEXAS GENERAL INDEMNITY CO	CO	19526	(319)399-5700	29,994,224	17,296,047	12,698,177	0	CIVE
TEXAS LIFE INS CO	TX	69396	(817)752-6521	874,171,202	841,955,699	32,215,504	837,375	LI
TGG CAPTIVE INS CO	AZ			F	inancial Informati	ion Not Availabl	е	СР
THE COLONNADE *	AZ		(623)975-8704	Fir	nancial Information	on Not Available	; ‡	LP
THRIVENT FINANCIAL FOR LUTHERANS	WI	56014	(612)340-7000	49,323,833,349	46,263,658,233	3,060,175,116	65,757,929	VA DI LI VL
THRIVENT LIFE INS CO	MN	97721	(612)340-7000	3,999,888,342	3,865,880,898	134,007,444	1,599,674	DILI
TIAA-CREF LIFE INS CO	NY	60142	(888)842-5433	3,376,040,795	3,075,962,895	300,077,900	5,293,801	DI LI VA VL
TICOR TITLE INS CO	CA	50067	(312)223-2581	279,982,068	213,900,877	66,081,191	27,317,931	TI
TICOR TITLE INS CO OF FLORIDA	FL	51535	(407)261-2355	110,353,479	76,010,592	34,342,887	5,620,753	TI
TIERONE REINSURANCE CO	AZ		(602)957-4647	Fir	nancial Information	on Not Available	· †	UR
TIG INDEMNITY CO	CA	25496	(972)831-5000	25,724,673	1,989,350	23,735,323	13,057	CW DI MT PI SU VE

CO = COMPANY CORP = CORPORATION INS = INSURANCE RRG = RISK RETENTION GROUP
CI = CASUALTY CP = CAPTIVE INSURER CW = CASUALTY WITH WORKERS' COMPENSATION DI = DISABILITY DS = DENTAL SERVICE
HC = HEALTH CARE SERVICES ORGANIZATION HS = HOSPITAL SERVICE LC = LIFE CARE PROVIDER LP = LIFE CARE PROVICER PROVISIONAL PERMIT
LI = LIFE LR = LIFE AND DISABILITY REINSURANCE MG = MORTGAGE GUARANTY MR = MECHANICAL REIMBURSEMENT REINSURANCE MS = MEDICAL SERVICE
RG = DOMESTIC RISK RETENTION GROUP
SU = SURETY TI = TITLE UR = UNAFFILIATED CREDIT LIFE AND DISABILITY REINSURANCE VA = VARIABLE ANNUITY
VE = VEHICLE VL = VARIABLE LIFE

Financial information is as of 12/31/2004 unless alternative fiscal year end is indicated.
† Fiscal year financial information due August 1 or November 1, 2005 pursuant to A.R.S. § 20-1083.
‡ Financial information was not required during this period or is not available due to regulatory action or notification of merger or withdrawal.

^{*} DBA (Doing Business As)
** Life Care Facility

NAME	DOMICILE	NAIC #	TELEPHONE	ASSETS	LIABILITIES	CAPITAL & SURPLUS	ARIZONA PREMIUMS	AUTHORIZED LINES
TIG INS CO	CA	25534	(972)831-5000	2,148,705,604	1,406,678,414	742,027,190	625,287	CW DI MT PI SU VE
TIG PREMIER INS CO	CA	25518	(713)954-8100	168,486,708	48,570,791	119,915,917	42,925	CW DI MT PI SU VE
TIG SPECIALTY INS CO	CA	25445	(972)831-5000	28,774,790	214,892	28,559,897	6,506	CI MT PI VE
TIPPECANOE LIFE INS CO	AZ		(312)332-0430	Fir	nancial Informatio	n Not Available	†	UR
TITAN INDEMNITY CO	TX	13242	(800)888-8424	116,883,990	22,764,316	94,119,674	0	CI MT PI SU VE
TITAN INS CO	MI	36269	(800)888-8424	92,645,262	16,519,831	76,125,431	29,935,085	CI MT PI SU VE
TITAN INS CO, INC., A RRG	SC	11153	(843)579-2214	5,322,389	3,169,276	2,153,113	0	CI
TITLE INDUSTRY ASSURANCE CO RRG	VT	10084	(802)863-5774	6,058,577	3,035,544	3,023,033	0	CI
TITLE INS CO OF AMERICA	TN	50245	(804)267-8000	13,410,059	4,543,433	8,866,626	0	TI
TITLE RESOURCES GUARANTY CO	TX	50016	(972)644-6500	37,197,908	13,257,286	23,940,622	20,038,295	TI
TM SPECIALTY INS CO	AZ	10738	(212)297-6600	19,334,424	462,739	18,871,685	0	CW
TNUS INS CO	NY	32301	(212)297-6600	114,493,589	69,977,931	44,515,658	0	CI DI MT PI SU VE
TOA REINSURANCE CO OF AMERICA, THE	DE	42439	(973)898-9480	1,175,960,181	845,922,882	330,037,299	0	CI MT PI SU VE
TOKIO MARINE & NICHIDO FIRE INS. CO., LTD. (U.S.BRANCH)	JAPAN	12904	(212)297-6600	1,349,877,977	940,211,637	409,666,340	3,217,980	CW DI MT PI SU VE
TOKIO MARINE AND FIRE INS. CO., LTD. (U.S. BRANCH), THE	NY	12904	Name change (U.S.BRANCI	ed 10/1/04, now kr. H)	nown as TOKIO M	ARINE & NICHII	DO FIRE INS.	CO., LTD.
TOPA INS CO	CA	18031	(310)201-0451	177,119,270	118,105,346	59,013,925	8,584,688	CI MT PI VE
TOTAL DENTAL ADMINISTRATORS HEALTH PLAN, INC.	AZ	52120	(602)266-1995	561,987	427,374	134,613	1,539,412	PD
TOWN & COUNTRY LIFE INS CO	UT	77674	(801)363-5227	5,232,541	2,701,789	2,530,752	0	DI LI
TOYOTA MOTOR INS CO	IA	37621	(310)787-3692	111,939,287	85,602,829	26,336,458	289,381	CI MT PI SU VE
TRACE LIFE INS CO	AZ		(602)200-6900	Fir	nancial Informatio	n Not Available	†	UR
TRADERS INS CO	MO	42749	(816)822-1887	13,334,191	8,265,061	5,069,130	0	CI MT PI VE
TRANS CITY CASUALTY INS CO	AZ	34002	(480)483-6500	10,433,124	5,894,936	4,538,188	7,910,078	CW
TRANS PACIFIC INS CO	NY	41238	(212)297-6600	43,030,380	11,086,764	31,943,616	0	CW MT PI SU VE
TRANS WORLD ASSURANCE CO	CA	69566	(650)348-2300	295,894,029	238,034,189	57,859,839	186,220	DI LI
TRANSAM ASSURANCE CO	AZ	71986	(850)456-7401	3,916,839	953,143	2,963,696	1,969	DI LI
TRANSAMERICA FINANCIAL LIFE INS CO	NY	70688	(914)697-8000	15,790,315,892	15,099,616,524	690,699,368	413,818	DI LI VA
TRANSAMERICA LIFE INS AND ANNUITY CO	NC	69507	(213)742-3111	25,543,641,194	24,665,882,739	877,758,455	28,678,861	DI LI VA
TRANSAMERICA LIFE INS CO	IA	86231	(319)398-8511	44,084,751,627	42,220,417,423	1,864,334,204	163,585,774	DI LI VA VL
TRANSAMERICA OCCIDENTAL LIFE INS CO	IA	67121	(213)742-2111	28,200,020,480	25,457,959,977	2,742,060,503	43,831,539	DI LI VA VL
TRANSATLANTIC REINSURANCE CO	NY	19453	(212)770-2000	7,482,980,176	5,538,530,038	1,944,450,139	0	CW DI MT PI SU VE
TRANS-CITY LIFE INS CO.	AZ	77690	(480)483-6500	19,814,022	11,712,972	8,101,050	3,432,015	DI LI
TRANSCONTINENTAL INS CO	NY	20486	(312)822-5000	92,384,822	3,608,211	88,776,611	7,145,922	CW DI MT PI SU VE
TRANSGUARD INS CO OF AMERICA, INC.	IL	28886	(630)570-3990	206,139,267	142,063,002	64,076,265	1,889,441	CW MT PI SU VE
TRANSNATION TITLE INS CO	AZ	50012	(804)267-8000	194,572,429	119,010,505	75,561,924	45,503,295	TI
TRANSPORT INS CO	ОН	33014	(513)369-5000	60,641,705	43,150,412	17,491,293	0	CW DI MT PI SU VE
TRANSPORTATION INS CO	IL	20494	(312)822-5000	80,024,640	283,910	79,740,730	13,634,756	CW DI MT PI SU VE
TRANSURANCE RRG, INCORPORATED	AZ	11815		6,664,222	4,284,732	2,379,490	0	RG
TRANSWESTERN INS CO	AZ	11119	(559)266-9555	327,944	48,491	279,453	0	LR
TRAVELERS CASUALTY AND SURETY CO	СТ	19038	(860)277-0111	13,576,189,533	10,232,679,669	3,343,509,864	1,527,138	CW DI MT PI SU VE

CO = COMPANY CORP = CORPORATION INS = INSURANCE RRG = RISK RETENTION GROUP
CI = CASUALTY CP = CAPTIVE INSURER CW = CASUALTY WITH WORKERS' COMPENSATION DI = DISABILITY DS = DENTAL SERVICE
HC = HEALTH CARE SERVICES ORGANIZATION HS = HOSPITAL SERVICE LC = LIFE CARE PROVIDER LP = LIFE CARE PROVICER PROVISIONAL PERMIT
LI = LIFE LIFE AND DISABILITY REINSURANCE MG = MORTGAGE GUARANTY MR = MECHANICAL REIMBURSEMENT REINSURANCE MS = MEDICAL SERVICE
RG = DOMESTIC RISK RETENTION GROUP
SU = SURETY TI = TITLE UR = UNAFFILIATED CREDIT LIFE AND DISABILITY REINSURANCE VA = VARIABLE ANNUITY
VE = VEHICLE VL = VARIABLE LIFE

Financial information is as of 12/31/2004 unless alternative fiscal year end is indicated.
† Fiscal year financial information due August 1 or November 1, 2005 pursuant to A.R.S. § 20-1083.
‡ Financial information was not required during this period or is not available due to regulatory action or notification of merger or withdrawal.

^{*} DBA (Doing Business As)
** Life Care Facility

NAME	DOMICILE	NAIC #	TELEPHONE	ASSETS	LIABILITIES	CAPITAL & SURPLUS	ARIZONA /	AUTHORIZED LINES
TRAVELERS CASUALTY AND SURETY CO OF AMERICA	CT	31194	(860)277-0111	2,295,233,475	1,424,761,023	870,472,452	15,641,207	CW DI MT PI SU VE
TRAVELERS CASUALTY AND SURETY CO OF ILLINOIS	CT	19046	Name change	ed 1/1/04, now kno	own as TRAVELE.	RS CASUALTY I	INS CO OF AMI	ERICA
TRAVELERS CASUALTY CO OF CONNECTICUT	СТ	36170	(860)277-0111	301,024,863	225,898,737	75,126,126	0	CW MT PI SU VE
TRAVELERS CASUALTY INS CO OF AMERICA	СТ	19046	(860)277-0111	1,716,694,880	1,292,694,749	424,000,131	0	CW MT PI SU VE
TRAVELERS COMMERCIAL CASUALTY CO	СТ	40282	(860)277-0111	307,132,545	235,222,612	71,909,933	0	CW DI MT PI VE
TRAVELERS COMMERCIAL INS CO	СТ	36137	(860)277-0111	303,605,016	225,145,913	78,459,103	0	CW MT PI SU VE
TRAVELERS INDEMNITY CO OF AMERICA, THE	СТ	25666	(860)277-0111	493,107,796	360,390,289	132,717,507	13,504,028	CW MT PI SU VE
TRAVELERS INDEMNITY CO OF CONNECTICUT, THE	СТ	25682	(860)277-0111	944,884,031	651,174,041	293,709,991	7,039,514	CW DI MT PI SU VE
TRAVELERS INDEMNITY CO OF ILLINOIS, THE	СТ	25674	Name change	ed 1/1/04, now kno	own as TRAVELE.	RS PROPERTY	CASUALTY CO	OF AMERICA
TRAVELERS INDEMNITY CO, THE	СТ	25658	(860)277-0111	13,847,003,555	9,207,661,600	4,639,341,956	21,253,917	CW DI MT PI SU VE
TRAVELERS INS CO, THE (ACCIDENT DEPARTMENT)	СТ	39357	(860)277-0111	67,958,043,231	60,072,262,735	7,885,780,496	38,170	CW VE
TRAVELERS INS CO, THE (LIFE DEPARTMENT)	СТ	87726	(860)308-1000	67,958,043,231	60,072,262,735	7,885,780,496	91,354,364	DI LI VA VL
TRAVELERS LIFE AND ANNUITY CO, THE	CT	80950	(860)308-1000	19,055,741,583	18,113,340,588	942,400,995	34,183,519	DI LI VA VL
TRAVELERS PROPERTY CASUALTY CO OF AMERICA	СТ	25674	(860)277-0111	254,845,869	168,232,754	86,613,114	62,967,501	CW MT PI SU VE
TRAVELERS PROPERTY CASUALTY INS CO	СТ	36161	(860)277-0111	200,114,015	140,731,362	59,382,653	0	CI MT PI VE
TRAVELERS PROTECTIVE ASSOCIATION OF AMERICA, THE	МО	56006	(314)371-0533	11,008,533	1,802,982	9,205,551	5,624	DI
TRENWICK AMERICA REINSURANCE CORP	СТ	34894	(203)353-5500	440,238,995	377,860,822	62,378,173	0	CW MT PI SU VE
TRI CAPTIVE INS CO, INC.	AZ			Fi	nancial Informati	on Not Available	•	СР
TRIAD GUARANTY INS CORP	IL	24350	(336)723-1282	572,412,541	436,751,043	135,661,498	4,067,068	MG
TRIGON HEALTH AND LIFE INS CO	VA	71768	(804)354-7283	13,388,585	920,425	12,468,160	0	DILI
TRINITY UNIVERSAL INS CO	TX	19887	(214)360-8000	3,271,968,256	2,210,759,915	1,061,208,341	186	CI MT PI SU VE
TRINITY UNIVERSAL INS CO OF KANSAS, INC.	KS	15954	(214)360-8000	11,811,061	196,086	11,614,974	0	CI MT PI SU VE
TRITON INS CO	MO	41211	(800)316-5607	679,979,932	302,626,138	377,353,794	(1,055,529)	CI DI MT PI VE
TRIUMPHE CASUALTY CO	PA	41106	(888)601-3871	23,684,445	11,948,655	11,735,789	57,719	CI DI MT PI SU VE
TRUASSURE INS CO	IL	92525	(800)414-4988	2,398,333	28,363	2,369,970	0	DI LI
TRUCK INS EXCHANGE	CA	21709	(213)932-3200	1,215,272,417	866,027,734	349,244,684	35,710,569	CW DI MT PI SU VE
TRUMBULL INS CO	СТ	27120	(860)547-5000	381,801,569	92,867,067	288,934,502	0	CW DI MT PI SU VE
TRUSTEES LIFE INS CO	AZ		(602)254-5866	Fir	nancial Information	n Not Available	†	UR
TRUSTMARK INS CO	IL	61425	(847)615-1500	1,285,202,113	1,110,983,488	174,218,625	14,457,031	DI LI
TRUSTMARK LIFE INS CO	IL	62863	(847)615-1500	597,114,288	522,760,591	74,353,697	29,266,083	DILI
TRYGG-HANSA INS CO, LTD US BRANCH	SWEDEN	33421	(914)624-7780	7,462,686	237,400	7,225,286	0	CI MT PI SU VE
TWIN CITY FIRE INS CO	IN	29459	(860)547-5000	508,805,319	277,751,704	231,053,615	29,812,306	CW DI MT PI SU VE
TWIN LIFE INS CO	AZ	80209	(972)751-5544	1,105,939	234,050	871,888	0	LR
U.S. AEGIS ENERGY INS CO	DE	16624	Name change	ed 5/21/04, now kr	nown as DARWIN	NATIONAL ASS	SURANCE CO	
U.S. FINANCIAL LIFE INS CO	ОН	84530	(513)686-2000	303,536,801	267,458,592	36,078,210	2,944,054	LI
U.S. SPECIALTY INS CO	TX	29599	(713)744-3700	465,798,205	326,105,401	139,692,804	4,304,894	CW DI MT PI
UBS PAINEWEBBER LIFE INS CO	CA	67423	(515)245-2000	38,033,145	16,288,646	21,744,499	0	DI LI VA VL
ULICO CASUALTY CO	DE	37893	(202)682-0900	133,290,179	87,979,096	45,311,083	73,629	CW DI MT PI SU VE
ULLICO LIFE INS CO	TX	86371	(202)682-0900	10,757,677	1,906,785	8,850,892	33,595	DI LI
UNDERWRITER FOR THE PROFESSIONS INS CO	СО	41050	(707)226-0100	160,238,755	83,033,481	77,205,274	0	CI

CO = COMPANY CORP = CORPORATION INS = INSURANCE RRG = RISK RETENTION GROUP
CI = CASUALTY CP = CAPTIVE INSURER CW = CASUALTY WITH WORKERS' COMPENSATION DI = DISABILITY DS = DENTAL SERVICE
HC = HEALTH CARE SERVICES ORGANIZATION HS = HOSPITAL SERVICE LC = LIFE CARE PROVIDER LP = LIFE CARE PROVICER PROVISIONAL PERMIT
LI = LIFE LR = LIFE AND DISABILITY REINSURANCE MG = MORTGAGE GUARANTY MR = MECHANICAL REIMBURSEMENT REINSURANCE MS = MEDICAL SERVICE
RG = DOMESTIC RISK RETENTION GROUP
SU = SURETY TI = TITLE UR = UNAFFILIATED CREDIT LIFE AND DISABILITY REINSURANCE VA = VARIABLE ANNUITY
VE = VEHICLE VL = VARIABLE LIFE

Financial information is as of 12/31/2004 unless alternative fiscal year end is indicated.
† Fiscal year financial information due August 1 or November 1, 2005 pursuant to A.R.S. § 20-1083.
‡ Financial information was not required during this period or is not available due to regulatory action or notification of merger or withdrawal.

^{*} DBA (Doing Business As)
** Life Care Facility

NAME	DOMICILE	NAIC #	TELEPHONE	ASSETS	LIABILITIES	CAPITAL & SURPLUS	ARIZONA PREMIUMS	AUTHORIZED LINES
UNICARE LIFE & HEALTH INS CO	DE	80314	(877)864-2273	1,254,378,878	953,756,792	300,622,086	8,553,605	DI LI
UNIFIED LIFE INS CO	TX	11121	(913)685-2233	61,974,265	50,227,224	11,747,041	7,362	DILI
UNIGARD INDEMNITY CO	WA	25798	(206)641-4321	66,898,961	38,178,411	28,720,550	1,827,993	CW MT PI SU VE
UNIGARD INS CO	WA	25747	(206)641-4321	571,892,399	376,666,155	195,226,244	8,651,812	CW DI MT PI SU VE
UNIMERICA INS CO	WI	91529	(763)797-7126	44,634,288	17,974,560	26,659,728	0	DI LI
UNION BANKERS INS CO	TX	69701	(407)628-1776	95,879,911	88,136,017	7,743,893	235,301	DI LI
UNION CENTRAL LIFE INS CO, THE	ОН	80837	(513)595-2200	6,499,383,676	6,161,654,098	337,729,578	7,187,850	DI LI VA VL
UNION FIDELITY LIFE INS CO	IL	62596	(267)468-3117	19,298,776,599	18,513,801,437	784,975,162	3,259,538	DI LI
UNION INS CO	NE	25844	(515)278-3000	60,298,811	37,420,822	22,877,989	310,473	CW MT PI SU VE
UNION INS CO OF PROVIDENCE	IA	21423	(515)280-2511	75,165,851	45,365,084	29,800,767	2,956,733	CI MT PI VE
UNION LABOR LIFE INS CO, THE	MD	69744	(202)682-0900	3,075,714,825	2,987,438,845	88,275,980	1,516,759	DI LI
UNION SECURITY LIFE INS CO	DE	98884	(770)763-1000	146,237,991	110,249,914	35,988,077	2,122,971	DILI
UNION STANDARD INS CO	OK	38911	(214)719-2400	22,122,921	1,479,973	20,642,948	0	CI MT PI SU VE
UNIONE ITALIANA REINSURANCE CO OF AMERICA, INC.	NY	36048	(402)536-3000	68,825,119	34,653,810	34,171,309	0	CI MT PI SU VE
UNITED AMERICAN INS CO	DE	92916	(972)529-5085	1,079,961,249	904,501,745	175,459,504	12,686,757	DI LI
UNITED AMERICAS INS CO	NY	36285	(212)486-0700	10,094,503	1,088,471	9,006,030	0	SUSPENDED
UNITED BENEFIT LIFE INS CO	ОН	65269	(440)572-2400	5,714,807	2,732,615	2,982,192	0	DILI
UNITED CAPITAL TITLE INS CO	CA	50041	(213)385-3600	35,176,945	18,423,832	16,753,113	22,123,344	TI
UNITED COASTAL INS CO	AZ	28053	(860)223-5000	36,052,803	14,397,134	21,655,669	0	CI DI MT PI SU VE
UNITED CONCORDIA DENTAL PLANS OF ARIZONA, INC.	AZ	52122	(717)612-4364	122,679	37,665	85,014	170,845	PD
UNITED CONCORDIA INS CO	AZ	85766	(800)929-0538	44,854,125	13,733,407	31,120,718	7,230,137	DILI
UNITED DENTAL CARE INS CO	AZ	97870	(816)474-2359	4,226,834	168,024	4,058,809	0	DILI
UNITED DENTAL CARE OF ARIZONA, INC.	AZ	47708	(816)474-2359	8,502,560	1,229,466	7,273,094	10,567,559	PD
UNITED EDUCATORS INS, A RECIPROCAL RRG	VT	10020	(301)907-4908	338,280,495	225,170,864	113,109,631	1,275,164	CI
UNITED FAMILY LIFE INS CO	GA	91693	(770)206-6400	940,453,352	132,054,912	808,398,440	80,595	DILI
UNITED FIDELITY LIFE INS CO	TX	87645	(816)391-2000	601,775,406	428,208,363	173,567,043	277,132	DILI
UNITED FINANCIAL CASUALTY CO	ОН	11770	(440)461-5000	144,998,399	88,257,008	56,741,391	190,311	CI MT PI VE
UNITED FIRE & CASUALTY CO	IA	13021	(319)399-5700	991,560,899	607,589,888	383,971,011	744,213	CI MT PI SU VE
UNITED FIRE & INDEMNITY CO	TX	19496	(409)766-4600	32,412,352	22,379,738	10,032,614	0	CI MT PI VE
UNITED GENERAL TITLE INS CO	СО	51624	(303)292-4848	64,126,824	41,341,910	22,784,914	4,176,846	TI
UNITED GUARANTY CREDIT INS CO	NC	40525	(800)334-0296	18,066,312	1,839,620	16,226,692	3,326	MG
UNITED GUARANTY MORTGAGE INDEMNITY CO	NC	26999	(336)373-0232	108,440,974	87,164,005	21,276,969	75,150	MG
UNITED GUARANTY RESIDENTIAL INS CO	NC	15873	(336)373-0232	1,886,679,806	1,404,890,964	481,788,842	17,396,564	MG
UNITED HEALTHCARE INS CO	СТ	79413	(860)702-5000	6,308,359,384	5,014,921,184	1,293,438,200	590,701,125	DILI
UNITED HEALTHCARE OF ARIZONA, INC.	AZ	96016	(602)664-2600	74,607,425	13,461,495	61,145,930	64,739,696	HC
UNITED HERITAGE LIFE INS CO	ID	63983	(800)657-6351	394,098,935	360,050,878	34,048,057	459,896	DILI
UNITED HOME INS CO, A RRG	VT	10712	(802)864-5599	10,836,168	9,155,296	1,680,872	226,044	CI
UNITED HOME LIFE INS CO	IN	69922	(317)692-7979	46,482,948	36,526,548	9,956,399	116,841	DILI
UNITED INS CO OF AMERICA	IL	69930	(314)819-4300	2,025,667,476	1,699,523,272	326,144,204	28,899	DI LI
UNITED INVESTORS LIFE INS CO	MO	94099	(205)325-4300	2,966,323,498	2,771,818,796	194,504,702	1,241,272	LI VA VL

CO = COMPANY CORP = CORPORATION INS = INSURANCE RRG = RISK RETENTION GROUP
CI = CASUALTY CP = CAPTIVE INSURER CW = CASUALTY WITH WORKERS' COMPENSATION DI = DISABILITY DS = DENTAL SERVICE
HC = HEALTH CARE SERVICES ORGANIZATION HS = HOSPITAL SERVICE LC = LIFE CARE PROVIDER LP = LIFE CARE PROVICER PROVISIONAL PERMIT
LI = LIFE LR = LIFE AND DISABILITY REINSURANCE MG = MORTGAGE GUARANTY MR = MECHANICAL REIMBURSEMENT REINSURANCE MS = MEDICAL SERVICE
RG = DOMESTIC RISK RETENTION GROUP
SU = SURETY TI = TITLE UR = UNAFFILIATED CREDIT LIFE AND DISABILITY REINSURANCE VA = VARIABLE ANNUITY
VE = VEHICLE VL = VARIABLE LIFE

Financial information is as of 12/31/2004 unless alternative fiscal year end is indicated.
† Fiscal year financial information due August 1 or November 1, 2005 pursuant to A.R.S. § 20-1083.
‡ Financial information was not required during this period or is not available due to regulatory action or notification of merger or withdrawal.

^{*} DBA (Doing Business As)
** Life Care Facility

NAME	DOMICILE	NAIC #	TELEPHONE	ASSETS	LIABILITIES	CAPITAL & SURPLUS	ARIZONA /	AUTHORIZED LINES
UNITED LIBERTY LIFE INS CO	KY	82694	(502)244-2420	31,362,392	29,429,765	1,932,627	3,454	DILI
UNITED LIFE INS CO	IA	69973	(319)399-5700	1,395,964,781	1,271,501,394	124,463,387	14,965	DILI
UNITED MISSOURI INS CO	AZ		(602)254-5866	Fin	ancial Informatio	n Not Available	t	UR
UNITED NATIONAL CASUALTY INS CO	IN	11445	(610)664-1500	30,071,141	8,157,527	21,913,614	0	CW DI MT PI SU VE
UNITED NATIONAL SPECIALTY INS CO	WI	41335	(610)664-1500	85,923,803	32,517,236	53,406,567	(1,241)	CW DI MT PI SU VE
UNITED OF OMAHA LIFE INS CO	NE	69868	(402)342-7600	12,937,154,529	11,710,879,431	1,226,275,098	40,941,080	DI LI VA VL
UNITED SECURITY LIFE INS CO OF ILLINOIS	IL	81108	(708)298-1400	26,306,283	18,113,460	8,192,823	5,621,626	DILI
UNITED SERVICES AUTOMOBILE ASSOCIATION	TX	25941	(210)498-2211	14,383,719,578	5,323,560,421	9,060,159,157	123,013,687	CI MT PI VE
UNITED STATES FIDELITY AND GUARANTY CO	MD	25887	(651)310-7911	4,842,602,931	3,101,238,004	1,741,364,927	11,068,298	CW DI MT PI SU VE
UNITED STATES FIRE INS CO	DE	21113	(973)490-6600	2,934,247,259	2,048,966,316	885,280,943	7,250,588	CW DI MT PI SU VE
UNITED STATES LIABILITY INS CO	PA	25895	(610)688-2535	635,171,449	270,760,978	364,410,481	1,799,019	CW PI VE
UNITED STATES LIFE INS. CO. IN THE CITY OF N. Y., THE	NY	70106	(732)922-7000	3,775,218,273	3,373,860,856	401,357,417	7,064,465	DILI
UNITED TEACHER ASSOCIATES INS CO	TX	63479	(512)451-2224	387,000,419	326,418,199	60,582,220	2,875,878	DI LI
UNITED TITLE INS CO	CA	50041	Name change	ed 9/14/04, now kr	nown as UNITED (CAPITAL TITLE	INS CO	
UNITED WISCONSIN INS CO	WI	29157	(414)226-6300	153,776,041	98,613,228	55,162,812	14,553	CW DI
UNITED WISCONSIN LIFE INS CO	WI	97179	Name change	ed 11/30/04, now k	nown as AMERIC	CAN MEDICAL S	SECURITY LIFE	INS CO
UNITED WORLD LIFE INS CO	NE	72850	(402)978-5127	64,184,041	46,704,048	17,479,993	40,900	DILI
UNITRIN AUTO AND HOME INS CO	NY	16063	(904)245-5600	46,871,977	24,169,893	22,702,083	0	CW MT PI SU VE
UNITRIN DIRECT INS CO	IL	10226	(760)599-4700	47,734,556	30,211,347	17,523,209	2,178,521	CI PI VE
UNITRIN DIRECT PROPERTY & CASUALTY CO	IL	10915	(760)599-4700	30,944,797	15,953,257	14,991,540	5,095,012	CI MT PI VE
UNITY FINANCIAL LIFE INS CO	PA	63819	(513)247-0711	28,545,838	22,837,463	5,708,375	94,379	DILI
UNITY MUTUAL LIFE INS CO	NY	70114	(315)448-7000	379,871,275	357,962,967	21,908,308	48,736	LI
UNIVERSAL CASUALTY CO	IL	42862	(847)700-9100	74,902,341	45,242,643	29,659,698	83,166	CI DI MT PI SU VE
UNIVERSAL FIRE & CASUALTY INS CO	IN	32867	(616)662-3900	5,437,193	278,904	5,158,289	18,192	CI PI SU
UNIVERSAL GUARANTY LIFE INS CO	ОН	70130	(217)241-6300	258,909,112	237,048,711	21,860,401	49,107	LI
UNIVERSAL SURETY CO	NE	25933	(402)435-4302	114,746,010	35,430,536	79,315,474	8,162	SU
UNIVERSAL UNDERWRITERS INS CO	KS	41181	(913)339-1000	608,597,750	127,303,237	481,294,512	18,423,483	CW DI MT PI SU VE
UNIVERSAL UNDERWRITERS LIFE INS CO	KS	70173	(913)339-1000	344,806,247	243,171,260	101,634,987	1,572,745	DILI
UNIVEST REINSURANCE CO	AZ	64599	(215)721-2594	1,182,437	475,444	706,994	0	LR
UNUM LIFE INS CO OF AMERICA	ME	62235	(423)755-2277	12,680,887,845	11,479,438,919	1,201,448,926	62,341,445	DILI
UPPER DELAWARE CAPTIVE INS CO	AZ			Fi	nancial Information	on Not Available	9	СР
US HEALTH AND LIFE INS CO	MI	97772	(810)826-4845	24,046,665	17,227,519	6,819,145	1,358	DILI
USAA CASUALTY INS CO	TX	25968	(210)498-8111	4,721,087,571	3,018,610,022	1,702,477,549	101,384,422	CI MT PI VE
USAA GENERAL INDEMNITY CO	TX	18600	(210)498-2211	394,604,786	248,229,918	146,374,868	4,901,457	CI MT PI VE
USAA LIFE INS CO	TX	69663	(210)498-0676	10,117,298,329	9,330,146,077	787,152,252	30,335,962	DI LI VA VL
USABLE LIFE	AR	94358	(501)375-7200	148,865,073	76,740,738	72,124,336	877,913	DILI
USAGENCIES DIRECT INS CO	NY	10413	(225)928-9000	12,246,148	2,452,797	9,793,352	0	VE
USAUTO INS CO, INC.	TN	10336	(800)321-0899	56,005,758	35,959,566	20,046,192	0	CI MT PI SU VE
USLIFE CREDIT LIFE INS CO OF ARIZONA	AZ	97438	(847)517-6000	8,039,708	5,435,284	2,604,424	0	LR
UTICA MUTUAL INS CO	NY	25976	(315)734-2000	1,994,746,341	1,484,459,591	510,286,749	574,824	CW DI MT PI SU VE

CO = COMPANY CORP = CORPORATION INS = INSURANCE RRG = RISK RETENTION GROUP
CI = CASUALTY CP = CAPTIVE INSURER CW = CASUALTY WITH WORKERS' COMPENSATION DI = DISABILITY DS = DENTAL SERVICE
HC = HEALTH CARE SERVICES ORGANIZATION HS = HOSPITAL SERVICE LC = LIFE CARE PROVIDER LP = LIFE CARE PROVICER PROVISIONAL PERMIT
LI = LIFE LR = LIFE AND DISABILITY REINSURANCE MG = MORTGAGE GUARANTY MR = MECHANICAL REIMBURSEMENT REINSURANCE MS = MEDICAL SERVICE
RG = DOMESTIC RISK RETENTION GROUP
SU = SURETY TI = TITLE UR = UNAFFILIATED CREDIT LIFE AND DISABILITY REINSURANCE VA = VARIABLE ANNUITY
VE = VEHICLE VL = VARIABLE LIFE

Financial information is as of 12/31/2004 unless alternative fiscal year end is indicated.
† Fiscal year financial information due August 1 or November 1, 2005 pursuant to A.R.S. § 20-1083.
‡ Financial information was not required during this period or is not available due to regulatory action or notification of merger or withdrawal.

^{*} DBA (Doing Business As)
** Life Care Facility

NAME	DOMICILE	NAIC #	TELEPHONE	ASSETS	LIABILITIES	CAPITAL & SURPLUS	ARIZONA PREMIUMS	AUTHORIZED LINES
VALIANT INS CO	IA	26611	(215)864-4000	19,093,532	3,873,532	15,220,001	(2,415)	CW DI MT PI SU VE
VALLEY FORGE INS CO	PA	20508	(312)822-5000	49,665,836	22,938	49,642,898	6,881,151	CW DI MT PI SU VE
VALLEY FORGE LIFE INS CO	IN	70211	(260)435-8650	3,185,965,567	2,632,514,525	553,451,042	15,180,729	DI LI VA VL
VALLEY INS CO	CA	14133	(541)928-2344	22,680,164	9,908,843	12,771,320	517	CI MT PI SU VE
VALUE HEALTH REINSURANCE, INC.	AZ	89518	(757)459-5200	4,963,664	205,534	4,758,130	0	LR
VANLINER INS CO	AZ	21172	(636)343-9889	345,430,570	240,507,817	104,922,753	1,454,696	CW DI MT PI SU VE
VANTISLIFE INS CO	СТ	68632	(866)826-8471	691,373,777	627,904,612	63,469,165	0	DILI
VARIABLE ANNUITY LIFE INS CO, THE	TX	70238	(713)526-5251	55,765,852,986	53,088,596,114	2,677,256,872	48,146,925	LIVA
VENTURE LIFE INS CO	AZ	99104	(512)343-0600	2,296,596	746,083	1,550,512	0	LR
VEREX ASSURANCE, INC.	WI	18759	(919)846-4100	29,010,662	19,710,515	9,300,147	5,862	MG
VESTA FIRE INS CORP	IL	11762	(205)970-7000	505,954,048	360,473,884	145,480,164	3,066	CI MT PI SU VE
VESTA INS CORP	IL	42668	(205)970-7000	11,707,797	1,196,434	10,511,363	(4,502)	CI MT PI VE
VETERANS LIFE INS CO	IL	81027	(610)648-5000	309,364,655	243,177,875	66,186,780	1,306,066	DILI
VICTORIA AUTOMOBILE INS CO	IN	10644	(440)461-3461	8,164,812	112,338	8,052,474	11,268,337	VE
VICTORIA FIRE & CASUALTY CO	ОН	42889	(440)461-3461	117,023,748	74,323,924	42,699,824	1,163,754	CI MT PI SU VE
VICTORIA SELECT INS CO	ОН	10105	(440)461-3461	7,306,137	104,241	7,201,896	12,525,626	VE
VIGILANT INS CO	NY	20397	(908)903-2000	367,326,514	247,856,859	119,469,655	6,789,533	CW DI MT PI SU VE
VIKING INS CO OF WISCONSIN	CO	13137	(704)522-2000	257,362,080	224,218,705	33,143,375	355,180	VE
VIRGINIA SURETY CO, INC.	IL	40827	(847)953-1500	1,927,446,396	1,465,891,267	461,555,129	7,223,687	CW DI MT PI SU VE
VISION SERVICE PLAN INS CO	СТ	39616	(916)851-5000	257,452,745	57,912,376	199,540,369	15,725,530	DI
VISTA LIFE INS CO	MI	84549	(313)390-6170	27,260,458	10,746,935	16,513,521	0	DI LI
VOYAGER PROPERTY AND CASUALTY INS CO	SC	35971	(770)763-1000	83,061,205	52,773,321	30,287,884	6,949,468	CI DI MT PI
WACHOVIA LIFE INS CO	AZ	72559	(602)254-5866	71,773,433	7,877,266	63,896,167	0	LR
WARNER INS CO	IL	26085	(203)634-7200	24,312,738	7,849,690	16,463,048	218,655	CI MT PI VE
WASHINGTON INTERNATIONAL INS CO	AZ	32778	(630)227-4700	100,092,487	60,720,838	39,371,649	516,544	CI DI MT PI SU VE
WASHINGTON NATIONAL INS CO	IL	70319	(317)817-4100	2,768,852,326	1,992,861,875	775,990,451	3,168,459	DI LI
WAUSAU BUSINESS INS CO	WI	26069	(617)357-9500	145,881,673	104,461,057	41,420,616	674,316	CW MT PI SU VE
WAUSAU UNDERWRITERS INS CO	WI	26042	(617)357-9500	202,467,151	103,402,110	99,065,041	4,296,535	CW DI MT PI SU VE
WELLINGTON LIFE INS CO	AZ	85537	(757)459-5200	7,408,501	2,864,870	4,543,631	0	DI LI
WELLMARK COMMUNITY INS, INC.	IA	83607	(515)245-4999	19,201,200	4,304,319	14,896,881	0	DILI
WESCO INS CO	DE	25011	(908)203-4426	310,110,552	84,713,448	225,397,104	269,702	CI DI MT PI SU VE
WEST AMERICAN INS CO	IN	44393	(513)603-2250	1,884,055,545	1,399,446,499	484,609,046	9,172,843	CW MT PI SU VE
WEST COAST LIFE INS CO	NE	70335	(415)591-8200	2,497,355,225	2,311,418,061	185,937,164	10,098,168	DI LI
WEST VALLEY UNION CLUB LIFE CARE CENTER, INC.	AZ	95622	(623)933-1478	Fir	ancial Informatio	n Not Available	‡	LP
WESTCHESTER FIRE INS CO	NY	21121	(215)640-1000	1,892,152,803	1,391,972,987	500,179,816	6,410,917	CW DI MT PI SU VE
WESTCOR LAND TITLE INS CO	CA	50050	(702)253-5100	19,938,999	12,029,637	7,909,361	3,274,837	TI
WESTERN AGRICULTURAL INS CO	AZ	27871	(515)225-5400	112,789,236	73,630,447	39,158,789	53,397,936	CW DI MT PI SU VE
WESTERN AND SOUTHERN LIFE INS CO	ОН	70483	(513)629-1800	8,055,203,022	5,130,699,866	2,924,503,156	1,422,122	DILI
WESTERN DIVERSIFIED CASUALTY INS CO	WI	30830	(212)651-6500	10,392,339	156,279	10,236,060	(499)	CI MT PI SU VE
WESTERN GENERAL INS CO	CA	27502	(818)880-9070	77,247,937	52,302,516	24,945,421	1,906,870	CI PI VE

CO = COMPANY CORP = CORPORATION INS = INSURANCE RRG = RISK RETENTION GROUP
CI = CASUALTY CP = CAPTIVE INSURER CW = CASUALTY WITH WORKERS' COMPENSATION DI = DISABILITY DS = DENTAL SERVICE
HC = HEALTH CARE SERVICES ORGANIZATION HS = HOSPITAL SERVICE LC = LIFE CARE PROVIDER LP = LIFE CARE PROVICER PROVISIONAL PERMIT
LI = LIFE LR = LIFE AND DISABILITY REINSURANCE MG = MORTGAGE GUARANTY MR = MECHANICAL REIMBURSEMENT REINSURANCE MS = MEDICAL SERVICE
RG = DOMESTIC RISK RETENTION GROUP
SU = SURETY TI = TITLE UR = UNAFFILIATED CREDIT LIFE AND DISABILITY REINSURANCE VA = VARIABLE ANNUITY
VE = VEHICLE VL = VARIABLE LIFE

Financial information is as of 12/31/2004 unless alternative fiscal year end is indicated.
† Fiscal year financial information due August 1 or November 1, 2005 pursuant to A.R.S. § 20-1083.
‡ Financial information was not required during this period or is not available due to regulatory action or notification of merger or withdrawal.

^{*} DBA (Doing Business As)
** Life Care Facility

NAME	DOMICILE	NAIC #	TELEPHONE	ASSETS	LIABILITIES	CAPITAL & SURPLUS	ARIZONA PREMIUMS	AUTHORIZED LINES
WESTERN HERITAGE INS CO	AZ	37150	(480)951-0703	92,747,979	15,861,393	76,886,586	1,678,018	CI DI MT PI SU VE
WESTERN HOME INS CO	MN	26395	(952)842-9800	26,533,309	15,685,994	10,847,316	(12,693)	CI MT PI
WESTERN INS RRG, INC.	AZ	11978		632,122	129,786	502,336	0	RG
WESTERN NATIONAL ASSURANCE CO	WA	24465	(952)835-5350	30,914,831	22,993,515	7,921,316	0	CI DI MT PI SU VE
WESTERN PACIFIC MUTUAL INS CO, A RRG	CO	40940	(303)388-5688	111,637,606	56,865,325	54,772,281	288,712	CI
WESTERN RESERVE LIFE ASSURANCE CO. OF OHIO	ОН	91413	(813)585-6565	10,099,002,779	9,821,081,459	277,921,320	31,029,086	DI LI VA VL
WESTERN SURETY CO	SD	13188	(605)336-0850	786,746,041	534,332,084	252,413,957	5,837,853	CI SU
WESTERN UNITED INS CO	CA	37770	(949)474-4100	80,181,757	34,052,478	46,129,279	4,585,667	CI PI VE
WESTERN UNITED LIFE ASSURANCE CO	WA	77925	(509)835-2500	1,339,790,330	1,276,448,648	63,341,682	6,382,864	REHABILITATION
WESTERN-SOUTHERN LIFE ASSURANCE CO	ОН	92622	(513)629-1800	8,898,574,141	8,405,670,596	492,903,545	8,910,892	DI LI VA
WESTFIELD INS CO	ОН	24112	(330)887-0101	1,825,649,494	1,308,081,247	517,568,247	8,024,898	CW DI MT PI SU VE
WESTFIELD NATIONAL INS CO	ОН	24120	(330)887-0101	376,154,724	247,025,241	129,129,483	0	CW DI MT PI SU VE
WESTMARK LIFE INS CO	AZ		(847)572-6864	Fir	nancial Informatio	n Not Available	†	UR
WESTMINSTER VILLAGE **	AZ	95419	(480)451-2000	52,299,708	67,577,642	(15,277,934)	0	LC
WESTPORT INS CORP	MO	34207	(913)676-5200	1,216,167,614	875,502,799	340,664,815	16,717,573	CW DI MT PI SU VE
WESTPORT LIFE INS CO	AZ	62332	(602)254-5866	19,305,713	10,548,782	8,756,931	0	LR
WESTWARD LIFE INS CO	AZ	78301	(562)420-6103	49,811,920	7,417,258	42,394,662	18,840	DILI
WILLIAMSBURG NATIONAL INS CO	CA	25780	(562)404-3506	28,310,878	12,731,779	15,579,099	43,690	CW MT PI SU VE
WILSHIRE INS CO	NC	13234	(919)833-1600	156,977,484	92,654,228	64,323,256	12,913,172	CI DI MT PI SU VE
WILSON CAPTIVE INS CO	AZ			Fi	nancial Information	on Not Available	9	СР
WINDSOR INS CO	IN	12599	(770)951-5599	390,774,069	258,935,097	131,838,972	1,623,286	CI MT PI SU VE
WINDSOR LIFE INS CO	TX	65960	(214)559-0850	2,818,889	193,923	2,624,966	59,743	DILI
WOMAN'S LIFE INS SOCIETY	MI	56170	(810)985-5191	175,075,426	144,888,112	30,187,314	15,157	LI
WOODMEN OF THE WORLD LIFE INS SOCIETY	NE	57320	(402)342-1890	6,873,264,452	6,183,266,128	689,998,324	5,229,950	VA DI LI VL
WORKMEN'S AUTO INS CO	CA	13250	(213)747-6492	66,193,111	49,875,835	16,317,276	775,333	CI MT PI SU VE
WORKMEN'S LIFE INS CO	AZ	78409	(213)747-6492	2,372,244	16,761	2,355,483	0	DILI
WORLD INS CO	NE	70629	(402)496-8000	211,637,759	134,270,646	77,367,113	3,109,282	DILI
WTC CAPTIVE INS CO, INC.	AZ			Fi	nancial Information	on Not Available	9	СР
XL CAPITAL ASSURANCE INC.	NY	20311	(212)478-3400	341,937,445	144,232,151	197,705,294	1,941,721	SU
XL INS AMERICA, INC.	DE	24554	(203)964-5235	482,264,827	316,924,535	165,340,292	2,510,423	CW MT PI SU VE
XL INS CO OF NEW YORK, INC.	NY	40193	(203)964-5200	141,267,928	97,072,428	44,195,500	0	CI MT PI SU VE
XL LIFE INS AND ANNUITY CO	IL	88080	(847)517-2990	705,538,666	619,017,391	86,521,275	(18)	DILI
XL REINSURANCE AMERICA INC.	NY	20583	(203)964-5200	4,415,380,226	2,639,973,377	1,775,406,849	0	CW MT PI SU VE
XL SPECIALTY INS CO	DE	37885	(203)964-5200	633,571,803	493,411,904	140,159,899	20,858,984	CW MT PI SU VE
YADKIN VALLEY LIFE INS CO	AZ	90735	(919)716-2266	428,390	54,411	373,979	0	LR
YORK INS CO	IL	24325	(401)453-7000	40,454,198	37,288,280	3,165,917	0	CW MT PI
YOSEMITE INS CO	IN	26220	(812)468-5338	445,313,477	96,528,016	348,785,461	634,226	CI DI MT PI SU VE
ZALE INDEMNITY CO	TX	30325	(972)580-4080	12,118,971	3,443,632	8,675,339	0	CI MT PI SU
ZALE LIFE INS CO	AZ	71323	(972)580-4080	12,187,960	3,038,641	9,149,319	51,719	DILI
ZENITH INS CO	CA	13269	(818)713-1000	1,971,228,945	1,397,958,795	573,270,150	989,052	CW MT PI SU VE

Company Names:

CO = COMPANY CORP = CORPORATION INS = INSURANCE RRG = RISK RETENTION GROUP
CI = CASUALTY CP = CAPTIVE INSURER CW = CASUALTY WITH WORKERS' COMPENSATION DI = DISABILITY DS = DENTAL SERVICE
HC = HEALTH CARE SERVICES ORGANIZATION HS = HOSPITAL SERVICE LC = LIFE CARE PROVIDER LP = LIFE CARE PROVICER PROVISIONAL PERMIT
LI = LIFE LR = LIFE AND DISABILITY REINSURANCE MG = MORTGAGE GUARANTY MR = MECHANICAL REIMBURSEMENT REINSURANCE MS = MEDICAL SERVICE
RG = DOMESTIC RISK RETENTION GROUP
SU = SURETY TI = TITLE UR = UNAFFILIATED CREDIT LIFE AND DISABILITY REINSURANCE VA = VARIABLE ANNUITY
VE = VEHICLE VL = VARIABLE LIFE

Financial information is as of 12/31/2004 unless alternative fiscal year end is indicated.
† Fiscal year financial information due August 1 or November 1, 2005 pursuant to A.R.S. § 20-1083.
‡ Financial information was not required during this period or is not available due to regulatory action or notification of merger or withdrawal.

^{*} DBA (Doing Business As)
** Life Care Facility

NAME	DOMICILE	NAIC #	TELEPHONE	ASSETS	LIABILITIES	CAPITAL & SURPLUS	ARIZONA PREMIUMS	AUTHORIZED LINES
ZIONS LIFE INS CO	AZ	60470	(801)844-4632	1,770,376	9,052	1,761,328	0	LR
ZURICH AMERICAN INS CO	NY	16535	(847)605-6000	25,058,754,305	20,134,147,346	4,924,606,959	101,786,812	CW DI MT PI PL SU VE
ZURICH AMERICAN INS CO OF ILLINOIS	IL	27855	(847)605-6000	45,425,011	947,175	44,477,836	(378,801)	CW MT PI SU VE
ZURICH LIFE INS CO OF AMERICA	IL	70661	Name change	d 11/1/04, now kn	own as CHASE II	VS LIFE CO		
21ST CENTURY INS CO OF ARIZONA	TX	10245	Name change	d 10/13/04, now k	nown as 21ST CE	ENTURY INS CO	O OF THE SOU	ITHWEST
21ST CENTURY INS CO OF THE SOUTHWEST	TX	10245	(818)704-3682	3,070,147	0	3,070,147	27,758,331	CI MT PI SU VE
5 STAR LIFE INS CO	LA	77879	(703)706-5975	138,423,187	89,104,354	49,318,833	1,381,688	DILI

Company Names: Authorized Lines:

CO = COMPANY CORP = CORPORATION INS = INSURANCE RRG = RISK RETENTION GROUP
CI = CASUALTY CP = CAPTIVE INSURER CW = CASUALTY WITH WORKERS' COMPENSATION DI = DISABILITY DS = DENTAL SERVICE
HC = HEALTH CARE SERVICES ORGANIZATION HS = HOSPITAL SERVICE LC = LIFE CARE PROVIDER LP = LIFE CARE PROVICER PROVISIONAL PERMIT
LI = LIFE LIFE AND DISABILITY REINSURANCE MG = MORTGAGE GUARANTY MR = MECHANICAL REIMBURSEMENT REINSURANCE MS = MEDICAL SERVICE
RG = DOMESTIC RISK RETENTION GROUP
SU = SURETY TI = TITLE UR = UNAFFILIATED CREDIT LIFE AND DISABILITY REINSURANCE VA = VARIABLE ANNUITY
VE = VEHICLE VL = VARIABLE LIFE

Financial information is as of 12/31/2004 unless alternative fiscal year end is indicated.
† Fiscal year financial information due August 1 or November 1, 2005 pursuant to A.R.S. § 20-1083.
‡ Financial information was not required during this period or is not available due to regulatory action or notification of merger or withdrawal.

^{*} DBA (Doing Business As)
** Life Care Facility

Top 25 Admitted Premium Writers for Select Lines of Business

FIRE

2004 Ranking of Top Twenty-Five Insurers by Premiums Written

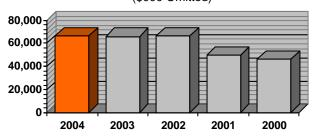
(\$000 Omitted)

		(Φ	ooo Oiiii	ileu)	PREMIUMS	PREMIUMS	LOSSES	LOSSES	LOSS
	NAIC#	INSURER NAME	Marke	t Share	WRITTEN	EARNED	PAID	INCURRED	RATIO
_			'04	('03)	(1)	(2)	(3)	(4)	(4)/(2)
1.	42978	AMERICAN SECURITY INS CO	9.5%	(8.8%)	6,287	6,221	655	592	9.5%
2.	18988	AUTO-OWNERS INS CO	9.0%	(7.0%)	5,943	5,089	1,870	2,157	42.4%
3.	41297	SCOTTSDALE INS CO	7.8%	(7.1%)	5,175	5,032	1,351	1,131	22.5%
4.	25658	TRAVELERS INDEMNITY CO, THE	5.1%	(7.3%)	3,388	4,264	163	(410)	(9.6%)
5.	21482	FACTORY MUTUAL INS CO	4.4%	(7.2%)	2,948	3,630	465	7,399	203.9%
6.	35300	ALLIANZ GLOBAL RISKS US INS CO	3.7%	(4.4%)	2,465	2,558	0	(805)	(31.5%)
7.	21113	UNITED STATES FIRE INS CO	2.7%	(2.3%)	1,809	1,698	191	68	4.0%
8.	39306	FIDELITY AND DEPOSIT CO OF MARYLAND	2.7%	(0.6%)	1,799	1,332	753	602	45.2%
9.	21458	EMPLOYERS INS CO OF WAUSAU	2.5%	(2.9%)	1,632	1,703	318	46	2.7%
10.	25674	TRAVELERS PROPERTY CASUALTY CO OF AMERICA	2.3%	(2.6%)	1,528	1,708	9	(189)	(11.1%)
11.	26247	AMERICAN GUARANTEE AND LIABILITY INS CO	2.1%	(1.6%)	1,421	1,387	315	69	4.9%
12.	10014	AFFILIATED FM INS CO	2.1%	(2.3%)	1,415	1,368	165	(190)	(13.9%)
13.	19682	HARTFORD FIRE INS CO	2.1%	(3.2%)	1,407	1,643	16	101	6.1%
14.	11185	FOREMOST INS CO OF GRAND RAPIDS, MI	2.1%	(1.4%)	1,361	1,092	251	239	21.9%
15.	34207	WESTPORT INS CORP	1.9%	(2.1%)	1,253	1,308	25	35	2.7%
16.	23469	AMERICAN MODERN HOME INS CO	1.9%	(1.9%)	1,241	1,225	158	62	5.0%
17.	21415	EMPLOYERS MUTUAL CASUALTY CO	1.9%	(1.8%)	1,227	1,200	455	186	15.5%
18.	24813	BALBOA INS CO	1.8%	(2.5%)	1,204	1,315	289	351	26.7%
19.	25941	UNITED SERVICES AUTOMOBILE ASSOCIATION	1.7%	(1.4%)	1,098	999	415	318	31.9%
20.	16535	ZURICH AMERICAN INS CO	1.6%	(2.7%)	1,055	1,280	0	194	15.2%
21.	24767	ST. PAUL FIRE AND MARINE INS CO	1.5%	(1.6%)	1,012	1,130	179	369	32.7%
22.	22314	RSUI INDEMNITY CO	1.5%	(0.7%)	968	627	0	31	4.9%
23.	10071	ENCOMPASS INS CO OF AMERICA	1.2%	(0.1%)	776	449	103	122	27.1%
24.	24554	XL INS AMERICA, INC.	1.1%	(0.4%)	718	443	0	(166)	(37.4%)
25.	25968	USAA CASUALTY INS CO	1.0%	(0.7%)	691	580	7	323	55.7%
		Current Year Top 25:	75.1%		49,824	49,280	8,153	12,637	25.6%
		Total for Current Year: 252 Insurers	;		66,317	65,143	16,244	18,133	27.8%
		Prior Year: 264 Insurers	;		65,817	64,290	21,607	24,629	38.3%

CO = COMPANY CORP = CORPORATION INS = INSURANCE RRG = RISK RETENTION GROUP

Note: Due to rounding, numbers may not produce the totals presented.

Insurers Reporting may include insurers that did not have any written premiums but may have reported other activity such as Direct Premiums Earned, Dividends Paid, Losses Paid and Losses Incurred.



HOMEOWNERS MULTIPLE PERIL

2004 Ranking of Top Twenty-Five Insurers by Premiums Written

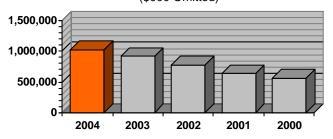
(\$000 Omitted)

	NAIC#	INSURER NAME	Market Share	PREMIUMS WRITTEN	PREMIUMS EARNED	LOSSES PAID	LOSSES INCURRED	LOSS RATIO
	147110#	INSORER IV WIL	'04 ('03)	(1)	(2)	(3)	(4)	(4)/(2)
1.	25143	STATE FARM FIRE AND CASUALTY CO	20.4% (21.3%)	207,415	201,899	65,501	59,939	29.7%
2.	21598	FARMERS INS CO OF ARIZONA	14.0% (15.1%)	142,342	140,934	47,258	41,583	29.5%
3.	19275	AMERICAN FAMILY MUTUAL INS CO	11.1% <i>(10.7%)</i>	113,159	105,206	39,478	38,551	36.6%
4.	19240	ALLSTATE INDEMNITY CO	6.5% (4.8%)	66,437	54,411	16,145	19,400	35.7%
5.	19232	ALLSTATE INS CO	5.0% (6.1%)	51,214	53,497	19,195	15,635	29.2%
6.	25941	UNITED SERVICES AUTOMOBILE ASSOCIATION	2.7% (2.7%)	27,683	26,182	9,458	8,976	34.3%
7.	23035	LIBERTY MUTUAL FIRE INS CO	2.2% (1.3%)	22,334	16,492	4,753	6,490	39.4%
8.	11185	FOREMOST INS CO OF GRAND RAPIDS, MI	2.1% (2.0%)	21,699	20,303	8,619	9,364	46.1%
9.	25968	USAA CASUALTY INS CO	2.0% (2.0%)	20,817	19,254	7,963	7,501	39.0%
10.	10071	ENCOMPASS INS CO OF AMERICA	1.7% (0.1%)	17,496	10,444	2,861	3,776	36.2%
11.	20990	COUNTRY MUTUAL INS CO	1.6% (1.4%)	15,988	14,730	4,035	4,791	32.5%
12.	34690	PROPERTY AND CASUALTY INS CO OF HARTFORD	1.5% (1.3%)	15,362	13,547	4,359	4,277	31.6%
13.	19623	AMERICAN SUMMIT INS CO	1.4% <i>(1.7%)</i>	14,340	14,808	4,737	3,885	26.2%
14.	37478	HARTFORD INS CO OF THE MIDWEST	1.4% (1.6%)	14,278	14,550	7,747	8,582	59.0%
15.	20346	PACIFIC INDEMNITY CO	1.3% <i>(1.2%)</i>	13,633	12,604	4,258	3,787	30.0%
16.	29424	HARTFORD CASUALTY INS CO	1.1% (1.4%)	11,399	12,175	3,461	2,895	23.8%
17.	19070	STANDARD FIRE INS CO	1.0% (1.3%)	10,460	11,338	4,111	2,794	24.6%
18.	37710	FIRST AMERICAN PROPERTY & CASUALTY INS CO	1.0% (0.9%)	10,068	9,235	4,856	5,535	59.9%
19.	19941	AMERICAN COMMERCE INS CO	1.0% (0.9%)	9,755	9,228	3,523	2,525	27.4%
20.	24740	SAFECO INS CO OF AMERICA	0.9% (1.1%)	9,446	9,828	3,019	2,846	29.0%
21.	26298	METROPOLITAN PROPERTY AND CASUALTY INS CO	0.9% (0.6%)	9,248	7,405	3,355	3,493	47.2%
22.	27871	WESTERN AGRICULTURAL INS CO	0.8% (0.8%)	8,559	8,168	2,777	3,058	37.4%
23.	32700	OWNERS INS CO	0.7% (0.7%)	7,500	6,822	2,880	2,433	35.7%
24.	19062	AUTOMOBILE INS CO OF HARTFORD, CT	0.7% (0.3%)	7,225	4,748	851	1,015	21.4%
25.	11800	FOREMOST PROPERTY AND CASUALTY INS CO	0.6% (0.6%)	6,268	5,996	3,178	3,049	50.9%
		Current Year Top 25:	83.9%	854,124	803,805	278,378	266,181	33.1%
		Total for Current Year: 193 Insurers		1,017,914	966,650	341,978	326,658	33.8%
		Prior Year: 195 Insurers		911,328	850,351	420,650	441,190	51.9%

CO = COMPANY CORP = CORPORATION INS = INSURANCE RRG = RISK RETENTION GROUP

Note: Due to rounding, numbers may not produce the totals presented.

Insurers Reporting may include insurers that did not have any written premiums but may have reported other activity such as Direct Premiums Earned, Dividends Paid, Losses Paid and Losses Incurred.



COMMERCIAL MULTIPLE PERIL

2004 Ranking of Top Twenty-Five Insurers by Premiums Written

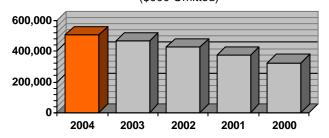
(\$000 Omitted)

	NAIC#	INSURER NAME	Market	Share	PREMIUMS WRITTEN	PREMIUMS EARNED	LOSSES PAID	LOSSES INCURRED	LOSS RATIO
	10.110#	THOUSE TO WITE	'04	('03)	(1)	(2)	(3)	(4)	(4)/(2)
1.	32700	OWNERS INS CO	5.5%	(6.2%)	27,532	29,765	11,978	24,471	82.2%
2.	29424	HARTFORD CASUALTY INS CO	5.2%	(4.8%)	26,279	24,262	7,221	5,342	22.0%
3.	19275	AMERICAN FAMILY MUTUAL INS CO	4.8%	(4.1%)	23,977	22,151	4,949	6,874	31.0%
4.	25143	STATE FARM FIRE AND CASUALTY CO	4.5%	(4.5%)	22,759	22,015	6,428	5,686	25.8%
5.	21709	TRUCK INS EXCHANGE	3.7%	(3.4%)	18,402	17,330	5,190	5,286	30.5%
6.	18988	AUTO-OWNERS INS CO	3.4%	(3.3%)	16,861	16,942	6,230	12,367	73.0%
7.	21652	FARMERS INS EXCHANGE	3.3%	(3.4%)	16,380	16,559	6,350	6,301	38.1%
8.	25674	TRAVELERS PROPERTY CASUALTY CO OF AMERICA	3.2%	(3.4%)	16,086	16,032	5,239	5,754	35.9%
9.	20281	FEDERAL INS CO	3.2%	(2.7%)	15,855	14,839	1,082	2,689	18.1%
10.	21598	FARMERS INS CO OF ARIZONA	2.8%	(2.4%)	14,281	13,174	4,412	4,957	37.6%
11.	19100	AMCO INS CO	2.6%	(2.2%)	13,059	11,847	5,061	6,946	58.6%
12.	19232	ALLSTATE INS CO	2.3%	(1.7%)	11,648	9,590	2,891	3,731	38.9%
13.	41785	COLORADO CASUALTY INS CO	2.3%	(2.1%)	11,522	10,678	2,347	3,327	31.2%
14.	18058	PHILADELPHIA INDEMNITY INS CO	2.1%	(1.9%)	10,373	9,519	4,168	5,888	61.8%
15.	19356	MARYLAND CASUALTY CO	1.9%	(1.5%)	9,740	7,665	4,093	10,254	133.8%
16.	21857	AMERICAN INS CO, THE	1.9%	(1.7%)	9,413	9,082	1,037	2,177	24.0%
17.	19372	NORTHERN INS CO OF NEW YORK	1.8%	(1.4%)	8,920	8,362	2,490	5,445	65.1%
18.	37206	CONTRACTORS BONDING AND INS CO	1.7%	(1.9%)	8,784	8,687	2,242	3,829	44.1%
19.	19682	HARTFORD FIRE INS CO	1.7%	(1.8%)	8,729	8,765	4,641	4,488	51.2%
20.	25615	CHARTER OAK FIRE INS CO	1.7%	(1.8%)	8,688	8,536	3,944	4,548	53.3%
21.	21873	FIREMAN'S FUND INS CO	1.6%	(2.7%)	8,205	8,258	4,863	3,922	47.5%
22.	27871	WESTERN AGRICULTURAL INS CO	1.6%	(1.6%)	7,939	7,415	3,186	6,265	84.5%
23.	10677	CINCINNATI INS CO	1.4%	(1.2%)	6,994	6,578	1,474	1,482	22.5%
24.	20443	CONTINENTAL CASUALTY CO	1.2%	(1.3%)	6,107	5,883	979	166	2.8%
25.	39217	QBE INS CORP	1.1%	(0.9%)	5,630	5,169	1,311	2,396	46.4%
		Current Year Top 25:	66.5%		334,165	319,102	103,805	144,590	45.3%
		Total for Current Year: 279 Insurers			502,742	483,867	195,733	224,226	46.3%
		Prior Year: 287 Insurers			465,464	440,309	218,293	264,647	60.1%

CO = COMPANY CORP = CORPORATION INS = INSURANCE RRG = RISK RETENTION GROUP

Note: Due to rounding, numbers may not produce the totals presented.

Insurers Reporting may include insurers that did not have any written premiums but may have reported other activity such as Direct Premiums Earned, Dividends Paid, Losses Paid and Losses Incurred.



MEDICAL MALPRACTICE

2004 Ranking of Top Twenty-Five Insurers by Premiums Written

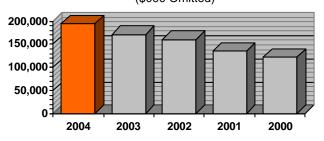
(\$000 Omitted)

	NAIC#	INSURER NAME		Share	WRITTEN	PREMIUMS EARNED	LOSSES PAID	LOSSES INCURRED	LOSS RATIO
_		MUTUAL INC OO OF ADIZONA	'04	('03)	(1)	(2)	(3)	(4)	(4)/(2)
		MUTUAL INS CO OF ARIZONA		(72.6%)	150,289	152,307	48,183	100,479	66.0%
2.	11843	MEDICAL PROTECTIVE CO, THE	6.3%	(7.0%)	12,251	12,265	1,885	15,169	123.7%
3.	44083	PREFERRED PHYSICIANS MEDICAL RRG, INC.	2.7%	(2.6%)	5,332	5,242	2,765	5,399	103.0%
4.	34495	DOCTORS' CO, AN INTERINSURANCE EXCHANGE, THE	2.3%	(1.6%)	4,421	5,060	2,388	1,791	35.4%
5.	20443	CONTINENTAL CASUALTY CO	1.8%	(2.9%)	3,542	3,416	4,784	(1,303)	(38.2%)
6.	20427	AMERICAN CASUALTY CO OF READING, PENNSYLVANIA	1.1%	(0.9%)	2,093	1,900	466	258	13.6%
7.	44105	OPHTHALMIC MUTUAL INS. CO., RRG	1.0%	(1.0%)	1,956	1,761	400	(525)	(29.8%)
8.	22810	CHICAGO INS CO	0.9%	(0.8%)	1,705	1,682	603	1,828	108.6%
9.	19445	NATIONAL UNION FIRE INS CO OF PITTSBURGH, PA	0.9%	(0.6%)	1,697	1,396	0	786	56.3%
10.	37656	${\tt ANESTHESIOLOGISTS\ PROFESSIONAL\ ASSURANCE\ CO}$	0.8%	(0.8%)	1,570	1,396	21	838	60.0%
11.	15865	NCMIC INS CO	0.6%	(0.7%)	1,252	1,203	608	1,144	95.1%
12.	21857	AMERICAN INS CO, THE	0.6%	(0.6%)	1,181	1,133	75	(472)	(41.7%)
13.	14460	PODIATRY INS CO OF AMERICA, A MUTUAL CO	0.5%	(0.4%)	954	854	605	143	16.7%
14.	44121	OMS NATIONAL INS CO, RRG	0.5%	(0.5%)	911	847	18	212	25.0%
15.	12167	CHARITABLE SERVICE PROVIDERS RRG	0.5%	(0.0%)	897	70	0	32	45.4%
16.	22217	GULF INS CO	0.4%	(0.4%)	789	775	839	(267)	(34.5%)
17.	22667	ACE AMERICAN INS CO	0.3%	(0.5%)	673	591	470	595	100.7%
18.	23809	GRANITE STATE INS CO	0.3%	(0.3%)	529	504	(7)	782	155.2%
19.	21709	TRUCK INS EXCHANGE	0.2%	(0.9%)	340	489	6,462	(536)	(109.5%)
20.	39152	AMERICAN HEALTHCARE INDEMNITY CO	0.2%	(0.4%)	339	337	980	251	74.4%
21.	10232	AMERICAN ASSOCIATION OF ORTHODONTISTS INS. CO.	(0.1%	(0.1%)	265	239	40	39	16.2%
22.	18767	CHURCH MUTUAL INS CO	0.1%	(0.1%)	217	233	300	412	176.4%
23.	13714	PHARMACISTS MUTUAL INS CO	0.1%	(0.1%)	216	211	0	(26)	(12.3%)
24.	25534	TIG INS CO	0.1%	(1.3%)	214	941	3,532	4,755	505.2%
25.	19720	AMERICAN ALTERNATIVE INS CORP	0.1%	(0.1%)	161	149	0	(30)	(20.3%)
		Current Year Top 25:	99.2%		193,794	195,003	75,417	131,751	67.6%
		Total for Current Year: 84 Insurers			195,346	196,921	91,538	129,983	66.0%
		Prior Year: 77 Insurers			171,328	155,842	109,134	111,913	71.8%

CO = COMPANY CORP = CORPORATION INS = INSURANCE RRG = RISK RETENTION GROUP

Note: Due to rounding, numbers may not produce the totals presented.

Insurers Reporting may include insurers that did not have any written premiums but may have reported other activity such as Direct Premiums Earned, Dividends Paid, Losses Paid and Losses Incurred.



WORKERS' COMPENSATION

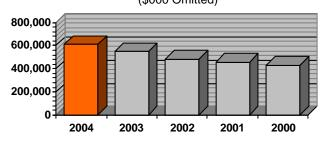
2004 Ranking of Top Twenty-Five Insurers by Premiums Written

(\$000 Omitted)

	NAIC#	INSURER NAME	Market	Share	PREMIUMS WRITTEN	PREMIUMS EARNED	LOSSES PAID	LOSSES INCURRED	LOSS RATIO
	10.110#	THOO RENT WILL	'04	('03)	(1)	(2)	(3)	(4)	(4)/(2)
1.	36714	ARIZONA STATE COMPENSATION FUND *	59.5%	(58.6%)	363,150	363,150	232,042	421,245	116.0%
2.	25674	TRAVELERS PROPERTY CASUALTY CO OF AMERICA	3.1%	(3.3%)	19,018	18,391	7,370	14,278	77.6%
3.	19380	AMERICAN HOME ASSURANCE CO	3.0%	(1.7%)	18,567	13,784	8,181	19,076	138.4%
4.	29459	TWIN CITY FIRE INS CO	2.5%	(1.5%)	15,489	14,308	5,636	16,083	112.4%
5.	23035	LIBERTY MUTUAL FIRE INS CO	2.1%	(1.7%)	13,109	13,350	8,587	11,055	82.8%
6.	19410	COMMERCE AND INDUSTRY INS CO	2.1%	(1.5%)	12,606	11,403	2,798	6,035	52.9%
7.	16535	ZURICH AMERICAN INS CO	1.5%	(1.3%)	8,998	8,648	4,291	6,916	80.0%
8.	20494	TRANSPORTATION INS CO	1.3%	(2.0%)	7,931	8,307	5,481	5,055	60.9%
9.	22179	REPUBLIC INDEMNITY CO OF AMERICA	1.3%	(1.4%)	7,810	7,843	3,828	6,357	81.1%
10.	34207	WESTPORT INS CORP	1.2%	(1.5%)	7,521	7,881	4,530	9,387	119.1%
11.	21709	TRUCK INS EXCHANGE	1.2%	(1.1%)	7,140	6,840	2,775	4,372	63.9%
12.	19429	INSURANCE CO OF THE STATE OF PENNSYLVANIA, THE	1.1%	(0.8%)	6,807	6,449	1,890	3,477	53.9%
13.	22667	ACE AMERICAN INS CO	1.1%	(1.0%)	6,587	6,340	1,175	2,652	41.8%
14.	10120	EVEREST NATIONAL INS CO	1.1%	(0.5%)	6,545	5,257	1,478	3,768	71.7%
15.	24767	ST. PAUL FIRE AND MARINE INS CO	1.0%	(1.4%)	6,103	7,821	2,011	4,376	56.0%
16.	25658	TRAVELERS INDEMNITY CO, THE	0.9%	(0.6%)	5,688	5,239	1,461	4,555	86.9%
17.	42404	LIBERTY INS CORP	0.9%	(0.2%)	5,447	5,210	952	3,744	71.9%
18.	20281	FEDERAL INS CO	0.9%	(0.9%)	5,377	4,967	2,633	2,335	47.0%
19.	34002	TRANS CITY CASUALTY INS CO	0.7%	(0.0%)	4,300	4,300	798	2,538	59.0%
20.	26042	WAUSAU UNDERWRITERS INS CO	0.6%	(0.1%)	3,690	1,457	576	976	67.0%
21.	20443	CONTINENTAL CASUALTY CO	0.6%	(0.6%)	3,359	3,728	2,785	5,254	140.9%
22.	23043	LIBERTY MUTUAL INS CO	0.5%	(0.4%)	3,003	2,714	1,251	2,663	98.1%
23.	20508	VALLEY FORGE INS CO	0.5%	(0.4%)	2,831	2,951	1,019	2,368	80.3%
24.	21458	EMPLOYERS INS CO OF WAUSAU	0.5%	(0.6%)	2,809	2,664	1,839	(202)	(7.6%)
25.	40827	VIRGINIA SURETY CO, INC.	0.5%	(2.8%)	2,762	7,355	5,899	5,597	76.1%
		Current Year Top 25:	89.6%		546,645	540,357	311,286	563,959	104.4%
		Total for Current Year: 279 Insurers			610,229	608,443	376,410	615,775	101.2%
		Prior Year: 283 Insurers			548,974	545,515	346,412	465,317	85.3%

CO = COMPANY CORP = CORPORATION INS = INSURANCE RRG = RISK RETENTION GROUP

Insurers Reporting may include insurers that did not have any written premiums but may have reported other activity such as Direct Premiums Earned, Dividends Paid, Losses Paid and Losses Incurred.



Note: Due to rounding, numbers may not produce the totals presented.
* Arizona State Compensation Fund figures do not include self-rater program.

OTHER LIABILITY

2004 Ranking of Top Twenty-Five Insurers by Premiums Written

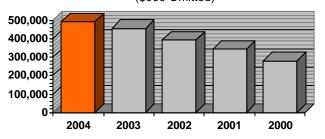
(\$000 Omitted)

	NAIC#	INSURER NAME	Market	t Share	PREMIUMS WRITTEN	PREMIUMS EARNED	LOSSES PAID	LOSSES INCURRED	LOSS RATIO
	147110#	INSOREK IV WIL	'04	('03)	(1)	(2)	(3)	(4)	(4)/(2)
1.	16535	ZURICH AMERICAN INS CO	11.6%	(7.4%)	56,835	47,273	9,535	31,950	67.6%
2.	19445	NATIONAL UNION FIRE INS CO OF PITTSBURGH, PA	11.6%	(14.8%)	56,749	58,232	38,132	63,819	109.6%
3.	24767	ST. PAUL FIRE AND MARINE INS CO	4.4%	(4.5%)	21,725	22,283	6,921	15,481	69.5%
4.	20281	FEDERAL INS CO	4.4%	(4.6%)	21,505	20,835	11,835	32,687	156.9%
5.	20443	CONTINENTAL CASUALTY CO	3.0%	(2.8%)	14,721	13,964	3,508	12,813	91.8%
6.	19429	INSURANCE CO OF THE STATE OF PENNSYLVANIA, THE	3.0%	(5.2%)	14,505	12,918	12,015	22,947	177.6%
7.	22667	ACE AMERICAN INS CO	2.9%	(2.0%)	14,004	12,549	4,826	8,415	67.1%
8.	25143	STATE FARM FIRE AND CASUALTY CO	2.8%	(2.9%)	13,855	13,686	5,104	7,084	51.8%
9.	21415	EMPLOYERS MUTUAL CASUALTY CO	2.0%	(1.9%)	10,055	9,511	2,466	13,443	141.3%
10.	18988	AUTO-OWNERS INS CO	1.8%	(1.8%)	8,643	9,028	773	1,348	14.9%
11.	10639	ATTORNEYS' LIABILITY ASSURANCE SOCIETY, INC. A RR	1.6%	(1.2%)	7,749	7,749	4,398	(17,810)	(229.8%)
12.	16691	GREAT AMERICAN INS CO	1.4%	(1.8%)	7,098	7,777	938	3,610	46.4%
13.	21652	FARMERS INS EXCHANGE	1.3%	(1.3%)	6,510	6,223	3,106	5,212	83.8%
14.	37885	XL SPECIALTY INS CO	1.3%	(0.7%)	6,499	4,385	384	5,795	132.2%
15.	22314	RSUI INDEMNITY CO	1.3%	(0.6%)	6,478	5,436	0	12,964	238.5%
16.	24791	ST. PAUL MERCURY INS CO	1.2%	(1.1%)	5,926	5,782	(363)	3,678	63.6%
17.	26247	AMERICAN GUARANTEE AND LIABILITY INS CO	1.2%	(1.4%)	5,875	5,769	1,652	7,522	130.4%
18.	18058	PHILADELPHIA INDEMNITY INS CO	1.2%	(1.0%)	5,868	5,248	1,043	2,493	47.5%
19.	29459	TWIN CITY FIRE INS CO	1.2%	(0.9%)	5,835	4,747	2,849	1,444	30.4%
20.	26344	GREAT AMERICAN ASSURANCE CO	1.1%	(1.1%)	5,520	5,507	1,461	2,152	39.1%
21.	19275	AMERICAN FAMILY MUTUAL INS CO	1.1%	(1.0%)	5,432	5,075	322	2,472	48.7%
22.	35181	EXECUTIVE RISK INDEMNITY INC.	1.0%	(1.1%)	4,796	4,974	696	315	6.3%
23.	10677	CINCINNATI INS CO	1.0%	(0.7%)	4,733	4,163	95	416	10.0%
24.	22217	GULF INS CO	0.9%	(1.4%)	4,303	6,065	10,797	13,585	224.0%
25.	11603	CONTRACTORS INS CO. OF NORTH AMERICA, INC., A RR	0.8%	(0.0%)	4,135	2,672	0	1,300	48.6%
		Current Year Top 25:	65.1%		319,356	301,850	122,493	255,133	84.5%
		Total for Current Year: 438 Insurers			490,716	466,792	227,897	341,548	73.2%
		Prior Year: 434 Insurers			454,568	432,398	278,874	352,376	81.5%

CO = COMPANY CORP = CORPORATION INS = INSURANCE RRG = RISK RETENTION GROUP

Note: Due to rounding, numbers may not produce the totals presented.

Insurers Reporting may include insurers that did not have any written premiums but may have reported other activity such as Direct Premiums Earned, Dividends Paid, Losses Paid and Losses Incurred.



PRIVATE PASSENGER AUTOMOBILE LIABILITY

2004 Ranking of Top Twenty-Five Insurers by Premiums Written

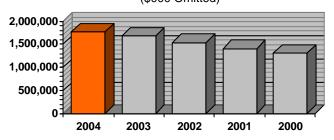
(\$000 Omitted)

	NAIC#	INSURER NAME	Market	Share	PREMIUMS WRITTEN	PREMIUMS EARNED	LOSSES PAID	LOSSES INCURRED	LOSS RATIO
	10.110#	THOUSE THE WILL	'04	('03)	(1)	(2)	(3)	(4)	(4)/(2)
1.	25178	STATE FARM MUTUAL AUTOMOBILE INS CO	14.0%	(15.1%)	247,425	249,233	152,157	129,490	52.0%
2.	21598	FARMERS INS CO OF ARIZONA	9.1%	(9.2%)	160,605	158,239	120,799	127,422	80.5%
3.	19275	AMERICAN FAMILY MUTUAL INS CO	6.9%	(6.7%)	122,203	120,433	78,674	86,327	71.7%
4.	19232	ALLSTATE INS CO	4.9%	(5.8%)	87,023	89,399	54,979	45,402	50.8%
5.	42994	PROGRESSIVE CLASSIC INS CO	4.1%	(3.7%)	72,499	70,735	27,489	33,980	48.0%
6.	17230	ALLSTATE PROPERTY AND CASUALTY INS CO	3.9%	(3.3%)	68,143	64,896	31,791	41,889	64.5%
7.	25941	UNITED SERVICES AUTOMOBILE ASSOCIATION	2.8%	(2.9%)	49,299	49,238	31,930	30,774	62.5%
8.	21687	MID-CENTURY INS CO	2.8%	(2.8%)	49,130	48,731	31,911	34,867	71.5%
9.	35882	GEICO GENERAL INS CO	2.6%	(2.3%)	46,653	44,799	24,339	27,639	61.7%
10.	19283	AMERICAN STANDARD INS CO OF WISCONSIN	2.5%	(2.8%)	43,849	44,850	30,419	28,200	62.9%
11.	25968	USAA CASUALTY INS CO	2.4%	(2.4%)	41,700	41,326	24,279	26,332	63.7%
12.	37834	PROGRESSIVE PREFERRED INS CO	2.3%	(0.8%)	40,701	36,483	11,477	19,774	54.2%
13.	25143	STATE FARM FIRE AND CASUALTY CO	2.1%	(2.6%)	37,364	38,890	25,317	22,412	57.6%
14.	37478	HARTFORD INS CO OF THE MIDWEST	1.5%	(1.7%)	26,669	27,906	18,716	17,312	62.0%
15.	30104	HARTFORD UNDERWRITERS INS CO	1.4%	(1.2%)	25,407	22,947	9,290	11,453	49.9%
16.	24260	PROGRESSIVE CASUALTY INS CO	1.4%	(2.2%)	24,240	27,212	13,536	12,531	46.1%
17.	24740	SAFECO INS CO OF AMERICA	1.3%	(1.3%)	23,491	22,891	12,350	14,266	62.3%
18.	12521	SAFEWAY INS CO	1.3%	(1.4%)	23,477	23,882	11,885	12,588	52.7%
19.	23035	LIBERTY MUTUAL FIRE INS CO	1.3%	(1.2%)	22,547	21,516	12,552	13,015	60.5%
20.	22055	GEICO INDEMNITY CO	1.2%	(1.0%)	21,983	20,210	10,553	12,274	60.7%
21.	22063	GOVERNMENT EMPLOYEES INS CO	1.2%	(1.2%)	21,706	21,275	11,517	14,193	66.7%
22.	19240	ALLSTATE INDEMNITY CO	1.2%	(1.3%)	21,531	21,584	11,484	10,835	50.2%
23.	10071	ENCOMPASS INS CO OF AMERICA	1.2%	(0.1%)	20,970	12,799	1,492	2,357	18.4%
24.	19941	AMERICAN COMMERCE INS CO	1.2%	(1.2%)	20,760	20,905	9,741	10,936	52.3%
25.	36269	TITAN INS CO	1.0%	(0.9%)	16,925	16,660	8,834	11,568	69.4%
		Current Year Top 25:	75.5%		1,336,297	1,317,038	777,513	797,840	60.6%
		Total for Current Year: 285 Insure	rs		1,769,404	1,747,034	1,028,144	1,056,621	60.5%
		Prior Year: 293 Insure	rs		1,678,752	1,647,587	958,416	1,003,262	60.9%

CO = COMPANY CORP = CORPORATION INS = INSURANCE RRG = RISK RETENTION GROUP

Note: Due to rounding, numbers may not produce the totals presented.

Insurers Reporting may include insurers that did not have any written premiums but may have reported other activity such as Direct Premiums Earned, Dividends Paid, Losses Paid and Losses Incurred.



COMMERCIAL AUTOMOBILE LIABILITY

2004 Ranking of Top Twenty-Five Insurers by Premiums Written

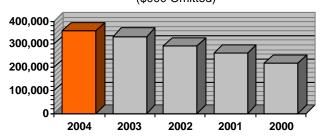
(\$000 Omitted)

	NAIC#	INSURER NAME	Market Share		PREMIUMS WRITTEN	PREMIUMS EARNED	LOSSES PAID	LOSSES INCURRED	LOSS RATIO
	10.110#	INCOREIT IN MILE	'04	('03)	(1)	(2)	(3)	(4)	(4)/(2)
1.	24260	PROGRESSIVE CASUALTY INS CO	5.7%	(5.3%)	20,600	19,872	7,806	10,959	55.1%
2.	23787	NATIONWIDE MUTUAL INS CO	5.2%	(4.2%)	18,761	16,245	4,492	9,234	56.8%
3.	21415	EMPLOYERS MUTUAL CASUALTY CO	4.8%	(4.6%)	17,337	16,819	4,796	9,175	54.5%
4.	18988	AUTO-OWNERS INS CO	3.6%	(3.7%)	12,890	12,574	7,867	6,943	55.2%
5.	32700	OWNERS INS CO	3.5%	(4.3%)	12,578	13,704	6,472	6,672	48.7%
6.	24767	ST. PAUL FIRE AND MARINE INS CO	3.2%	(3.5%)	11,332	12,146	2,497	5,350	44.0%
7.	11371	GREAT WEST CASUALTY CO	2.7%	(2.4%)	9,732	9,018	7,050	3,265	36.2%
8.	16535	ZURICH AMERICAN INS CO	2.4%	(2.9%)	8,603	8,961	2,106	2,232	24.9%
9.	25178	STATE FARM MUTUAL AUTOMOBILE INS CO	2.4%	(2.3%)	8,430	8,247	2,927	3,154	38.3%
10.	25674	TRAVELERS PROPERTY CASUALTY CO OF AMERICA	2.2%	(2.8%)	7,879	8,607	4,680	3,639	42.3%
11.	33855	LINCOLN GENERAL INS CO	2.0%	(2.5%)	7,027	7,349	1,436	4,290	58.4%
12.	21709	TRUCK INS EXCHANGE	1.9%	(1.9%)	6,924	6,792	4,450	5,906	87.0%
13.	20087	NATIONAL INDEMNITY CO	1.9%	(1.8%)	6,794	6,649	1,093	1,740	26.2%
14.	13234	WILSHIRE INS CO	1.8%	(1.8%)	6,399	6,281	2,026	5,343	85.1%
15.	10677	CINCINNATI INS CO	1.8%	(1.4%)	6,391	5,769	1,447	1,586	27.5%
16.	19380	AMERICAN HOME ASSURANCE CO	1.6%	(1.8%)	5,896	5,887	3,938	6,642	112.8%
17.	19682	HARTFORD FIRE INS CO	1.6%	(1.8%)	5,755	6,402	2,577	3,723	58.2%
18.	20443	CONTINENTAL CASUALTY CO	1.5%	(1.6%)	5,486	5,465	2,076	1,014	18.6%
19.	41785	COLORADO CASUALTY INS CO	1.4%	(1.0%)	5,050	4,053	2,478	3,242	80.0%
20.	19275	AMERICAN FAMILY MUTUAL INS CO	1.4%	(1.1%)	5,013	4,302	1,698	2,128	49.5%
21.	10464	CANAL INS CO	1.4%	(1.4%)	5,007	5,018	2,693	3,481	69.4%
22.	23035	LIBERTY MUTUAL FIRE INS CO	1.3%	(1.4%)	4,661	3,897	640	1,055	27.1%
23.	19445	NATIONAL UNION FIRE INS CO OF PITTSBURGH, PA	1.2%	(0.3%)	4,467	2,577	(1,031)	(1,479)	(57.4%)
24.	21180	SENTRY SELECT INS CO	1.2%	(1.3%)	4,465	4,275	1,538	3,520	82.3%
25.	27871	WESTERN AGRICULTURAL INS CO	1.2%	(1.3%)	4,294	3,987	1,572	2,520	63.2%
		Current Year Top 25:	59.1%		211,772	204,895	79,327	105,333	51.4%
		Total for Current Year: 306 Insurers			358,366	345,124	157,797	181,827	52.7%
		Prior Year: 319 Insurers			333,472	316,714	158,586	188,642	59.6%

CO = COMPANY CORP = CORPORATION INS = INSURANCE RRG = RISK RETENTION GROUP

Note: Due to rounding, numbers may not produce the totals presented.

Insurers Reporting may include insurers that did not have any written premiums but may have reported other activity such as Direct Premiums Earned, Dividends Paid, Losses Paid and Losses Incurred.



PRIVATE PASSENGER AUTOMOBILE PHYSICAL DAMAGE

2004 Ranking of Top Twenty-Five Insurers by Premiums Written

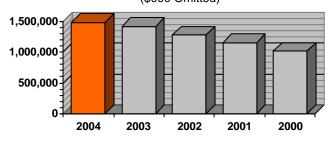
(\$000 Omitted)

	NAIC#	INSURER NAME	Market	Share	PREMIUMS WRITTEN	PREMIUMS EARNED	LOSSES PAID	LOSSES INCURRED	LOSS RATIO
	10 110 11	INCOREIX IN INC	'04	('03)	(1)	(2)	(3)	(4)	(4)/(2)
1.	25178	STATE FARM MUTUAL AUTOMOBILE INS CO	14.3%	(15.1%)	211,250	212,892	129,762	128,848	60.5%
2.	21598	FARMERS INS CO OF ARIZONA	11.5%	(12.4%)	170,466	172,722	81,228	80,217	46.4%
3.	19275	AMERICAN FAMILY MUTUAL INS CO	9.2%	(9.0%)	135,708	133,619	73,065	72,579	54.3%
4.	19232	ALLSTATE INS CO	5.4%	(6.0%)	79,818	80,788	35,041	35,565	44.0%
5.	17230	ALLSTATE PROPERTY AND CASUALTY INS CO	4.5%	(3.6%)	66,566	63,074	34,000	34,789	55.2%
6.	42994	PROGRESSIVE CLASSIC INS CO	3.4%	(3.0%)	49,922	48,468	28,554	28,772	59.4%
7.	25941	UNITED SERVICES AUTOMOBILE ASSOCIATION	2.6%	(2.7%)	39,188	38,829	23,178	22,999	59.2%
8.	35882	GEICO GENERAL INS CO	2.6%	(2.2%)	37,914	36,102	20,817	21,508	59.6%
9.	25968	USAA CASUALTY INS CO	2.4%	(2.4%)	34,980	34,425	20,522	20,514	59.6%
10.	25143	STATE FARM FIRE AND CASUALTY CO	2.2%	(2.6%)	32,785	34,008	24,365	23,351	68.7%
11.	37834	PROGRESSIVE PREFERRED INS CO	2.1%	(0.7%)	31,476	28,400	15,813	16,220	57.1%
12.	19283	AMERICAN STANDARD INS CO OF WISCONSIN	2.1%	(2.5%)	31,005	32,430	18,383	18,286	56.4%
13.	21687	MID-CENTURY INS CO	1.8%	(1.8%)	26,754	26,800	13,446	13,078	48.8%
14.	23035	LIBERTY MUTUAL FIRE INS CO	1.5%	(1.4%)	22,931	21,697	11,757	11,680	53.8%
15.	37478	HARTFORD INS CO OF THE MIDWEST	1.5%	(1.6%)	21,579	22,203	9,701	9,683	43.6%
16.	24260	PROGRESSIVE CASUALTY INS CO	1.4%	(2.1%)	21,015	23,178	11,363	11,067	47.7%
17.	19240	ALLSTATE INDEMNITY CO	1.3%	(1.4%)	19,407	19,435	8,869	8,923	45.9%
18.	22063	GOVERNMENT EMPLOYEES INS CO	1.3%	(1.1%)	18,774	18,208	10,264	10,436	57.3%
19.	19941	AMERICAN COMMERCE INS CO	1.3%	(1.3%)	18,657	18,778	8,713	8,370	44.6%
20.	24740	SAFECO INS CO OF AMERICA	1.2%	(1.3%)	17,981	18,019	10,163	10,125	56.2%
21.	30104	HARTFORD UNDERWRITERS INS CO	1.2%	(1.0%)	17,759	15,931	8,428	8,538	53.6%
22.	22055	GEICO INDEMNITY CO	1.0%	(0.9%)	15,514	14,491	6,871	7,158	49.4%
23.	12521	SAFEWAY INS CO	1.0%	(1.0%)	14,274	14,756	7,401	7,275	49.3%
24.	10071	ENCOMPASS INS CO OF AMERICA	0.9%	(0.1%)	13,767	8,347	2,948	3,146	37.7%
25.	20990	COUNTRY MUTUAL INS CO	0.9%	(0.9%)	13,269	13,119	7,590	7,621	58.1%
		Current Year Top 25:	78.5%		1,162,758	1,150,718	622,241	620,748	53.9%
		Total for Current Year: 274 Insure	rs		1,481,207	1,466,655	782,205	785,655	53.6%
		Prior Year: 286 Insure	rs		1,415,007	1,379,965	781,442	789,823	57.2%

CO = COMPANY CORP = CORPORATION INS = INSURANCE RRG = RISK RETENTION GROUP

Note: Due to rounding, numbers may not produce the totals presented.

Insurers Reporting may include insurers that did not have any written premiums but may have reported other activity such as Direct Premiums Earned, Dividends Paid, Losses Paid and Losses Incurred.



COMMERCIAL AUTOMOBILE PHYSICAL DAMAGE

2004 Ranking of Top Twenty-Five Insurers by Premiums Written

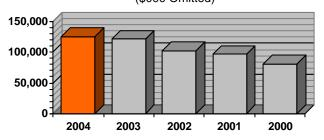
(\$000 Omitted)

	NAIC#	INSURER NAME	Market	Share	PREMIUMS WRITTEN	PREMIUMS EARNED	LOSSES PAID	LOSSES INCURRED	LOSS RATIO
			'04	('03)	(1)	(2)	(3)	(4)	(4)/(2)
1.	25178	STATE FARM MUTUAL AUTOMOBILE INS CO	7.2%	(7.1%)	9,017	8,844	4,848	4,761	53.8%
2.	24260	PROGRESSIVE CASUALTY INS CO	5.9%	(4.9%)	7,343	6,888	3,255	3,402	49.4%
3.	41181	UNIVERSAL UNDERWRITERS INS CO	5.0%	(8.5%)	6,182	6,571	1,774	1,621	24.7%
4.	32700	OWNERS INS CO	4.8%	(5.3%)	6,044	6,324	2,382	2,411	38.1%
5.	18988	AUTO-OWNERS INS CO	4.6%	(4.4%)	5,784	5,520	1,935	2,126	38.5%
6.	21415	EMPLOYERS MUTUAL CASUALTY CO	3.9%	(3.6%)	4,914	4,753	2,606	2,751	57.9%
7.	23787	NATIONWIDE MUTUAL INS CO	3.9%	(3.0%)	4,910	4,218	1,672	1,807	42.8%
8.	24813	BALBOA INS CO	3.5%	(4.0%)	4,323	4,027	2,546	2,489	61.8%
9.	33855	LINCOLN GENERAL INS CO	2.7%	(0.9%)	3,317	3,272	1,619	2,245	68.6%
10.	10847	CUMIS INS SOCIETY, INC.	2.7%	(1.7%)	3,303	2,678	1,627	1,791	66.9%
11.	24767	ST. PAUL FIRE AND MARINE INS CO	2.4%	(2.4%)	2,995	3,136	1,435	1,715	54.7%
12.	11371	GREAT WEST CASUALTY CO	2.3%	(2.0%)	2,916	2,751	1,515	1,526	55.5%
13.	32620	NATIONAL INTERSTATE INS CO	2.2%	(0.4%)	2,776	2,730	2,360	2,307	84.5%
14.	19275	AMERICAN FAMILY MUTUAL INS CO	2.0%	(1.5%)	2,471	2,188	1,018	1,027	46.9%
15.	25674	TRAVELERS PROPERTY CASUALTY CO OF AMERICA	1.7%	(1.9%)	2,104	2,297	869	1,022	44.5%
16.	21326	EMPIRE FIRE AND MARINE INS CO	1.6%	(1.7%)	2,029	1,982	656	775	39.1%
17.	21709	TRUCK INS EXCHANGE	1.6%	(1.7%)	1,947	1,928	708	804	41.7%
18.	10677	CINCINNATI INS CO	1.5%	(1.2%)	1,833	1,683	610	707	42.0%
19.	13234	WILSHIRE INS CO	1.4%	(1.4%)	1,786	1,771	1,047	1,143	64.5%
20.	19240	ALLSTATE INDEMNITY CO	1.4%	(1.3%)	1,748	1,660	706	672	40.5%
21.	20087	NATIONAL INDEMNITY CO	1.3%	(1.2%)	1,571	1,593	326	482	30.2%
22.	41785	COLORADO CASUALTY INS CO	1.2%	(1.0%)	1,556	1,317	666	946	71.9%
23.	19682	HARTFORD FIRE INS CO	1.1%	(1.0%)	1,432	1,373	509	552	40.2%
24.	27871	WESTERN AGRICULTURAL INS CO	1.1%	(1.1%)	1,415	1,287	638	635	49.3%
25.	19852	FINANCIAL INDEMNITY CO	1.1%	(1.2%)	1,340	1,423	871	906	63.7%
		Current Year Top 25:	68.2%		85,056	82,213	38,196	40,623	49.4%
		Total for Current Year: 287 Insurers			124,631	122,581	59,499	64,066	52.3%
		Prior Year: 292 Insurers			120,551	112,748	56,526	50,927	45.2%

CO = COMPANY CORP = CORPORATION INS = INSURANCE RRG = RISK RETENTION GROUP

Note: Due to rounding, numbers may not produce the totals presented.

Insurers Reporting may include insurers that did not have any written premiums but may have reported other activity such as Direct Premiums Earned, Dividends Paid, Losses Paid and Losses Incurred.



SURETY

2004 Ranking of Top Twenty-Five Insurers by Premiums Written

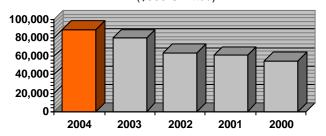
(\$000 Omitted)

		· ·	Madada	,		PREMIUMS	LOSSES	LOSSES	LOSS
	NAIC#	INSURER NAME	'04	('03)	WRITTEN (1)	EARNED (2)	PAID (3)	INCURRED (4)	(4)/(2)
1.	31194	TRAVELERS CASUALTY AND SURETY CO OF AMERICA		(12.9%)		11,224	3,387	4,433	39.5%
2.	12750	EVERGREEN NATIONAL INDEMNITY CO	8.2%	(6.6%)	7,336	6,138	0	851	13.9%
3.	39306	FIDELITY AND DEPOSIT CO OF MARYLAND	6.9%	(6.7%)	6,150	5,363	938	1,098	20.5%
4.	13188	WESTERN SURETY CO	6.1%	(4.5%)	5,435	4,619	847	1,510	32.7%
5.	24740	SAFECO INS CO OF AMERICA	5.4%	(5.4%)	4,789	5,128	9	(107)	(2.1%)
6.	20281	FEDERAL INS CO	5.2%	(4.7%)	4,636	3,879	43	140	3.6%
7.	24767	ST. PAUL FIRE AND MARINE INS CO	5.0%	(6.3%)	4,419	5,110	5,532	3,984	78.0%
8.	14494	MERCHANTS BONDING CO (MUTUAL)	3.8%	(4.2%)	3,425	3,316	29	54	1.6%
9.	13056	RLI INS CO	3.2%	(2.6%)	2,841	1,946	1,404	455	23.4%
10.	37206	CONTRACTORS BONDING AND INS CO	3.2%	(3.4%)	2,822	2,918	330	262	9.0%
11.	19682	HARTFORD FIRE INS CO	3.1%	(3.5%)	2,729	3,019	510	2,610	86.5%
12.	23043	LIBERTY MUTUAL INS CO	2.3%	(2.2%)	2,076	2,011	6,617	(3,978)	(197.8%)
13.	10472	CAPITOL INDEMNITY CORP	2.1%	(3.0%)	1,896	1,880	(103)	(562)	(29.9%)
14.	22535	SEABOARD SURETY CO	1.7%	(0.6%)	1,500	1,653	8,500	41,847	2532.0%
15.	11150	ARCH INS CO	1.6%	(0.5%)	1,407	825	280	586	71.0%
16.	27847	INSURANCE CO OF THE WEST	1.5%	(1.9%)	1,331	1,277	0	(197)	(15.5%)
17.	18619	PLATTE RIVER INS CO	1.3%	(1.1%)	1,191	1,038	120	123	11.9%
18.	21121	WESTCHESTER FIRE INS CO	1.2%	(0.8%)	1,095	769	(39)	(89)	(11.5%)
19.	29424	HARTFORD CASUALTY INS CO	1.2%	(1.4%)	1,061	1,150	0	56	4.9%
20.	16691	GREAT AMERICAN INS CO	1.1%	(1.6%)	1,011	1,209	(771)	(51)	(4.2%)
21.	22292	HANOVER INS CO, THE	1.1%	(1.4%)	1,000	1,019	920	2,094	205.5%
22.	10216	AMERICAN CONTRACTORS INDEMNITY CO	1.0%	(1.2%)	921	916	363	373	40.7%
23.	24791	ST. PAUL MERCURY INS CO	1.0%	(0.3%)	905	649	173	565	87.0%
24.	12718	DEVELOPERS SURETY AND INDEMNITY CO	0.9%	(1.4%)	831	974	21	174	17.9%
25.	25887	UNITED STATES FIDELITY AND GUARANTY CO	0.9%	(2.1%)	774	938	63	867	92.4%
		Current Year Top 25:	82.7%		73,615	68,968	29,173	57,097	82.8%
		Total for Current Year: 185 Insurers			89,011	84,855	79,075	64,688	76.2%
		Prior Year: 178 Insurers			79,558	72,137	30,330	42,652	59.1%

CO = COMPANY CORP = CORPORATION INS = INSURANCE RRG = RISK RETENTION GROUP

Note: Due to rounding, numbers may not produce the totals presented.

Insurers Reporting may include insurers that did not have any written premiums but may have reported other activity such as Direct Premiums Earned, Dividends Paid, Losses Paid and Losses Incurred.



TOTAL PROPERTY AND CASUALTY

Excludes Accident and Health Insurance business and includes Finance and Service Charges

2004 Ranking of Top Twenty-Five Insurers by Premiums Written

(\$000 Omitted)

	NAIC#	INSURER NAME	Marke	•		PREMIUMS EARNED	LOSSES PAID	LOSSES INCURRED	LOSS RATIO
	14711011	INSOREK WINE	'04	('03)	WRITTEN (1)	(2)	(3)	(4)	(4)/(2)
1.	21598	FARMERS INS CO OF ARIZONA	6.7%	(7.1%)	491,791	489,015	253,914	254,427	52.0%
2.	25178	STATE FARM MUTUAL AUTOMOBILE INS CO	6.5%	(7.1%)	479,605	479,263	289,694	266,254	55.6%
3.	19275	AMERICAN FAMILY MUTUAL INS CO	5.7%	(5.5%)	416,280	396,600	200,158	211,373	53.3%
4.	36714	ARIZONA STATE COMPENSATION FUND	4.9%	(4.7%)	363,965	363,965	248,700	415,915	114.3%
5.	25143	STATE FARM FIRE AND CASUALTY CO	4.5%	(4.7%)	329,795	324,086	131,478	122,691	37.9%
6.	19232	ALLSTATE INS CO	3.3%	(3.8%)	242,829	243,934	116,443	105,664	43.3%
7.	32832	MUTUAL INS CO OF ARIZONA	2.0%	(1.8%)	150,289	152,307	48,183	100,479	66.0%
8.	17230	ALLSTATE PROPERTY AND CASUALTY INS CO	1.9%	(1.6%)	136,351	127,969	65,792	76,678	59.9%
9.	42994	PROGRESSIVE CLASSIC INS CO	1.7%	(1.5%)	123,870	119,204	56,043	62,753	52.6%
10.	25941	UNITED SERVICES AUTOMOBILE ASSOCIATION	1.7%	(1.7%)	123,014	120,008	66,428	64,842	54.0%
11.	19240	ALLSTATE INDEMNITY CO	1.6%	(1.4%)	115,949	101,438	40,352	41,157	40.6%
12.	25968	USAA CASUALTY INS CO	1.4%	(1.4%)	101,384	97,488	53,365	55,385	56.8%
13.	16535	ZURICH AMERICAN INS CO	1.4%	(1.0%)	101,338	86,377	18,330	45,554	52.7%
14.	23035	LIBERTY MUTUAL FIRE INS CO	1.3%	(1.0%)	93,372	82,175	43,426	48,996	59.6%
15.	35882	GEICO GENERAL INS CO	1.2%	(1.0%)	85,855	80,906	45,156	49,148	60.7%
16.	19445	NATIONAL UNION FIRE INS CO OF PITTSBURGH, PA	1.1%	(1.3%)	83,489	85,948	50,589	69,714	81.1%
17.	21687	MID-CENTURY INS CO	1.1%	(1.1%)	80,918	80,565	52,192	48,925	60.7%
18.	24260	PROGRESSIVE CASUALTY INS CO	1.1%	(1.4%)	77,535	80,322	36,800	38,633	48.1%
19.	19283	AMERICAN STANDARD INS CO OF WISCONSIN	1.0%	(1.2%)	74,861	77,288	48,805	46,490	60.2%
20.	37834	PROGRESSIVE PREFERRED INS CO	1.0%	(0.3%)	73,256	64,884	27,290	35,994	55.5%
21.	37478	HARTFORD INS CO OF THE MIDWEST	0.9%	(1.1%)	68,444	69,610	37,794	37,555	54.0%
22.	20281	FEDERAL INS CO	0.9%	(0.9%)	66,436	62,493	26,446	42,472	68.0%
23.	24767	ST. PAUL FIRE AND MARINE INS CO	0.9%	(1.0%)	66,068	71,989	33,214	38,980	54.1%
24.	32700	OWNERS INS CO	0.9%	(1.0%)	64,828	67,137	27,698	40,764	60.7%
25.	25674	TRAVELERS PROPERTY CASUALTY CO OF AMERIC	A 0.9%	(0.9%)	62,968	64,339	24,241	33,482	52.0%
		Current Year Top 25:	55.3%		4,074,492	3,989,309	2,042,530	2,354,325	59.0%
		Total for Current Year: 730 Insure	rs		7,365,107	7,156,973	3,604,480	4,039,073	56.4%
		Prior Year: 704 Insure	rs		6,828,428	6,533,160	3,578,116	3,963,897	60.7%

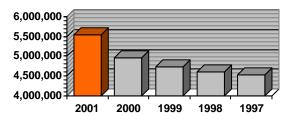
CO = COMPANY CORP = CORPORATION INS = INSURANCE RRG = RISK RETENTION GROUP Company Names:

Note: Due to rounding, numbers may not produce the totals presented.

Insurers Reporting may include insurers that did not have any written premiums but may have reported other activity such as Direct Premiums Earned, Dividends Paid, Losses Paid and Losses Incurred.

Total Arizona Property and Casualty Premiums for All Insurers Reporting

(\$000 Omitted)



ACCIDENT AND HEALTH*

* Accident and Health Insurance includes, but is not limited to, Health, Limited Benefit, Credit, Long-Term Care, and Disability Income insurance.

2004 Ranking of Top Twenty-Five Insurers by Premiums Written

(\$000 Omitted)

	NAIC#	INSURER NAME		t Share	WRITTEN	PREMIUMS EARNED	LOSSES PAID	LOSSES INCURRED	LOSS RATIO
	70.440	UNITED HEALTHCARE INS CO	'04	('03) (18.3%)	(1)	(2)	(3)	(4)	(4)/(2) 79.2%
					589,843	590,764	445,701	467,633	
		HEALTH NET LIFE INS CO		(5.2%)	164,388	156,328	123,202	135,350	86.6%
		CONNECTICUT GENERAL LIFE INS CO		(8.6%)	156,075	149,456	115,684	112,144	75.0%
4.	73288	HUMANA INS CO	6.1%	(6.6%)	150,879	150,870	119,121	120,494	79.9%
5.	84506	PACIFICARE LIFE ASSURANCE CO	4.1%	(3.4%)	102,297	101,332	77,682	83,353	82.3%
6.	65978	METROPOLITAN LIFE INS CO	3.4%	(3.4%)	84,669	84,723	58,671	60,959	72.0%
7.	60054	AETNA LIFE INS CO	2.4%	(1.8%)	60,434	59,642	43,760	47,608	79.8%
8.	62235	UNUM LIFE INS CO OF AMERICA	1.7%	(2.0%)	41,153	41,276	48,842	61,607	149.3%
9.	70815	HARTFORD LIFE AND ACCIDENT INS CO	1.6%	(1.1%)	40,885	40,858	27,201	32,045	78.4%
10.	69477	FORTIS INS CO	1.6%	(1.6%)	39,724	38,365	21,850	24,124	62.9%
11.	60380	AMERICAN FAMILY LIFE ASSURANCE CO OF COLUMBUS	1.6%	(1.6%)	39,648	39,615	15,360	16,429	41.5%
12.	60305	AMERICAN COMMUNITY MUTUAL INS CO	1.4%	(1.7%)	34,406	34,529	28,169	27,421	79.4%
13.	61271	PRINCIPAL LIFE INS CO	1.3%	(1.6%)	32,375	32,168	22,630	22,575	70.2%
14.	71412	MUTUAL OF OMAHA INS CO	1.3%	(1.6%)	32,239	32,257	17,607	19,889	61.7%
15.	97179	AMERICAN MEDICAL SECURITY LIFE INS CO	1.2%	(1.8%)	30,347	30,337	4,188	4,058	13.4%
16.	62863	TRUSTMARK LIFE INS CO	1.2%	(0.0%)	28,590	26,751	22,709	30,084	112.5%
17.	70025	GENERAL ELECTRIC CAPITAL ASSURANCE CO	1.1%	(1.3%)	27,974	30,500	8,607	11,045	36.2%
18.	97055	MEGA LIFE AND HEALTH INS CO, THE	1.1%	(1.1%)	27,735	27,759	15,123	16,981	61.2%
19.	62286	GOLDEN RULE INS CO	1.1%	(1.2%)	26,700	26,637	18,316	17,760	66.7%
20.	69019	STANDARD INS CO	1.1%	(1.2%)	26,687	27,128	17,333	16,537	61.0%
21.	65080	JOHN ALDEN LIFE INS CO	1.0%	(1.2%)	25,204	24,941	18,418	18,888	75.7%
22.	97268	PACIFIC LIFE & ANNUITY CO	1.0%	(1.2%)	23,632	23,497	20,561	19,362	82.4%
23.	70408	FORTIS BENEFITS INS CO	0.9%	(1.1%)	23,154	14,394	17,235	18,180	126.3%
24.	60836	AMERICAN REPUBLIC INS CO	0.9%	(0.9%)	22,274	22,227	14,060	14,732	66.3%
25.	25178	STATE FARM MUTUAL AUTOMOBILE INS CO	0.8%	(0.9%)	19,465	17,845	13,682	13,682	76.7%
		Current Year Top 25:	74.5%		1,850,777	1,824,200	1,335,711	1,412,938	77.5%
		Total for Current Year: 446 Insurers			2,485,886	2,459,022	1,791,138	1,875,220	76.3%
		Prior Year: 448 Insurers			2,142,542	2,141,302	1,581,407	1,643,974	76.8%

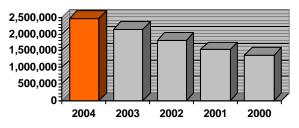
Company Names: CO = COMPANY CORP = CORPORATION INS = INSURANCE

Note: Due to rounding, numbers may not produce the totals presented.

Insurers Reporting may include insurers that did not have any written premiums but may have reported other activity such as Direct Premiums Earned, Dividends Paid, Losses Paid and Losses Incurred.

Total Arizona Premiums for This Line for All Insurers Reporting

(\$000 Omitted)



ALL OTHER HEALTH CARE

2004 Ranking of Top Twenty-Five† Insurers by Premiums Written

NAIC#	INSURER NAME	Market		PREMIUMS WRITTEN	ARIZONA MEMBERS	Insurer Type
		'04	('03)	(\$000's Omitted)	Units	
1. 95617	PACIFICARE OF ARIZONA, INC.	25.7%	(24.4%)	1,023,053	234,351	HCSO
2. 53589	BLUE CROSS AND BLUE SHIELD OF ARIZONA, INC.	25.3%	(21.7%)	1,010,194	901,958	SERVICE CORP
3. 95125	CIGNA HEALTHCARE OF ARIZONA, INC.	18.6%	(20.9%)	740,110	123,342	HCSO
4. 95206	HEALTH NET OF ARIZONA, INC.	10.4%	(10.1%)	413,554	92,229	HCSO
5. 95003	AETNA HEALTH INC.	7.7%	(7.9%)	306,516	167,184	HCSO
6. 95885	HUMANA HEALTH PLAN, INC.	4.5%	(4.4%)	180,694	40,656	HCSO
7. 95982	SUN HEALTH MEDISUN, INC.	3.0%	(2.6%)	117,716	16,233	HCSO
8. 53597	DELTA DENTAL PLAN OF ARIZONA, INC.	1.7%	(1.5%)	67,104	149,159	SERVICE CORP
9. 96016	UNITED HEALTHCARE OF ARIZONA, INC.	1.6%	(4.9%)	64,740	25,556	HCSO
10. 95797	GREAT-WEST HEALTHCARE OF ARIZONA, INC.	0.4%	(0.4%)	15,873	5,237	HCSO
11. 53090	EMPLOYERS DENTAL SERVICES, INC.	0.4%	(0.4%)	15,488	162,942	PREPAID DENTAL
12. 47013	CIGNA DENTAL HEALTH PLAN OF ARIZONA, INC.	0.4%	(0.4%)	15,353	83,784	PREPAID DENTAL
13. 47708	UNITED DENTAL CARE OF ARIZONA, INC.	0.3%	(0.3%)	10,568	101,747	PREPAID DENTAL
14. 47012	SIGHTCARE, INC.	0.0%	(0.0%)	1,566	35,338	SERVICE CORP
15. 52120	TOTAL DENTAL ADMINISTRATORS HEALTH PLAN, INC.	0.0%	(0.0%)	1,539	14,258	PREPAID DENTAL
16. 95224	PREMIER CHOICE DENTAL, INC.	0.0%	(0.0%)	489	11,536	PREPAID DENTAL
17. 95366	PRIVATE MEDICAL-CARE OF ARIZONA, INC.	0.0%	(0.0%)	335	2,113	PREPAID DENTAL
18. 52122	UNITED CONCORDIA DENTAL PLANS OF ARIZONA, INC.	0.0%	(0.0%)	171	1,096	PREPAID DENTAL
19. 96342	HEALTH PLAN OF NEVADA, INC.	0.0%	(0.0%)	0	0	HCSO
	Current Year Top 25:	100.0%		3,985,062	2,168,719	
	Total for Current Year: 19 Insurers			3,985,062	2,168,719	
	Prior Year: 19 Insurers			3,998,746	2,531,757	

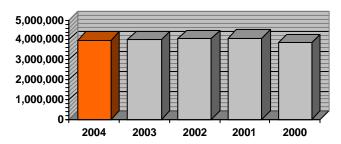
CO = COMPANY CORP = CORPORATION INS = INSURANCE Company Names:

Note: Due to rounding, numbers may not produce the totals presented.

Insurers Reporting may include insurers that did not have any written premiums but may have reported other activity such as Arizona Members.
† There were only 19 of these Insurers reporting business in Arizona during Calendar Year 2004.

Total Arizona Premiums for This Line for All Insurers Reporting

(\$000 Omitted)



Excludes Annuity Considerations, Deposit-Type Funds and Other Considerations

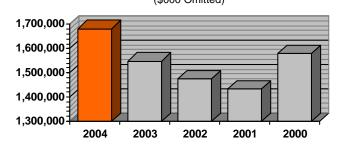
2004 Ranking of Top Twenty-Five Insurers by Premiums Written

	2004 Ranking of Top Twenty-Five insurers by Frenhams Witten							
	NAIC#	INSURER NAME	Market '04	Share ('03)	PREMIUMS WRITTEN (\$000 Omitted)	DIVIDENDS PAID (\$000 Omitted)	POLICIES ISSUED	NUMBER OF POLICIES
1.	67091	NORTHWESTERN MUTUAL LIFE INS CO, THE	4.4%	(4.5%)	74,399	56,837	2,649	62,058
2.	65978	METROPOLITAN LIFE INS CO	4.3%	(4.8%)	72,497	16,105	1,339	88,936
3.	67466	PACIFIC LIFE INS CO	3.9%	(2.8%)	65,597	329	477	5,829
4.	66915	NEW YORK LIFE INS CO	3.2%	(3.3%)	53,571	24,470	3,435	63,179
5.	68241	PRUDENTIAL INS CO OF AMERICA, THE	2.7%	(3.6%)	45,090	28,977	172	114,044
6.	68713	SECURITY LIFE OF DENVER INS CO	2.6%	(0.7%)	44,486	11	209	4,238
7.	69108	STATE FARM LIFE INS CO	2.6%	(2.6%)	43,711	9,769	10,731	103,242
8.	60488	AMERICAN GENERAL LIFE INS CO	2.2%	(2.0%)	36,251	860	4,500	36,350
9.	71153	HARTFORD LIFE AND ANNUITY INS CO	2.1%	(1.3%)	36,113	0	1,382	5,679
10.	65838	MANUFACTURERS LIFE INS CO (U.S.A.), THE	2.0%	(1.8%)	33,881	3,282	271	4,219
11.	67121	TRANSAMERICA OCCIDENTAL LIFE INS CO	1.9%	(1.9%)	32,492	319	1,203	18,962
12.	67105	RELIASTAR LIFE INS CO	1.7%	(1.7%)	29,014	358	329	14,484
13.	63177	FARMERS NEW WORLD LIFE INS CO	1.6%	(1.6%)	26,792	41	10,679	59,878
14.	65919	PRIMERICA LIFE INS CO	1.5%	(1.6%)	25,753	0	3,942	33,920
15.	91596	NEW YORK LIFE INS AND ANNUITY CORP	1.5%	(1.6%)	25,309	0	855	8,929
16.	65935	MASSACHUSETTS MUTUAL LIFE INS CO	1.5%	(1.8%)	24,547	14,338	540	24,585
17.	69868	UNITED OF OMAHA LIFE INS CO	1.4%	(1.4%)	23,977	0	4,155	30,099
18.	64246	GUARDIAN LIFE INS CO OF AMERICA	1.4%	(1.5%)	22,827	4,925	537	7,276
19.	69019	STANDARD INS CO	1.3%	(1.4%)	22,688	679	45	1,771
20.	65676	LINCOLN NATIONAL LIFE INS CO, THE	1.3%	(1.3%)	22,472	275	1,258	6,377
21.	62235	UNUM LIFE INS CO OF AMERICA	1.3%	(1.4%)	21,188	157	121	884
22.	80802	SUN LIFE ASSURANCE CO OF CANADA	1.2%	(1.1%)	20,233	2,083	190	3,242
23.	90204	JOHN HANCOCK VARIABLE LIFE INS CO	1.2%	(1.0%)	20,012	220	522	4,970
24.	63665	GENERAL AMERICAN LIFE INS CO	1.1%	(1.4%)	19,196	3,697	642	7,083
25.	66168	MINNESOTA LIFE INS CO	1.1%	(1.1%)	18,957	1,788	10,314	30,606
		Current Year Top 25:	51.2%		861,055	169,522	60,497	740,840
		Total for Current Year: 478 Insurers			1,681,625	216,686	272,858	2,203,769
		Prior Year: 493 Insurers			1,548,728	220,350	243,116	4,932,886

Company Names: CO = COMPANY CORP = CORPORATION INS = INSURANCE

Note: Due to rounding, numbers may not produce the totals presented. Insurers Reporting may include insurers that did not have any written premiums but may have reported other activity such as Dividends Paid, Policies Issued and Number of Policies.

Total Arizona Premiums for This Line for All Insurers Reporting (\$000 Omitted)



Insurers That Ceased Arizona Business Activity

REVOCATIONS

INSURERS THAT HAD THEIR ARIZONA CERTIFICATE OF AUTHORITY REVOKED BY ORDER OF THE DIRECTOR DURING 2004

Insurer Name	Domicile	NAIC #	Business Type	Date of Order
1. PROTECTIVE NATIONAL INS CO OF OMAHA	NE	20265	PC	07/08/04
2. PROVIDENT INDEMNITY LIFE INS CO	PA	68187	LD	08/02/04

MERGERS

INSURERS THAT MERGED INTO AN INSURER AUTHORIZED IN ARIZONA DURING 2004

Name of Insurer that merged Merger Survivor Name	Domicile	NAIC #	Business Type	Effective Date
AMERICAN AND FOREIGN INS CO ROYAL INDEMNITY CO	DE DE	24589 24678	PC	12/31/04
AMERICAN PROTECTION INS CO AMERICAN MOTORISTS INS CO	IL IL	18910 22918	PC	12/31/04
3. BANKERS NATIONAL LIFE INS CO WASHINGTON NATIONAL INS CO	TX IL	71900 70319	LD	10/01/04
4. CLARICA LIFE INS CO-U.S. MIDLAND NATIONAL LIFE INS CO	ND IA	70491 66044	LD	04/01/04
5. CONNECTICUT INDEMNITY CO, THE SECURITY INS CO OF HARTFORD	CT CT	24872 24902	PC	12/31/04
6. EQUITABLE LIFE INS CO OF IOWA ING USA ANNUITY AND LIFE INS CO	IA IA	62979 80942	LD	01/01/04
7. FIRE AND CASUALTY INS CO OF CONNECTICUT, THE SECURITY INS CO OF HARTFORD	CT CT	24880 24902	PC	12/31/04
8. FIRST CITY LIFE INS CO SCOTT LIFE INS CO	AZ AZ	81990 76961	LR	12/30/04
9. FIRST VARIABLE LIFE INS CO PROTECTIVE LIFE INS CO	AR TN	77984 68136	LD	01/01/04
10. GLOBE INDEMNITY CO ROYAL INDEMNITY CO	DE DE	24600 24678	PC	12/31/04
11. GUARANTY NATIONAL INS CO OF CONNECTICUT GUARANTY NATIONAL INS CO	CT CO	26948 11401	PC	12/31/04
12. MEDICAL LIFE INS CO FORT DEARBORN LIFE INS CO	OH IL	86991 71129	LD	12/31/04
13. METROPOLITAN INS AND ANNUITY CO METROPOLITAN TOWER LIFE INS CO	DE DE	86428 97136	LD	10/08/04
14. MISSION LIFE INS CO OF AMERICA REASSURE AMERICA LIFE INS CO	TX IL	93726 65765	LI	12/31/04
15. NEW ENGLAND PENSION AND ANNUITY CO METROPOLITAN TOWER LIFE INS CO	DE DE	91618 97136	LD	10/08/04
16. OMAHA LIFE INS CO FORT DEARBORN LIFE INS CO	NE IL	68837 71129	LD	05/31/04
17. PENSION LIFE INS CO OF AMERICA MONUMENTAL LIFE INS CO	NJ MD	67687 66281	LI	10/01/04
18. ROYAL INS CO OF AMERICA ROYAL INDEMNITY CO	IL DE	26980 24678	PC	12/31/04
19. RUSHMORE LIFE INS CO NORTH AMERICAN NATIONAL LIFE INS CO	AZ AZ	76384 73750	LR	12/30/04
20. SAFEGUARD INS CO SECURITY INS CO OF HARTFORD	CT CT	24694 24902	PC	12/31/04

Company Names:

CO = COMPANY CORP = CORPORATION INS = INSURANČE RRG = RISK RETENTION GROUP

CI = CASUALTY CP = CAPTIVE INSURER FB = FRATERNAL BENEFIT SOCIETY HC = HEALTH CARE SERVICE ORGANIZATION LD = LIFE AND DISABILITY

LI = LIFE LR = LIFE AND DISABILITY REINSURER MR = MECHANICAL REIMBURSEMENT REINSURERS PC = PROPERTY AND CASUALTY

PI = PROPERTY INSURER SC = SERVICE CORPORATION RG = RISK RETENTION GROUP UR = UNAFFILIATED CREDIT LIFE AND DISABILITY REINSURER Business Types:

^{*} DBA (Doing Business As)
† Transaction completed during Fiscal Year 2005, but effective prior to January 1, 2004.

MERGERS DURING 2004 - (continued)

Name of Insurer that merged Merger Survivor Name	Domicile	NAIC #	Business Type	Effective Date
21. SOUTHLAND LIFE INS CO SECURITY LIFE OF DENVER INS CO	TX CO	68950 68713	LD	10/01/04
22. SOUTHTRUST LIFE INS CO WACHOVIA LIFE INS CO	AZ AZ	83585 72559	LR	12/30/04
23. SPECIALTY NATIONAL INS CO AMERICAN MOTORISTS INS CO	IL IL	20524 22918	PC	12/31/04
24. SUN STATES LIFE INS CO CHASE LIFE & ANNUITY CO	DE DE	77437 67164	LD	01/01/04
25. TRANSAMERICA ASSURANCE CO TRANSAMERICA LIFE INS CO	MO IA	80829 86231	LD	10/01/04
26. UFS LIFE REINSURANCE CO SCOTT LIFE INS CO	AZ AZ	71757 76961	LR	12/30/04
27. UNISUN INS CO GUARANTY NATIONAL INS CO	SC CO	19534 11401	PC	12/31/04
28. UNITED LIFE & ANNUITY INS CO ING USA ANNUITY AND LIFE INS CO	IA IA	69876 80942	LD	01/01/04
29. USG ANNUITY & LIFE CO ING USA ANNUITY AND LIFE INS CO	OK IA	61247 80942	LD	01/01/04
30. VOYAGER LIFE INS CO AMERICAN BANKERS LIFE ASSURANCE CO OF FLORIDA	GA FL	66699 60275	LD	04/01/04

WITHDRAWALS

INSURERS THAT VOLUNTARILY WITHDREW FROM ARIZONA AND INSURERS THAT MERGED INTO AN INSURER NOT AUTHORIZED IN ARIZONA DURING 2004

Insurer Name	Domicile	NAIC #	Business Type	Effective Date
1. BAY LIFE INS CO, INC.	AZ	80101	LR	08/27/04
2. BENSON MOTORS INS CO	AZ		UR	02/06/04
3. EASTWOOD LIFE INS CO	AZ		UR	02/04/04
4. ELITE LIFE INS CO	AZ		UR	10/14/04
5. FIRST NATIONAL REINSURANCE CO OF THE USA	AZ	10822	LR	03/30/04
6. HBC INS GROUP, INC.	AZ	60180	LR	03/11/04
7. HERITAGE REINSURANCE, INC.	AZ		UR	06/01/04
8. KEYES LIFE INS CO	AZ		UR	12/01/04
9. LA PORTE LIFE INS CO	AZ		UR	12/29/04
10. LAKESIDE CAPTIVE INS CO	AZ		СР	04/23/04
11. MANCHESTER LIFE INS CO	AZ		UR	03/30/04
12. MIMLIC LIFE INS CO	AZ	64912	LR	10/22/04
13. MUTUAL SERVICE CASUALTY INS CO	MN	23647	PC	10/29/04
14. NATIONAL PARTNERS GROUP LIFE INS CO	AZ	60145	LR	07/13/04
15. NEWARK INS CO	NJ	24643	PC	09/17/04
16. NIVES LIFE INS CO	AZ		UR	06/28/04
17. NORTHEAST CASUALTY RRG, INC.	VT	10112	RG	05/20/04
18. OLD RETIREMENT LIFE INS CO	AZ		UR	03/24/04
19. RELIANT STRUCTURAL WARRANTY INS RISK RETENTION GP	HI	11058	RG	01/01/04
20. ROCHE CAPTIVE INS CO OF AMERICA	AZ		СР	04/23/04
21. RURBAN LIFE INS CO	AZ		UR	10/21/04
22. SENATE NATIONAL LIFE INS CO	AZ	78522	LD	03/24/04

Company Names:

CO = COMPANY CORP = CORPORATION INS = INSURANCE RRG = RISK RETENTION GROUP

CI = CASUALTY CP = CAPTIVE INSURER FB = FRATERNAL BENEFIT SOCIETY HC = HEALTH CARE SERVICE ORGANIZATION LD = LIFE AND DISABILITY

LI = LIFE LR = LIFE AND DISABILITY REINSURER MR = MECHANICAL REIMBURSEMENT REINSURERS PC = PROPERTY AND CASUALTY

PI = PROPERTY INSURER SC = SERVICE CORPORATION RG = RISK RETENTION GROUP UR = UNAFFILIATED CREDIT LIFE AND DISABILITY REINSURER Business Types:

^{*} DBA (Doing Business As)
† Transaction completed during Fiscal Year 2005, but effective prior to January 1, 2004.

WITHDRAWALS DURING 2004 - (continued)

Insurer Name	Domicile	NAIC #	Business Type	Effective Date
23. SOUTHWEST PROTECTIVE LIFE INS CO	AZ	97519	LR	03/30/04
24. TRI-CITY LIFE INS CO	AZ		UR	03/30/04
25. TRIUMPHE LIFE INS CO	NC	69213	LD	12/15/03
26. U.K. LIFE INS CO	AZ	94870	LR	12/28/04
27. UNIFIED INVESTORS LIFE INS CO	AZ	77836	LR	12/28/04
28. WESTHRIFT LIFE INS CO	AZ	92142	LD	10/22/04
29. WESTWOOD LIFE INS CO	AZ	91928	LR	05/24/04

RECEIVERSHIPS

INSURERS ORDERED TO LIQUIDATE DURING 2004

Insurer Name	Domicile	NAIC #	Business Type	Date of Order
1. AMERICAN BONDING CO	AZ	10138	PC	10/08/04
2. BONNEVILLE INS CO	OR	36005	PC	09/10/98 †
3. IGF INS CO	IN	26891	PI	07/16/04
4. LIFE AND HEALTH INS CO OF AMERICA	PA	77887	LD	07/02/04
5. LONDON PACIFIC LIFE & ANNUITY CO	NC	68934	LD	09/30/04
6. PROTECTIVE NATIONAL INS CO OF OMAHA	NE	20265	PC	02/12/04
7. STATEWIDE INS CO	IL	41416	PC	01/06/04
8. SUBSCRIBERS AT CASUALTY RECIPROCAL EXCHANGE	MO	21237	PC	08/18/04

CO = COMPANY CORP = CORPORATION INS = INSURANCE RRG = RISK RETENTION GROUP

CI = CASUALTY CP = CAPTIVE INSURER FB = FRATERNAL BENEFIT SOCIETY HC = HEALTH CARE SERVICE ORGANIZATION LD = LIFE AND DISABILITY

LI = LIFE LR = LIFE AND DISABILITY REINSURER MR = MECHANICAL REIMBURSEMENT REINSURERS PC = PROPERTY AND CASUALTY

PI = PROPERTY INSURER SC = SERVICE CORPORATION RG = RISK RETENTION GROUP UR = UNAFFILIATED CREDIT LIFE AND DISABILITY REINSURER Business Types:

Company Names:

^{*} DBA (Doing Business As)
† Transaction completed during Fiscal Year 2005, but effective prior to January 1, 2004.

Receivership Activity

2004 RECEIVERSHIP ACTIVITY

ARIZONA COMPANIES IN RECEIVERSHIP AS OF DECEMBER 31, 2004

COMPANY NAME	DATE OF RECEIVERSHIP	NAIC#
AMERICAN BONDING COMPANY	02/02/95	10138
2. AMS LIFE INSURANCE COMPANY	03/27/92	86142
3. DIAMOND BENEFITS LIFE INSURANCE COMPANY	12/19/88	74969
4. FARM AND HOME LIFE INSURANCE COMPANY	09/05/90	63134
5. GREAT GLOBAL ASSURANCE COMPANY	02/07/86	18937
6. NORTH AMERICAN PHYSICIANS INSURANCE RRG*	01/05/95	34053
7. OLD WEST ANNUITY & LIFE INSURANCE COMPANY	03/02/04	76791
8. PREMIER HEALTHCARE OF ARIZONA, INC.	11/16/99	95053
9. USA PROPERTY & CASUALTY INSURANCE COMPANY	05/05/97	36620
0 1 000 0:10 1 1 0		

Company Name: RRG= Risk Retention Group

ARIZONA COMPANIES IN RECEIVERSHIP TERMINATED DURING 2004

None

FOREIGN COMPANIES IN ANCILLARY RECEIVERSHIP AS OF DECEMBER 31, 2004

COMPANY NAME	DATE OF RECEIVERSHIP	NAIC#
1. RELIANCE INSURANCE COMPANY	3/14/02	24457
2. SUPERIOR NATIONAL INSURANCE COMPANY	12/01/00	37753
3. SUPERIOR PACIFIC CASUALTY COMPANY	12/01/00	30570

FOREIGN COMPANIES IN ANCILLARY RECEIVERSHIP WHICH WERE TERMINATED DURING 2004

None

Qualified Surplus Lines Insurers

QUALIFIED SURPLUS LINES INSURERS

AS OF DECEMBER 31, 2004

Listed below are those non-admitted insurers for which a sponsoring Surplus Lines Broker has filed documents required to qualify the insurer to transact surplus lines insurance in Arizona as of December 31, 2004. The Director of the Arizona Department of Insurance is not required to determine the actual financial condition or claims practices of non-admitted insurers. A Surplus Lines Broker shall not place business with an insurer that is not on this list. Surplus lines insurers may provide only coverages that are recognized surplus lines pursuant to A.R.S. § 20-409 or those that cannot be procured on the admitted market after diligent effort. Insurers are added to and removed from the list during the year. For a current listing, please visit the Department's Web Site at http://www.id.state.az.us/.

	NAME OF UNAUTHORIZED INSURER	ARIZONA PREMIUMS	
1.	ACCEPTANCE INDEMNITY INS CO	1,191,831	
2.	ACE INA UK LIMITED *	76	
3.	ADMIRAL INS CO	9,992,905	
4.	ADRIATIC INS CO	1,049,915	
5.	ALEA LONDON LIMITED	1,409,789	
6.	ALEA NORTH AMERICA SPECIALTY INS CO	0	
7.	ALLIANZ MARINE & AVIATION (FRANCE)	240,909	
8.	ALLIANZ MARINE & AVIATION VERSICHERUNGS AKTIENGESELLSCHAFT	168,267	
9.	ALLIANZ UNDERWRITERS INS CO	79,173	
10.	ALLIED WORLD ASSURANCE CO (U.S.) INC.	1,241,612	
11.	AMERICAN COUNTRY INS CO	0	
12.	AMERICAN EMPIRE SURPLUS LINES INS CO	2,012,537	
13.	AMERICAN EQUITY SPECIALTY INS CO	0	
14.	AMERICAN HEALTHCARE SPECIALTY INS CO	159,291	
15.	AMERICAN INTERNATIONAL SPECIALTY LINES INS	35,227,281	
16.	AMERICAN SAFETY INDEMNITY CO	16,405,321	
17.	AMERICAN WESTERN HOME INS CO	790,660	
18.	APPALACHIAN INS CO	196,613	
19.	APSPECIALTY INS CORP	3,300	
20.	ARCH EXCESS & SURPLUS INS CO	350,980	
21.	ARCH SPECIALTY INS CO	7,166,788	
22.	ASPEN INS UK LIMITED	958	
23.	ASPEN SPECIALTY INS CO	406,357	
24.	ASSOCIATED ELECTRIC & GAS INS SERVICES, LTD. (AEGIS)	2,784,463	
25.	ASSOCIATED INTERNATIONAL INS CO	0	
26.	ATLANTIC CASUALTY INS CO	2,954,007	
27.	AXA CORPORATE SOLUTIONS ASSURANCE	292,016	
28.	AXIS SPECIALTY INS CO	5,845,845	
29.	AXIS SURPLUS INS CO	529,904	
30.	BRITISH AVIATION INS CO LTD., THE	0	
31.	BURLINGTON INS CO, THE	4,261,111	
32.	CANAL INDEMNITY CO	567	
33.	CAPITOL SPECIALTY INS CORP.	816,153	
34.	CATLIN INS CO LIMITED	230,844	
35.	CGU INTERNATIONAL INS PLC	164,146	
36.	CHUBB CUSTOM INS CO	3,298,399	

Company Names: CO = COMPANY CORP = CORPORATION INS = INSURANCE

QUALIFIED SURPLUS LINES INSURERS as of December 31, 2004 - (continued)

	NAME OF UNAUTHORIZED INSURER	ARIZONA PREMIUMS	
37.	CLARENDON AMERICA INS CO	8,343,095	
38.	COLONY INS CO	5,443,662	
39.	COLONY NATIONAL INS CO	194,279	
40.	COLORADO WESTERN INS CO	47,067	
41.	COLUMBIA CASUALTY CO	14,746,549	
42.	COMMONWEALTH INS CO	2,219,571	
43.	CONVERIUM INS (UK) LIMITED	0	
44.	DISCOVER SPECIALTY INS CO	3,108,427	
45.	EMPIRE INDEMNITY INS CO	340,392	
46.	ENERGY INS MUTUAL LTD.	1,379,476	
47.	ESSEX INS CO	3,948,356	
48.	EVANSTON INS CO	12,915,399	
49.	EVEREST INDEMNITY INS CO	17,230,263	
50.	EXECUTIVE RISK SPECIALTY INS CO	1,289,857	
51.	EXPORTERS INS CO LTD.	0	
52.	FIREMAN'S FUND INS CO OF OHIO	171,481	
53.	FIRST MERCURY INS CO	1,973,725	
54.	FIRST SPECIALTY INS CORP	8,894,137	
55.	GE SPECIALTY INS (UK) LIMITED	64,233	
56.	GEMINI INS CO	4,038,497	
57.	GENERAL STAR INDEMNITY CO	5,613,661	
58.	GENERALI ASSURANCES IARD	0	
59.	GENERALI, ASSICURAZIONI GENERALI, S.P.A.	60,817	
60.	GENERALI-FRANCE ASSURANCES	265,210	
61.	GENESIS INDEMNITY INS CO	8,280	
62.	GLENCOE INS LTD.	12,009	
63.	GOTHAM INS CO	103,871	
64.	GREAT AMERICAN E & S INS CO	1,621,427	
65.	GREAT AMERICAN FIDELITY INS CO	44,765	
66.	GREAT AMERICAN PROTECTION INS CO	8,052	
67.	GREAT DIVIDE INS CO	5,624,881	
68.	GREAT LAKES REINSURANCE (UK) PLC	3,186,900	
69.	GUILFORD INS CO	51,247	
70.	GULF UNDERWRITERS INS CO	3,456,387	
71.	HEALTH CARE INDEMNITY, INC.	1,523,867	
72.	HEDDINGTON INS (U.K.) LTD.	0	
73.	HEMAR INS CORP OF AMERICA	0	
74.	HOMELAND INS CO OF NEW YORK	412,375	
75.	HOUSTON CASUALTY CO	2,255,970	
76.	HUDSON SPECIALTY INS CO	2,162,538	
77.	ILLINOIS EMCASCO INS CO	70,618	
78.	ILLINOIS UNION INS CO	6,710,446	
79.	INDEMNITY MARINE ASSURANCE CO LTD., THE	0	
-			

Company Names: CO = COMPANY CORP = CORPORATION INS = INSURANCE

QUALIFIED SURPLUS LINES INSURERS as of December 31, 2004 - (continued)

	NAME OF UNAUTHORIZED INSURER	ARIZONA PREMIUMS	
80.	INDIAN HARBOR INS CO	3,213,045	
81.	INTEGON SPECIALTY INS CO	998,164	
82.	INTERNATIONAL INS CO OF HANOVER LTD.	334,209	
83.	INTERSTATE FIRE AND CASUALTY CO	7,802,251	
84.	JAMES RIVER INS CO	2,514,303	
85.	LANDMARK AMERICAN INS CO	5,633,024	
86.	LANTANA INS LTD.	93,531	
87.	LEXINGTON INS CO	84,263,540	
88.	LIBERTY MUTUAL INS EUROPE LTD.	958,164	
89.	LIBERTY SURPLUS INS CORP.	2,194,829	
90.	LLOYD'S OF LONDON *	39,363,166	
91.	LONDON & EDINBURGH INS CO LTD.	0	
92.	MARINE INS CO LTD., THE	285,271	
93.	MARKEL INTERNATIONAL INS CO LTD.	946,964	
94.	MAXUM INDEMNITY CO	633,739	
95.	MONTICELLO INS CO	0	
96.	MOUNT VERNON FIRE INS CO	2,658,383	
97.	MT. HAWLEY INS CO	5,514,377	
98.	NATIONAL FIRE & MARINE INS CO	32,870,368	
99.	NIC INS CO OF NEW YORK	303,775	
100.	NOETIC SPECIALTY INS CO	222,798	
101.	NORTH AMERICAN CAPACITY INS CO	5,825,801	
102.	NORTHERN ASSURANCE CO LTD., THE	0	
103.	NORTHFIELD INS CO	511,143	
104.	NUTMEG INS CO	161,695	
105.	OCEAN MARINE INS CO LTD., THE	0	
106.	OLD REPUBLIC UNION INS CO	0	
107.	PACIFIC INS CO	76,907	
108.	PACIFIC INS CO LTD.	202,804	
109.	PENN-STAR INS CO	1,930,373	
110.	PRINCETON EXCESS AND SURPLUS LINES INS CO	2,969,777	
111.	PROFESSIONAL UNDERWRITERS LIABILITY INS CO	3,011,886	
112.	QBE INTERNATIONAL INS LTD.	424,257	
113.	QUANTA SPECIALTY LINES INS CO	1,163,915	
114.	RED MOUNTAIN CASUALTY INS CO, INC.	237,348	
115.	ROYAL SURPLUS LINES INS CO	(12,036)	
116.	SAFECO SURPLUS LINES INS CO	617	
117.	SAVERS PROPERTY AND CASUALTY INS CO	111,088	
118.	SCOTTSDALE INDEMNITY CO	17,174,229	
119.	SIRIUS INTERNATIONAL INS CORP.	96,513	
120.	SPECIALTY SURPLUS INS CO	(39,283)	
121.	SR INTERNATIONAL BUSINESS INS CO LTD.	1,114,493	
122.	ST. PAUL REINSURANCE CO LTD.	0	
95. 96. 97. 98. 99. 100. 101. 102. 103. 104. 105. 106. 117. 118. 111. 115. 116. 117. 118. 119. 120.	MONTICELLO INS CO MOUNT VERNON FIRE INS CO MT. HAWLEY INS CO NATIONAL FIRE & MARINE INS CO NIC INS CO OF NEW YORK NOETIC SPECIALTY INS CO NORTH AMERICAN CAPACITY INS CO NORTHERN ASSURANCE CO LTD., THE NORTHFIELD INS CO NUTMEG INS CO OCEAN MARINE INS CO LTD., THE OLD REPUBLIC UNION INS CO PACIFIC INS CO PACIFIC INS CO PRINCETON EXCESS AND SURPLUS LINES INS CO PROFESSIONAL UNDERWRITERS LIABILITY INS CO OBE INTERNATIONAL INS LTD. QUANTA SPECIALTY LINES INS CO RED MOUNTAIN CASUALTY INS CO, INC. ROYAL SURPLUS LINES INS CO SAFECO SURPLUS LINES INS CO SAVERS PROPERTY AND CASUALTY INS CO SIRIUS INTERNATIONAL INS COP. SPECIALTY SURPLUS INS CO SR INTERNATIONAL BUSINESS INS CO LTD.	0 2,658,383 5,514,377 32,870,368 303,775 222,798 5,825,801 0 511,143 161,695 0 0 76,907 202,804 1,930,373 2,969,777 3,011,886 424,257 1,163,915 237,348 (12,036) 617 111,088 17,174,229 96,513 (39,283) 1,114,493	

Company Names: CO = COMPANY CORP = CORPORATION INS = INSURANCE

QUALIFIED SURPLUS LINES INSURERS as of December 31, 2004 - (continued)

NAME OF UNAUTHORIZED INSURER	ARIZONA PREMIUMS	
123. ST. PAUL SURPLUS LINES INS CO	906,082	
124. STARR EXCESS LIABILITY INS CO, LTD.	3,090,801	
125. STEADFAST INS CO	21,585,314	
126. THROUGH TRANSPORT MUTUAL INS ASSOCIATION (EURASIA) LTD.	0	
127. THROUGH TRANSPORT MUTUAL INS ASSOCIATION LTD.	0	
128. TIG INS CO OF MICHIGAN	(191)	
129. TRADERS & PACIFIC INS CO	250,000	
130. TRAVELERS EXCESS AND SURPLUS LINES CO	13,258	
131. TUDOR INS CO	2,149,509	
132. ULICO INDEMNITY CO	0	
133. UNITED NATIONAL INS CO	2,337,239	
134. USF INS CO	4,834,283	
135. USF&G SPECIALTY INS CO	385,400	
136. WESTCHESTER SURPLUS LINES INS CO	4,692,318	
137. WESTERN WORLD INS CO	4,716,360	
138. WIND RIVER INS CO	0	
139. WURTTEMBERGISCHE VERSICHERUNGS AG	84,901	
140. XL SELECT INS CO	347,632	
141. YORKSHIRE INS CO LTD., THE	0	
142. ZURICH INTERNATIONAL (BERMUDA) LTD.	0	
143. ZURICH SPECIALTIES LONDON LIMITED	24,833	
Total Arizona Premiums for 143 Qualified Surplus Lines Insurers	489,996,972	

* FOOTNOTES:

Item 2. ACE INA UK Limited

Now known as ACE European Group Ltd

Item 90. Lloyd's of London Syndicates

Scheduler Syndicates as follows: Syndicate Numbers: 2, 33, 79, 102, 183, 187, 190, 205, 227, 250, 282, 314, 318, 340, 382, 397, 435, 457, 510, 529, 557, 566, 570, 582, 588, 609, 623, 727, 735, 780, 800, 807, 839, 861, 958, 990, 994, 1003, 1007, 1036, 1047, 1084, 1096, 1173, 1176, 1183, 1200, 1202, 1204, 1206, 1209, 1211, 1218, 1221, 1225, 1241, 1243, 1245, 1301, 1400, 1411, 1414, 1511, 1607, 1611, 1861, 2000, 2001, 2003, 2010, 2011, 2020, 2027, 2121, 2147, 2241, 2323, 2488, 2591, 2607, 2623, 2724, 2791, 2987, 3000, 3030, 3210, 4444, 5000.

No other syndicates of the Lloyd's of London Syndicates may transact surplus line insurance under the name of the "Lloyd's of London Syndicates" in Arizona.

Total Arizona Qualified Surplus Lines Insurers Premiums

Premiums as reported by the Surplus Lines Association of Arizona (\$000 Omitted)

